

OWL BARN Plot 1

OWL BARN Plot 1 4 bedroom house

Ground Floor

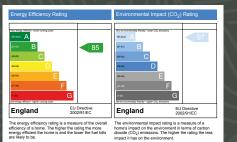
Kitchen/Breakfast	6.06m* x 5.25m	19'11"* x 17'
Utility	3.25m x 1.67m	10′8″ x 5′6″
Family Room	5.95m x 4.10m	19'6" x 13'5"
Lounge	5.95m x 4.40m*	19′6″ x 14′5″
Dining Hall	4.57m x 3.31m*	15′0″ x 10′10
Pantry	1.84m x 1.67m	6′0″ x 5′6″
Garages	5.72m x 5.37m	18'9" x 18'3"
WC	2.55m x 1.20m	8'4" x 3'11"
First Floor		
Mactor Rodroom	$1.34m* \times 3.00m$	1//2"* - 12' 0

Master Bedroom	4.34m [°] x 3.90m	14.3 ^ X 12.9
Master En Suite	3.02m x 2.67m	9′11″ x 8′9″
Master Dressing Room	3.29m x 1.93m	10'9" x 6'4"
Bedroom 2	4.79m** x 3.02m	15'8"** x 9'10"
En-suite 2	3.02m x 1.18m	9'10" x 3'10"
Bedroom 3	5.25m** x 3.88m*^	17'2"** x 12'9"*^
En suite 3	3.29m x 1.18m	10'9' x 3'10"
Bedroom 4	3.66m x 2.81m	12′0″ x 9′2″
Bathroom	3.29m x 1.61m*	10'9" x 5'3"*

KEY

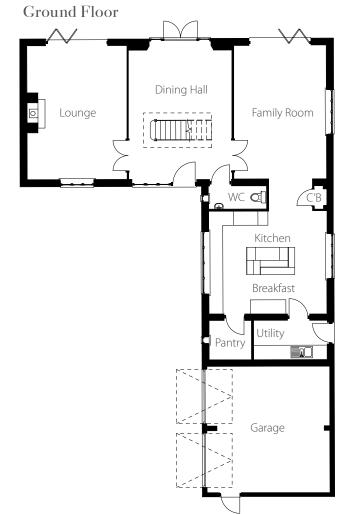
*Max **Including wardrobe ^Reduced ceiling height C'B - Cupboard AC - Airing Cupboard W'R - Wardrobe

EPC

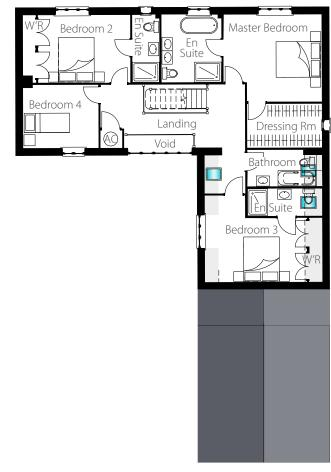


Please note: Hereward Homes policy is one of continuous development and improvement and we reserve the right to change the specification of properties without notice. The information within this brochure is carefully prepared but its contents do not form part or constitute representation of any warranty or contract. Dimensions are scaled from architect's drawings and although they are as accurate as practicable they may vary depending upon internal finishes. Each house type is shown at a different scale.

Total floor area: 235sq m - 2,529sq ft (excluding garage)



First Floor







CHAFFINCH HOUSE Plot 2 4 bedroom house

Ground Floor

Kitchen Utility Family/Dining Room Lounge WC Study

5.35m* x 4.70m* 17'6"* x 15'5"* 1.95m x 1.95m 6'4" x 6'4" 5.12m x 4.30m* 16'10"* x 14'1"* 6.44m x 3.75m* 21'1" x 12'3"* 1.95m x 1.05m 6'4" x 3'5" 3.15m x 2.6<u>2m</u> 10'4" x 8'7"

First Floor

Master Bedroom Master En Suite Bedroom 2 En-suite 2 Bedroom 3 Bedroom 4 Bathroom

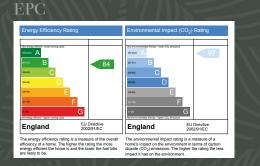
6.99m* x 4.30m* 22'11"* x 14'1"* 2.42m x 1.94m 7′11″ x 6′4″ 3.92m** x 3.81m 12'10"** x 12'6" 2.48m x 1.23m 8′1″ x 4′0″ 3.75m x 3.38m** 12'3" x 11'1"** 3.75m x 3.66m* 12'3" x 11'11"* 3.21m* x 2.01m* 10′6″* x 6′7″*

C'B - Cupboard

W'R - Wardrobe

AC - Airing Cupboard

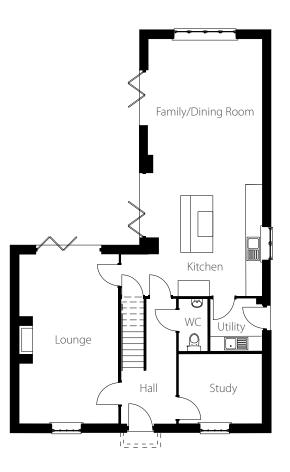
KEY *Max **Including wardrobe

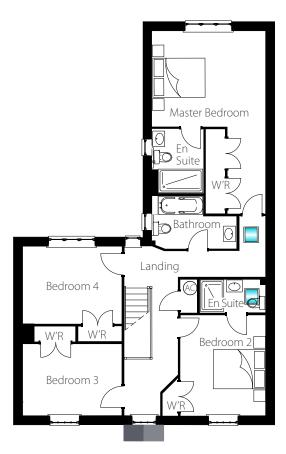


Please note: Hereward Homes policy is one of continuous development and improvement and we reserve the right to change the specification of properties without notice. The information within this brochure is carefully prepared but its contents do not form part or constitute representation of any warranty or contract. Dimensions are scaled from architect's drawings and although they are as accurate as practicable they may vary depending upon internal finishes. Each house type is shown at a different scale.

Total floor area: 192sg m - 2,066sg ft

Ground Floor





First Floor





THE GOLD CREST Plot 3 • THE SKYLARK Plot 4

THE GOLD CREST Plot 3 THE SKYLARK Plot 4 3 bedroom houses

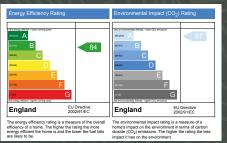
Ground Floor

Kitchen/Dining	5.97m x 4.70m*	19′7″ x 15′5″*
Utility	2.35m x 1.67m	7'8" x 5'6"
Sitting Room	4.86m x 3.74m	15'11" x 12'3"
WC	2.01m x 0.87m	6'7" x 2'10"
First Floor		
Bedroom 2	5.97m** x 3.11m	19′7″** x 10′2″
Jack & Jill En suite	2.97m x 1.79m	9'8" x 5'10"
Bedroom 3	3.75m x 3.32m	12'3" x 10'10"
Second Floor		
Master Bedroom	4.54m*^ x 4.22m	14'10"*^ x 13'10"
En Suite	2.35m x 1.89m^	7′8″ x 6′2″^

KEY

*Max **Including wardrobe ^Reduced ceiling height C'B - Cupboard AC - Airing Cupboard W'R - Wardrobe

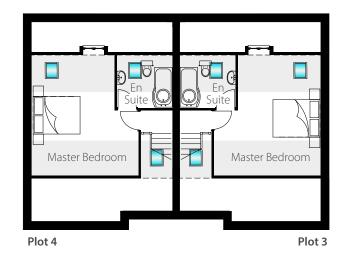




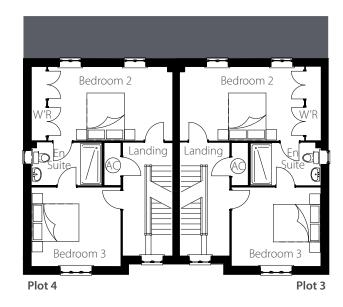
Please note: Hereward Homes policy is one of continuous development and improvement and we reserve the right to change the specification of properties without notice. The information within this brochure is carefully prepared but its contents do not form part or constitute representation of any warranty or contract. Dimensions are scaled from architect's drawings and although they are as accurate as practicable they may vary depending upon internal finishes. Each house type is shown at a different scale. Total floor area: 166sq m - 1,787sq ft

Ground Floor Dining Dining Kitchen Kitchen Utility Utility Ö Ö C'B WC F@ <u>.</u>@-Sitting Room Sitting Room Hal Plot 4 Plot 3

Attic Floor



First Floor



Reduced ceiling height





NIGHTINGALE HOUSE Plot 5

NIGHTINGALE HOUSE Plot 5 3 bedroom house

Ground Floor

Kitchen	
Utility	
Dining Room	
Lounge	
WC	

 5.35m* x 4.51m*
 17'6"* x 14'9"*

 2.01m x 1.96m
 6'7" x 6'5"

 4.30m x 2.93
 14'1" x 9'7"

 6.44m x 3.75m*
 21'1" x 12'3"*

 2.01m x 0.95m
 6'7" x 3'1"

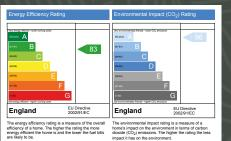
First Floor

Master Bedroom Master En Suite Bedroom 2 En-suite 2 Bedroom 3 Bathroom 4.31m x 3.75m* 2.62m x 2.01m 4.34m* x 3.28m* 2.25m x 2.01m 4.30m* x 4.13m** 3.22m* x 1.92m*

14'1" x 12'3"* 8'7" x 6'7" 14'3"* x 10'9"* 7'4" x 6'7" 14'1"* x 13'6"** 6'0"* x 3'0"*

KEY *Max **Including wardrobe C'B - Cupboard AC - Airing Cupboard W'R - Wardrobe

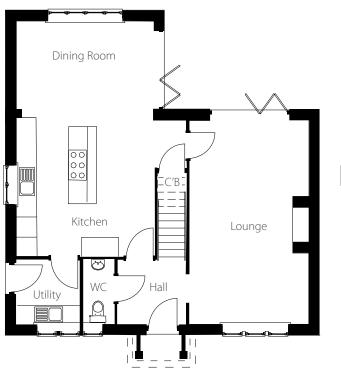
EPC



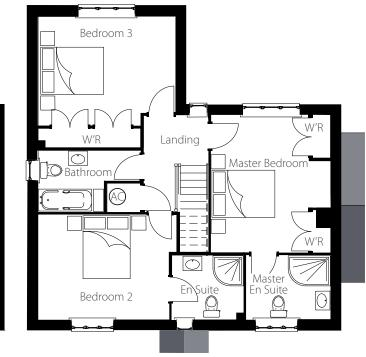
Please note: Hereward Homes policy is one of continuous development and improvement and we reserve the right to change the specification of properties without notice. The information within this brochure is carefully prepared but its contents do not form part or constitute representation of any warranty or contract. Dimensions are scaled from architect's drawings and although they are as accurate as practicable they may vary depending upon internal finishes. Each house type is shown at a different scale.

Total floor area: 148sq m - 1,593sq ft

Ground Floor



First Floor







DOVE COTTAGE Plot 6 • WREN COTTAGE Plot 7

DOVE COTTAGE Plot 6 WREN COTTAGE Plot 7 2 bedroom houses

Ground Floor

Living Room Kitchen WC

4.41mm* x 2.18m* 28'0"* x 14'2"* 3.36mm* x 2.18m* 14'0"* x 7'2"* 1.87m x 0.83m 6'2" x 2'9"

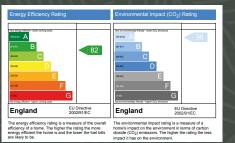
First Floor

Master Bedroom Bedroom 2 Bathroom

3.45m x 3.40m 11'4" x 11'2" 4.45m x 2.97m 2.36m x 1.65m 7′9″ x 5′5″

KEY *Max **Including wardrobe C'B - Cupboard AC - Airing Cupboard W'R - Wardrobe

EPC



Please note: Hereward Homes policy is one of continuous development and improvement and we reserve the right to change the specification of properties without notice. The information within this brochure is carefully prepared but its contents do not form part or constitute representation of any warranty or contract. Dimensions are scaled from architect's drawings and although they are as accurate as practicable they may vary depending upon internal finishes. Each house type is shown at a different scale.

Total floor area: 72sq m - 775sq ft Living Room Living Room C'В C'В Kē Hall Hall Ö Kitchen Kitchen Ö WC WC

Plot 7

Ground Floor

First Floor

Plot 6







2 bedroom bungalows

STARLINGS Plot 8 BULLFINCH Plot 9 2 bedroom bungalows

Ground Floor

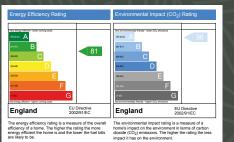
Sitting Room/Kitchen	9.29m x 3.79*	30′
Bathroom	1.95m x 1.70m	6'5
Master Bedroom	3.81m x 3.09m	12'
Bedroom 2	3.81m x 3.09m	12'

30'6" x 12'5"* 6'5" x 5'7" 12'6" x 10'2" 12'6" x 10'2"

KEY *Max **Including wardrobe

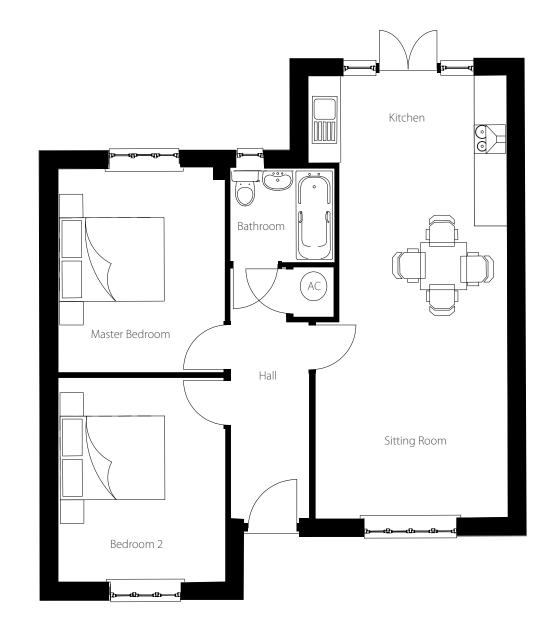
C'B - Cupboard AC - Airing Cupboard W'R - Wardrobe

EPC



Please note: Hereward Homes policy is one of continuous development and improvement and we reserve the right to change the specification of properties without notice. The information within this brochure is carefully prepared but its contents do not form part or constitute representation of any warranty or contract. Dimensions are scaled from architect's drawings and although they are as accurate as practicable they may vary depending upon internal finishes. Each house type is shown at a different scale.

Total floor area: 66 sq m - 710sq ft







BULLFINCH Plot 10

3 bedroom bungalow

BULLFINCH Plot 10 3 bedroom bungalow

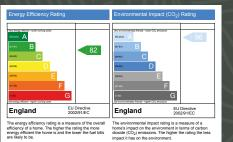
Ground Floor

Kitchen	5.65m** x 4.75m*	18′6″** x 15′7″*
Utility	3.49m* x 1.69m*	11′5″ x 5′6″*
Sitting Room	5.65m x 4.55m	18′6″ x 14′11″
Bathroom	3.59m** x 2.75m*	11′9″** x 9′0″*
Master Bedroom	4.56m* x 3.75m*	14'11"* x 12'3"*
Master En Suite	2.75m x 1.55m	9′0″ x 5′1″
Bedroom 2	4.56m* x 3.45m*	14'11"* x 11'3"*
Bedroom 3	3.42m x 3.15m	11'2" x 10'4"

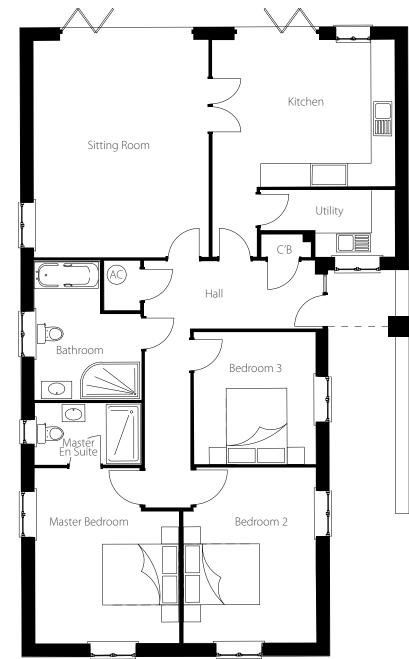
KEY *Max **Including wardrobe

C'B - Cupboard AC - Airing Cupboard W'R - Wardrobe

EPC



Please note: Hereward Homes policy is one of continuous development and improvement and we reserve the right to change the specification of properties without notice. The information within this brochure is carefully prepared but its contents do not form part or constitute representation of any warranty or contract. Dimensions are scaled from architect's drawings and although they are as accurate as practicable they may vary depending upon internal finishes. Each house type is shown at a different scale. Total floor area: 129sq m - 1,388sq ft







KITE HOUSE Plot 11

KITE HOUSE Plot 11 3 bedroom house

Ground Floor

Kitchen	5.35m* x 4.61m*
Utility	2.01m x 1.99m
Dining Room	4.30m x 2.83m
Lounge	6.49m x 3.75m*
WC	2.01m x 0.95m

 5.35m* x 4.61m*
 17'6"* x 15'1"*

 2.01m x 1.99m
 6'7" x 6'6"

 4.30m x 2.83m
 14'1" x 9'3"

 6.49m x 3.75m*
 21'3" x 12'3"*

 2.01m x 0.95m
 6'7" x 3'1"

First Floor

Master Bedroom Master En Suite Bedroom 2 Bedroom 3 Bathroom

 4.31m x 3.75m*
 14'1" x 12'3"*

 4.07m x 2.01m
 13'4" x 6'7"

 5.04m* x 3.28m
 16'6"* x 10'9"

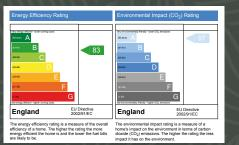
 4.30m x 4.13m**
 14'1" x 13'6"**

 3.24m* x 2.05m*
 10'7"* x 6'9"*

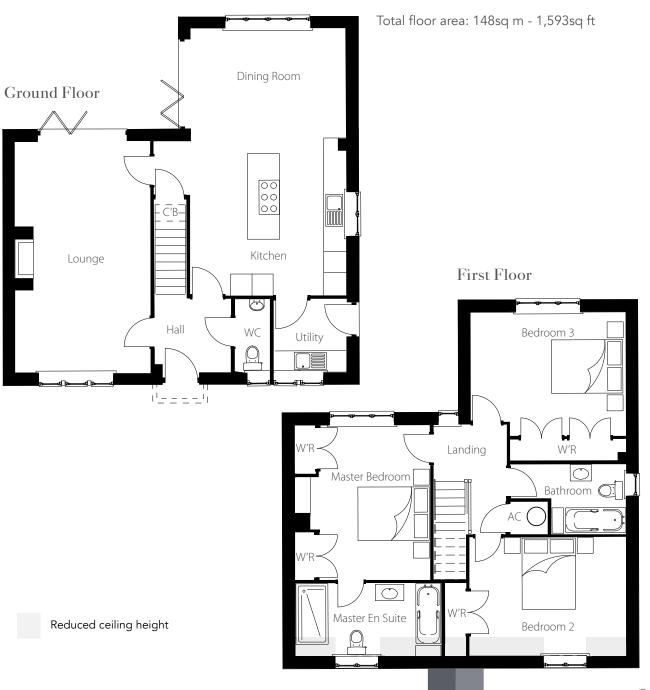
KEY *Max

**Including wardrobe ^Reduced ceiling height C'B - Cupboard AC - Airing Cupboard W'R - Wardrobe

EPC



Please note: Hereward Homes policy is one of continuous development and improvement and we reserve the right to change the specification of properties without notice. The information within this birochure is carefully prepared but its contents do not form part or constitute representation of any warranty or contract. Dimensions are scaled from architect's drawings and although they are as accurate as practicable they may vary depending upon internal finishes. Each house type is shown at a different scale.







HARRIER HOUSE Plot 12

HARRIER HOUSE Plot 12 4 bedroom house

Ground Floor

Kitchen
Utility
Family/Dining Room
Sitting Room
Study
WC

 5.50m x 2.50m
 18'0" x 11'5"

 2.35m x 1.90m
 7'8" x 6'2"

 4.30m x 3.80m
 14'1" x 12'5"

 6.45m x 4.24m
 21'1" x 13'11"

 3.89m x 2.80m
 12'9" x 9'2"

 1.50m x 1.46m
 4'11" x 4'9"

21'1"* x 13'11"*

8'10"* x 5'3"* 18'2" x 10'11"*

16'7"* x 13'1"*

9'8" x 5'2"

9'8" x 4'3"

First Floor

Master Bedroom	6.45m* x 4.24r
Master En Suite	2.71m* x 1.60r
Bedroom 2	5.54m x 3.35m
En Suite 2	2.95m x 1.60m
Bedroom 3	5.06m* x 4.0m
En Suite 3	2.95m x 1.31m
Second Floor	

6.71m x 3.82m^ 22'0" x 12'6"^ 2.86m* x 2.81m* 9'4"* x 9'2"

C'B - Cupboard

W'R - Wardrobe

AC - Airing Cupboard

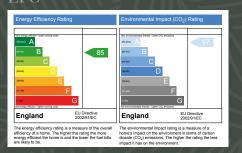
KEY

Bedroom 4

Bathroom

*Max **Including wardrobe ^Reduced ceiling height

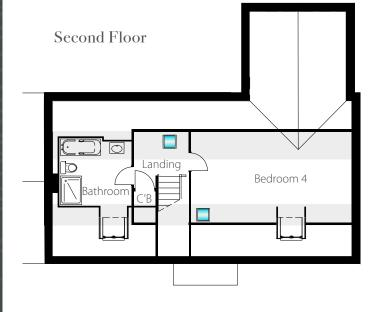
EPC



Please note: Hereward Homes policy is one of continuous development and improvement and we reserve the right to change the specification of properties without notice. The information within this birochure is carefully prepared but its contents do not form part or constitute representation of any warranty or contract. Dimensions are scaled from architect's drawings and although they are as accurate as practicable they may vary depending upon internal finishes. Each house type is shown at a different scale. Total floor area: 237sq m - 2,551sq ft







Reduced ceiling height





KESTREL HOUSE Plot 13

KESTREL HOUSE Plot 13 3 bedroom house

Ground Floor

Kitchen	
Utility	
Dining Room	
Lounge	
WC	

5.35m* x 4.63m* 17'6"* x 15'2"* 1.99m x 1.95m 6'6" x 6'4" 4.30m x 2.76m 14'1" x 9'1" 20'9" x 12'3"* 6.32m x 3.75m* 1.95m x 0.95m 6'4" x 3'1"

First Floor Master Bedroom

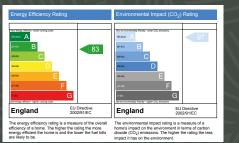
Master En Suite
Dressing Room
Bedroom 2
En Suite 2
Bedroom 3
Bathroom
Study/Bedroom 4

5.61m* x 4.05m* 18'5"* x 13'3"* 3.54m x 2.15m*^ 11'7" x 7'0"*^ 2.15m* x 1.93m^ 7′0″* x 6′4″^ 4.20m x 3.75m* 13'9" x 12'3"* 3.75m x 2.00m^ 12'3" x 6'6"^ 5.35m x 3.28m**^ 17'6" x 10'9"**^ 10′6″ x 6′1″ 14'1" x 9'11"

KEY

*Max **Including wardrobe ^Reduced ceiling height C'B - Cupboard AC - Airing Cupboard W'R - Wardrobe

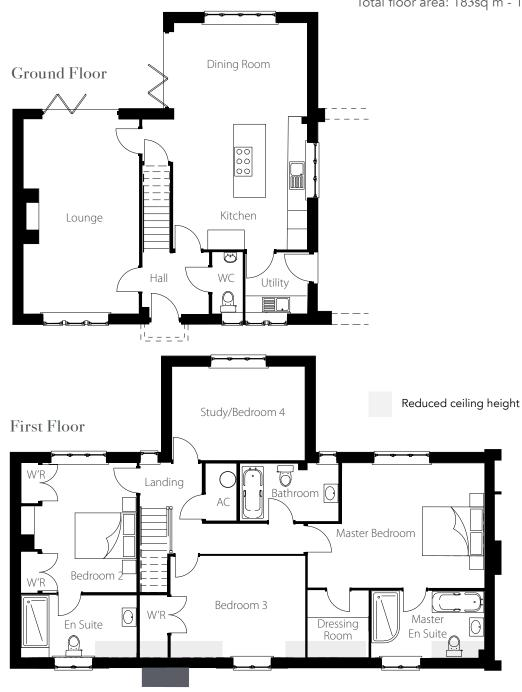
EPC



Please note: Hereward Homes policy is one of continuous development and improvement and we reserve the right to change the specification of properties without notice. The information within this brochure is carefully prepared but its contents do not form part or constitute representation of any warranty or contract. Dimensions are scaled from architect's drawings and although they are as accurate as practicable they may vary depending upon internal finishes. Each house type is shown at a different scale.

3.22m x 1.86m

4.30m x 3.03m







FALCON HOUSE Plot 14

4 bedroom house with studio

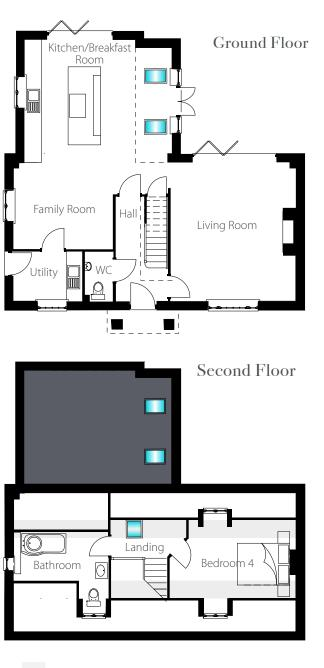
FALCON HOUSE Plot 14 4 bedroom house & studio

Ground Floor

Olound Liool			
Kitchen/Breakfast	5.58m* x 4	.70m	18'3"* x 15'5"
Utility	2.55m x 1.	82m	8′4″ × 6′0″
Family Room	5.85m* x 3	.25m*	19'2"* x 10'8"*
Living Room	5.25m x 4.	75m	17'2" x 15'7"
WC	1.85m x 1.	04m	6'0" x 3'5"
First Floor			
Master Bedroom	5.25m* x 3	28m*	17'2"* x 10'9"*
Master En Suite	2.77m* x 2		9′1″* x 6′11″*
Master Dressing Room	2.36m* x 1		7′8″* x 4′5″
Bedroom 2	4.55m* x 4		14'11"* x 13'8"*
Bedroom 3	3.59m* x 3		11'9"* x 10'0"*
Jack & Jill En Suite	2.76m x 2.		8'11" x 6'9"
Second Floor			
Bedroom 4	4.30m* x 3		14′2″* x 9′7″*^
Bathroom	3.29m* x 2	2.76m*^	10'9"* x 9'11"*^
Garage/Studio			
Garage	6.65m x 5.	50m*	21'10"x 18'11"*
Studio	6.60m [•] x 2	2.43m	21'7" * x 8'0"
KEY *Max		C'B - Cup	board
**Including wardrobe			g Cupboard
^Reduced ceiling heig	ght	W'R - War	
EPC		Including	g WC/Shower Room
Energy Efficiency Rating	Environmental Impac	t (CO ₂) Rating	
(20 pm) A (8140) B 84	еерин) А (#141) В	97	
	(6940) C		
(864) E	(2044) E	_	
(1-34) F (1-34) G	(211-08) (1-20)	F G	
England EU Directive 2002/91/EC	England	EU Directive 2002/91/EC	
efficiency of a home. The higher the rating the more the energy efficient the home is and the lower the fuel bills	The environmental impact ra nome's impact on the environ floxide (CO ₂) emissions. The	nment in terms of carbon e higher the rating the less	
are inkely to be.	mpact it has on the environn	nent.	

Please note: Hereward Homes policy is one of continuous development and improvement and we reserve the right to change the specification of properties without notice. The information within this brochure is carefully prepared but its contents do not form part or constitute representation of any warranty or contract. Dimensions are scaled from architect's drawings and although they are as accurate as practicable they may vary depending upon internal finishes. Each house type is shown at a different scale.

Total floor area: 222sq m - 2,390sq ft including studio



Reduced ceiling height



HEREWARD HOMES



OSPREY HOUSE Plot 15

4 bedroom house with studio

OSPREY HOUSE Plot 15

4 bedroom house & studio

Ground Floor

Kitchen	5.3m* x 5.15m*	17'4"* x 16'10"*
Breakfast Room	4.77m* x 3.90m	15'7"* x 12'9"
Utility	3.90m x 1.85m	12'9" x 6'0"
Family Room	5.55m* x 3.40m*	18′2″*x 11′1″*
Living Room	6.50m x 4.10m	21'3" x 13'5"
WC	1.49m x 1.45m	4'11" x 4'9"
Einst Elear		

First Floor

Master Bedroom	5.30m**^ x 5.15m*^	17'4"**^ x 16'10"*^
En Suite	3.06m* x 1.39m*^	10′0″* x 4′6″*^
Bedroom 2	5.2m* x 3.19m*^	17′0″* x 10′5″*^
En Suite 2	3.42m x 1.58m^	11′2″ x 5′2″^
Bedroom 3	4.62m x 3.88m*^	15″11* x 10'9″*^
Bedroom 4	4.15m** x 3.16m*^	13'7"*8 x 9'5"*^
Bathroom	2.06m x 1.90m^	6'9" x 6'2"^
C 10 1.		

Garage/Studio

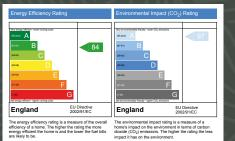
Garage	6.65m x 5.50m*	21′10″x 18
Studio	6.60m [◆] x 2.43m	21'7" [◆] x 8'

KEY

*Max **Including wardrobe ^Reduced ceiling height C'B - Cupboard AC - Airing Cupboard W'R - Wardrobe • Including WC/Showe<u>r Room</u>

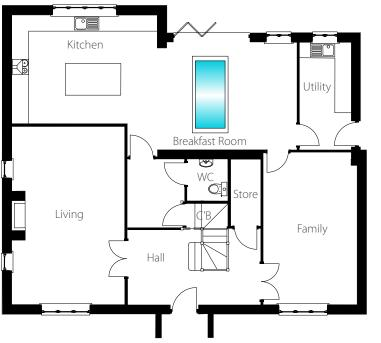
8′11″*

EPC

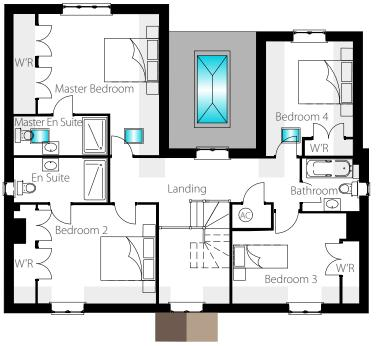


Please note: Hereward Homes policy is one of continuous development and improvement and we reserve the right to change the specification of properties without notice. The information within this brochure is carefully prepared but its contents do not form part or constitute representation of any warranty or contract. Dimensions are scaled from architect's drawings and although they are as accurate as practicable they may vary depending upon internal finishes. Each house type is shown at a different scale.

Ground Floor

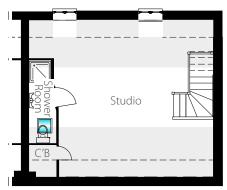


First Floor

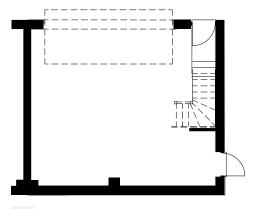


Total floor area: 268sq m - 2,885sq ft

Garage/Studio First floor



Garage/Studio Ground floor



Reduced ceiling height

