

The Grove Lodge West Hay Road, Wrington, Bristol, BS40 5NS



THE GROVE LODGE, WEST HAY ROAD, WRINGTON, BRISTOL, BS40 5NS

A well-maintained and exceptionally attractive Victorian five-bedroom detached country residence, featuring stunning gardens and nestled in a commanding position with glorious, sweeping views over farmland towards the Mendip Hills.

APPROX. 2,700 SQ FT OF FLEXIBLE ACCOMMODATION • 5 BEDROOMS, 4 BATHROOMS (2 EN-SUITE) • GORGEOUS PERIOD FEATURES • 3 RECEPTION ROOMS • SET IN GROUNDS OF OVER 0.4 ACRES WITH SPECTACULARLY LANDSCAPED MATURE GARDENS • MAGNIFICENT FAR REACHING VIEWS OVER FARMLAND TO THE MENDIP HILLS • CATCHMENT FOR WELL REGARDED SCHOOLS • YATTON STATION WITHIN 3.7 MILES FOR MAINLINE RAILWAY SERVICES – PADDINGTON FROM 114 MINS • ACCESS TO M5 WITHIN 7.0 MILES AT JCT 21 ST GEORGE'S • CENTRAL BRISTOL 12.4 MILES • BRISTOL AIRPORT 4.7 MILES (ALL DISTANCES/TIMES APPROX.)

The Grove Lodge is believed to date back to 1823's and displays many characteristics of the era, with a beautifully symmetrical facade, orangery style tracery windows, Broseley tiled pitched gables and an arched entrance with original nail studded front door. Nestled in a tucked away, but not remote location, close to the popular village of Wrington it is rural and peaceful without being isolated.

Offering five bedrooms and ample reception accommodation, its elevated position set amongst spectacular gardens allows it to truly take advantage of the magnificent panoramic views over the surrounding countryside towards the Mendip Hills. It also offers easy access to Bristol to the north and Wells to the south with excellent transport links for access to Bristol and beyond.

The Grove Lodge has an impressive arched masonry entrance with solid oak front door. Framed to either side with gables with gorgeous ornamental woodwork, and unusual round windows with tracery detailing, it opens straight into a porch with space for coats and shoes and then on into the reception hall.





To the right is the spacious dual aspect sitting room with an open Minster style fireplace. A large bay window with French doors immediately reveals the glorious farreaching views that characterise this home and leads out on to a spacious and beautiful dining terrace.

Moving round to the left, the hallway opens out to a dining area with attractive parquet flooring. It has plenty of room for a large table and an oak staircase that rises to the first floor. Steps up lead to a cosy room which is currently arranged as an office. It has an abundance of storage with fitted shelving together with a large, walk-in storage cupboard.

Returning to the hallway there is a tiled cloakroom/boot room and then to the rear is the spacious kitchen/breakfast room. Again, it has spectacular expansive views, a warming four oven Aga at its heart, an oak fitted kitchen and space for a fridge/freezer and dishwasher. The breakfast area room for a large table, dresser and French doors to the garden - perfect for alfresco dining.

A practical utility room with a double oven, space for a washing machine and freezer and full-sized larder complete the downstairs accommodation.

Rising to the first floor there is a generous landing providing access to five bedrooms and four bathrooms. To the right is the family bathroom which is fully tiled and has a contemporary freestanding bath with separate shower.

The principal bedroom is a large double, with an ensuite bathroom, fitted wardrobes and dressing table. Flooded with light thanks to high ceilings, it has a French door which opens to a gorgeous wisteria clad balcony, the perfect spot to enjoy a morning coffee and soak up the views and tranquil surroundings.

Two further bedrooms on this side of the house, one with ensuite shower room, offer the same views of the gardens and surrounding countryside together with beautiful orangery style window detailing.

A separate shower room completes the first floor.







Outside – The Grove Lodge is approached via private road and is set back behind attractive walling and wrought iron gates. The driveway offers ample driveway parking for several cars and there is a garage and a carport tucked away to the rear of the property. The gardens which are a real feature of this property, have been beautifully landscaped to create a multitude of terraces from which to enjoy the magnificent views. Clematis, wisteria, roses and rhododendrons complement archways to create the most delightful ambience and an amazing cascading water feature culminates with a pond encouraging wildlife. There is also a vegetable patch, greenhouse and a large level lawn with pretty summer house – perfect for a game of football or family games. Completing the outside is a small Spinney.

Location – The Grove Lodge is located on the outskirts of Wrington, a village with a very interesting history. Highly regarded in the local area it has an active community with clubs and societies together with a lovely old church. It also provides a good range of shops and amenities including pubs, post office, café, dentist and pharmacy along with an "Outstanding" primary school, with senior schooling nearby at the well-regarded Churchill Academy and Sixth Form, Bristol, Sidcot and Wells. Situated on the north side of the Mendips, there is beautiful surrounding countryside for activities including walking, riding and golf.








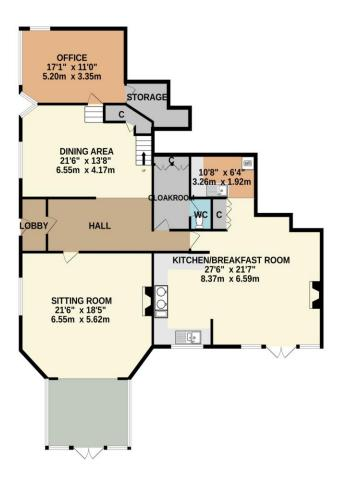




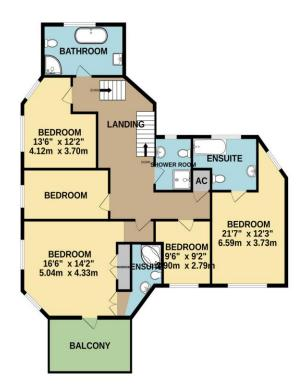








GROUND FLOOR



1ST FLOOR

TOTAL FLOOR AREA : 2700sq.ft. (250.8 sq.m.) approx.

Whilst every attempt has been made to ensure the accuracy of the floorplan contained here, measurements of doors, windows, rooms and any other items are approximate and no responsibility is taken for any error, omission or mis-statement. This plan is for illustrative purposes only and should be used as such by any prospective purchaser. The services, systems and appliances shown have not been tested and no guarantee as to their operability or efficiency can be given. Made with Metropix ©2024



Important Notice:

Whilst we endeavour to make our sales particulars accurate and reliable, we wish to inform prospective purchasers that we have not carried out any form of structural survey, nor tested the services or appliances. These particulars are for guidance only and do not form any part of an offer or contract and should not be relied upon as a statement or representation of fact. Any reference to alterations to, or use of, any part of the property is not a statement that any regulations or other consent has been obtained. These matters must be verified by the intending purchaser. Floor plans, room sizes, area and distances are intended to be approximate only, prospective purchasers are strongly advised to check measurements. If there are any important matters likely to affect your decision to buy, please contact us before viewing the property

DIRECTIONS – take the A370 towards Bristol, after 0.7 miles turn right on to Wrington Road, after 2 miles West Hay Lane will be on you left. The Grove Lodge is the first property on the right.

SERVICES - Mains electricity and water. Oil heating and private drainage

EPC RATING - F

LOCAL AUTHORITY – North Somerset District Council – Tel 01934 888144

COUNCIL TAX BAND - G £3,626.73 (2024/25) * Bandings for properties altered/extended since 1st April 1993 could be subject to review.

AGENTS NOTE – The seller is a relative of a member of staff within the estate agency.



1 The Cross, Broad Street, Congresbury, North Somerset Tel: 01934 876226 Email: post@robin-king.com Web Address: www.robin-king.com Also at Mayfair Office, Cashel House, 15 Thayer Street, LONDON W1U 3JT and National Homes Network, 67/69 George Street, LONDON, W1U 8LT