

Price £500,000

Freehold

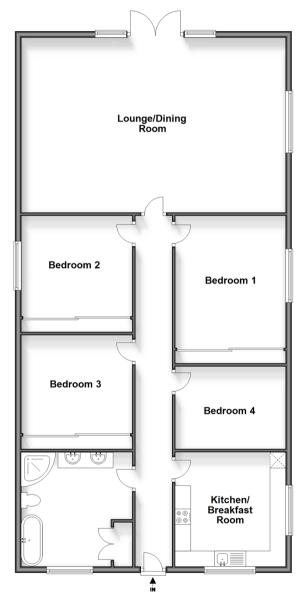
4x 🕮 1x 🚅 1x 🕮

Lower Park Road, Wickford, Essex, SS12



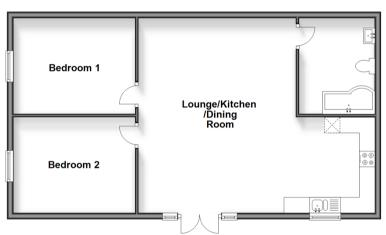
Ground Floor

Approx. 143.8 sq. metres (1547.9 sq. feet)





Approx. 72.4 sq. metres (779.2 sq. feet)



Accommodation

GROUND FLOOR

Entrance Hallway

Lounge/Dining Room: $28'2 \times 18'5$ (8.59m \times

5.62m)

Kitchen: 11'11 x 11'8 (3.63m x 3.56m)

Bedroom 1: 13'2 x 11'9 (4.02m x 3.58m)

Bedroom 2: 11'8 x 10'0 (3.56m x 3.05m)

Bedroom 3: 11'8 x 10'0 (3.56m x 3.05m)

Bedroom 4: 11'9 x 8'8 (3.58m x 2.64m)

Bathroom

OUTSIDE

Rear Garden

Off Street Parking

Triple Garage/Workshop: 42'10 x 23'10

(13.06m x 7.27m)

ANNEXE

Lounge: 20'3 x 16'8 (6.18m x 5.08m) Kitchen: 9'11 x 9'11 (3.02m x 3.02m) Bedroom 1: 12'9 x 9'11 (3.89m x 3.02m)

Bedroom 2: 12'9 x 9'11 (3.89m x 3.02m)

Bathroom















Main features

- Four bedroom detached bungalow
- Triple garage/workshop
- Two bedroom annexe to rear
- Large plot with potential
- Gated property with off street parking for several vehicles



Nearest Schools

Primary Schools: Oakfield Primary 0.5 miles, Grange Primary 0.7 miles, Abacus Primary 0.7 miles

Secondary Schools: Castledon School 0.5 miles, The Bromfords School 0.6 miles, Beauchamps High School 1.4



Transport Information

Train Stations: Wickford 1.6 miles, Battlesbridge 4.0 miles, Benfleet 4.1 miles




Address

Lower Park Road, Wickford, Essex, SS12



Directions

For directions to this property please contact us.





Call Wickford Branch 01268 561287 ■ douglasallen.co.uk







■ Through a Homewise Home For Life Plan people aged 60+ can secure this property for up to 59% less, by purchasing a Lifetime Lease.



