



31 SINCLAIR PARK EAST KILBRIDE GLASGOW G75 0HP



# **Energy Performance Certificate (EPC)**

**Dwellings** 

# **Scotland**

#### 31 SINCLAIR PARK, EAST KILBRIDE, GLASGOW, G75 0HP

Dwelling type: Top-floor flat
Date of assessment: 16 September 2024
Date of certificate: 16 September 2024

**Total floor area:** 66 m<sup>2</sup>

Primary Energy Indicator: 579 kWh/m²/year

**Reference number:** 9865-1009-4201-6214-0204 **Type of assessment:** RdSAP, existing dwelling

Approved Organisation: Elmhurst

Main heating and fuel: No system present: electric

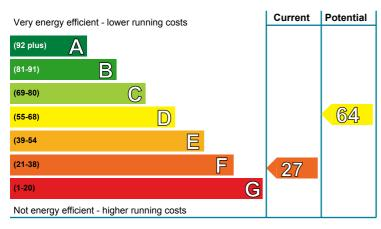
heaters assumed

#### You can use this document to:

- Compare current ratings of properties to see which are more energy efficient and environmentally friendly
- Find out how to save energy and money and also reduce CO<sub>2</sub> emissions by improving your home

| Estimated energy costs for your home for 3 years* | £10,734 | See your recommendations       |
|---|---------|--------------------------------|
| Over 3 years you could save*                      | £4,908  | report for more<br>information |

<sup>\*</sup> based upon the cost of energy for heating, hot water, lighting and ventilation, calculated using standard assumptions

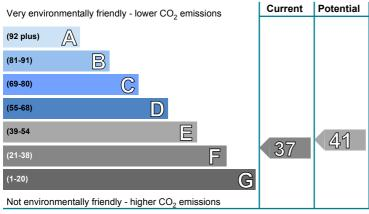


#### **Energy Efficiency Rating**

This graph shows the current efficiency of your home, taking into account both energy efficiency and fuel costs. The higher this rating, the lower your fuel bills are likely to be.

Your current rating is **band F (27)**. The average rating for EPCs in Scotland is **band D (61)**.

The potential rating shows the effect of undertaking all of the improvement measures listed within your recommendations report.



### **Environmental Impact (CO<sub>2</sub>) Rating**

This graph shows the effect of your home on the environment in terms of carbon dioxide  $(CO_2)$  emissions. The higher the rating, the less impact it has on the environment.

Your current rating is **band F (37)**. The average rating for EPCs in Scotland is **band D (59)**.

The potential rating shows the effect of undertaking all of the improvement measures listed within your recommendations report.

### Top actions you can take to save money and make your home more efficient

| Recommended measures                     | Indicative cost | Typical savings over 3 years |
|--|-----------------|------------------------------|
| 1 Increase hot water cylinder insulation | £15 - £30       | £375.00                      |
| 2 Low energy lighting                    | £35             | £99.00                       |
| 3 High heat retention storage heaters    | £1,200 - £1,800 | £4437.00                     |

A full list of recommended improvement measures for your home, together with more information on potential cost and savings and advice to help you carry out improvements can be found in your recommendations report.

To find out more about the recommended measures and other actions you could take today to stop wasting energy and money, visit greenerscotland.org or contact Home Energy Scotland on 0808 808 2282.

THIS PAGE IS THE ENERGY PERFORMANCE CERTIFICATE WHICH MUST BE AFFIXED TO THE DWELLING AND NOT BE REMOVED UNLESS IT IS REPLACED WITH AN UPDATED CERTIFICATE

#### Summary of the energy performance related features of this home

This table sets out the results of the survey which lists the current energy-related features of this home. Each element is assessed by the national calculation methodology; 1 star = very poor (least efficient), 2 stars = poor, 3 stars = average, 4 stars = good and 5 stars = very good (most efficient). The assessment does not take into consideration the condition of an element and how well it is working. 'Assumed' means that the insulation could not be inspected and an assumption has been made in the methodology, based on age and type of construction.

| Element               | Description   | Energy Efficiency | Environmental  |
|-----------------------|---|-------------------|--|
| Walls                 | System built, as built, no insulation (assumed) Cavity wall, as built, partial insulation (assumed) | ****              | * \( \dagger \ |
| Roof                  | Pitched, 250 mm loft insulation   | <b>★★★★☆</b>      | <b>★★★</b> ☆   |
| Floor                 | (another dwelling below)  | <u>—</u>          | <del>_</del>   |
| Windows               | Fully double glazed   | ***               | ***  |
| Main heating          | No system present: electric heaters assumed   | ****              | ***  |
| Main heating controls | None  | ****              | ****   |
| Secondary heating     | None  | _                 | _  |
| Hot water             | Electric immersion, standard tariff   | ****              | ***  |
| Lighting              | Low energy lighting in 30% of fixed outlets   | ***               | ***  |

#### The energy efficiency rating of your home

Your Energy Efficiency Rating is calculated using the standard UK methodology, RdSAP. This calculates energy used for heating, hot water, lighting and ventilation and then applies fuel costs to that energy use to give an overall rating for your home. The rating is given on a scale of 1 to 100. Other than the cost of fuel for electrical appliances and for cooking, a building with a rating of 100 would cost almost nothing to run.

As we all use our homes in different ways, the energy rating is calculated using standard occupancy assumptions which may be different from the way you use it. The rating also uses national weather information to allow comparison between buildings in different parts of Scotland. However, to make information more relevant to your home, local weather data is used to calculate your energy use,  $CO_2$  emissions, running costs and the savings possible from making improvements.

### The impact of your home on the environment

One of the biggest contributors to global warming is carbon dioxide. The energy we use for heating, lighting and power in our homes produces over a quarter of the UK's carbon dioxide emissions. Different fuels produce different amounts of carbon dioxide for every kilowatt hour (kWh) of energy used. The Environmental Impact Rating of your home is calculated by applying these 'carbon factors' for the fuels you use to your overall energy use.

The calculated emissions for your home are 98 kg CO<sub>2</sub>/m<sup>2</sup>/yr.

The average Scottish household produces about 6 tonnes of carbon dioxide every year. Based on this assessment, heating and lighting this home currently produces approximately 6.5 tonnes of carbon dioxide every year. Adopting recommendations in this report can reduce emissions and protect the environment. If you were to install all of these recommendations this could reduce emissions by 0.6 tonnes per year. You could reduce emissions even more by switching to renewable energy sources.

### Estimated energy costs for this home

|           | Current energy costs | Potential energy costs | Potential future savings |
|-----------|----------------------|------------------------|--------------------------|
| Heating   | £7,971 over 3 years  | £4,593 over 3 years    |                          |
| Hot water | £2,313 over 3 years  | £927 over 3 years      | You could                |
| Lighting  | £450 over 3 years    | £306 over 3 years      | save £4,908              |
|           | Totals £10,734       | £5,826                 | over 3 years             |

These figures show how much the average household would spend in this property for heating, lighting and hot water. This excludes energy use for running appliances such as TVs, computers and cookers, and the benefits of any electricity generated by this home (for example, from photovoltaic panels). The potential savings in energy costs show the effect of undertaking all of the recommended measures listed below.

#### **Recommendations for improvement**

The measures below will improve the energy and environmental performance of this dwelling. The performance ratings after improvements listed below are cumulative; that is, they assume the improvements have been installed in the order that they appear in the table. Further information about the recommended measures and other simple actions to take today to save money is available from the Home Energy Scotland hotline which can be contacted on 0808 808 2282. Before carrying out work, make sure that the appropriate permissions are obtained, where necessary. This may include permission from a landlord (if you are a tenant) or the need to get a Building Warrant for certain types of work.

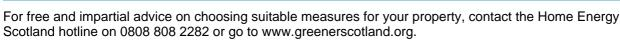
| December and administration |   | la disedine seed | Typical saving | Rating after improvement |             |
|-----------------------------|---|------------------|----------------|--------------------------|-------------|
| Re                          | commended measures  | Indicative cost  | per year       | Energy                   | Environment |
| 1                           | Increase hot water cylinder insulation                          | £15 - £30        | £125           | F 29                     | E 39        |
| 2                           | Low energy lighting for all fixed outlets                       | £35              | £33            | F 30                     | E 39        |
| 3                           | High heat retention storage heaters and dual immersion cylinder | £1,200 - £1,800  | £1479          | D 64                     | E 41        |

#### Alternative measures

There are alternative improvement measures which you could also consider for your home. It would be advisable to seek further advice and illustration of the benefits and costs of such measures.

- Biomass boiler (Exempted Appliance if in Smoke Control Area)
- Air or ground source heat pump
- Cavity, internal or external wall insulation

### Choosing the right improvement package





#### About the recommended measures to improve your home's performance rating

This section offers additional information and advice on the recommended improvement measures for your home

#### 1 Hot water cylinder insulation

Increasing the thickness of existing insulation around the hot water cylinder will help to maintain the water at the required temperature; this will reduce the amount of energy used and lower fuel bills. An additional cylinder jacket or other suitable insulation layer can be used. The insulation should be fitted over any thermostat clamped to the cylinder. Hot water pipes from the hot water cylinder should also be insulated, using pre-formed pipe insulation of up to 50 mm thickness, or to suit the space available, for as far as they can be accessed to reduce losses in summer. All these materials can be purchased from DIY stores and installed by a competent DIY enthusiast.

#### 2 Low energy lighting

Replacement of traditional light bulbs with energy saving bulbs will reduce lighting costs over the lifetime of the bulb, and they last many times longer than ordinary light bulbs. Low energy lamps and fittings are now commonplace and readily available. Information on energy efficiency lighting can be found from a wide range of organisations, including the Energy Saving Trust (http://www.energysavingtrust.org.uk/home-energy-efficiency/lighting).

#### 3 High heat retention storage heaters

Modern storage heaters are less expensive to run than the direct acting, on-peak heating system in the property. A dual-rate electricity supply is required to provide the off-peak electricity that these heaters use; this is easily obtained by contacting the energy supplier. Ask for a quotation for high heat retention heaters with automatic charge and output controls. A dual-immersion cylinder, which can be installed at the same time, will provide cheaper hot water than the system currently installed. Installations should be in accordance with the national wiring standards. Building regulations generally apply to this work and a building warrant may be required, so it is best to check with your local authority building standards department and seek advice from a qualified electrical heating engineer. Ask the engineer to explain the options, which might also include switching to other forms of electric heating.

### Low and zero carbon energy sources

Low and zero carbon (LZC) energy sources are sources of energy that release either very little or no carbon dioxide into the atmosphere when they are used. Installing these sources may help reduce energy bills as well as cutting carbon.

LZC energy sources present: There are none provided for this home

#### Your home's heat demand

In this section, you can see how much energy you might need to heat your home and provide hot water. These are estimates showing how an average household uses energy. These estimates may not reflect your actual energy use, which could be higher or lower. You might spend more money on heating and hot water if your house is less energy efficient. The table below shows the potential benefit of having your loft and walls insulated. Visit https://energysavingtrust.org.uk/energy-at-home for more information.

| Heat demand                  | Existing dwelling | Impact of loft insulation | Impact of cavity wall insulation | Impact of solid wall insulation |
|------------------------------|-------------------|---------------------------|----------------------------------|---------------------------------|
| Space heating (kWh per year) | 9,270             | N/A                       | (197)                            | N/A                             |
| Water heating (kWh per year) | 2,691             |                           |                                  |                                 |

#### **Addendum**

This dwelling is a system built property or some of its walls are of non-conventional construction and requires further investigation to establish the type of construction, the type of wall insulation best suited (cavity insulation or internal/external insulation) and the savings it might deliver. Please contact the Home Energy Scotland hotline on 0808 808 2282 to find out more.

#### **About this document**

This Recommendations Report and the accompanying Energy Performance Certificate are valid for a maximum of ten years. These documents cease to be valid where superseded by a more recent assessment of the same building carried out by a member of an Approved Organisation.

The Energy Performance Certificate and this Recommendations Report for this building were produced following an energy assessment undertaken by an assessor accredited by Elmhurst (www.elmhurstenergy.co.uk), an Approved Organisation Appointed by Scottish Ministers. The certificate has been produced under the Energy Performance of Buildings (Scotland) Regulations 2008 from data lodged to the Scottish EPC register. You can verify the validity of this document by visiting www.scottishepcregister.org.uk and entering the report reference number (RRN) printed at the top of this page.

Assessor's name: Mr. Alan Crooks Assessor membership number: EES/008493

Company name/trading name: WBCS Scot Ltd T/AWhyte&Barrie First Surveyors Scot

Address: 67 Srathmore House

East Kilbride G74 1LQ

Phone number: 01355 229317

Email address: alan.crooks@wbcs.co.uk

Related party disclosure: No related party

If you have any concerns regarding the content of this report or the service provided by your assessor you should in the first instance raise these matters with your assessor and with the Approved Organisation to which they belong. All Approved Organisations are required to publish their complaints and disciplinary procedures and details can be found online at the web address given above.

#### Use of this energy performance information

Once lodged by your EPC assessor, this Energy Performance Certificate and Recommendations Report are available to view online at www.scottishepcregister.org.uk, with the facility to search for any single record by entering the property address. This gives everyone access to any current, valid EPC except where a property has a Green Deal Plan, in which case the report reference number (RRN) must first be provided. The energy performance data in these documents, together with other building information gathered during the assessment is held on the Scottish EPC Register and is available to authorised recipients, including organisations delivering energy efficiency and carbon reduction initiatives on behalf of the Scottish and UK governments. A range of data from all assessments undertaken in Scotland is also published periodically by the Scottish Government. Further information on these matters and on Energy Performance Certificates in general, can be found at www.gov.scot/epc.

### Advice and support to improve this property

There is support available, which could help you carry out some of the improvements recommended for this property on page 3 and stop wasting energy and money. For more information, visit greenerscotland.org or contact Home Energy Scotland on 0808 808 2282.

Home Energy Scotland's independent and expert advisors can offer free and impartial advice on all aspects of energy efficiency, renewable energy and more.

HOMEENERGYSCOTLAND.ORG
0808 808 2282
FUNDED BY THE SCOTTISH GOVERNMENT





# survey report on:

| Property address   | 31 SINCLAIR PARK,<br>EAST KILBRIDE,<br>GLASGOW,<br>G75 0HP         |
|--------------------|--|
|                    |  |
| Customer           | Ms. A. Weir - Executor   |
|                    |  |
| Customer address   | C/o,<br>31 SINCLAIR PARK,<br>EAST KILBRIDE,<br>GLASGOW,<br>G75 0HP |
|                    |  |
| Prepared by        | Whyte & Barrie Chartered Surveyors                                 |
|                    |  |
| Date of inspection | 16th September 2024  |



#### **PART 1 - GENERAL**

#### 1.1 THE SURVEYORS

The Seller has engaged the Surveyors to provide the Single Survey Report and a generic Mortgage Valuation Report for Lending Purposes. The Seller has also engaged the Surveyors to provide an Energy Report in the format prescribed by the accredited Energy Company.

The Surveyors are authorised to provide a transcript or retype of the generic Mortgage Valuation Report on to Lender specific pro-forma. Transcript reports are commonly requested by Brokers and Lenders. The transcript report will be in the format required by the Lender but will contain the same information, inspection date and valuation figure as the generic Mortgage Valuation Report and the Single Survey. The Surveyors will decline any transcript request which requires the provision of information additional to the information in the Report and the generic Mortgage Valuation Report until the Seller has conditionally accepted an offer to purchase made in writing.

Once the Seller has conditionally accepted an offer to purchase made in writing, the Purchaser's lender or conveyancer may request that the Surveyors provide general comment on standard appropriate supplementary documentation. In the event of a significant amount of documentation being provided to the Surveyors, an additional fee may be incurred by the Purchaser. Any additional fee will be agreed in writing.

If information is provided to the Surveyors during the conveyancing process which materially affects the valuation stated in the Report and generic Mortgage Valuation Report, the Surveyors reserve the right to reconsider the valuation. Where the Surveyors require to amend the valuation in consequence of such information, they will issue an amended Report and generic Mortgage Valuation Report to the Seller. It is the responsibility of the Seller to ensure that the amended Report and generic Mortgage Valuation Report are transmitted to every prospective Purchaser.

The individual Surveyor will be a member of the Royal Institution of Chartered Surveyors who is competent to survey, value and report upon Residential Property<sup>1</sup>.

If the Surveyors have had a previous business relationship within the past two years with the Seller or Seller's Agent or relative to the property, they will be obliged to indicate this by ticking the adjacent box.

Х

The Surveyors have a written complaints handling procedure. This is available from the offices of the Surveyors at the address stated.

#### 1.2 THE REPORT

The Surveyors will not provide an amended Report on the Property, except to correct factual inaccuracies.

The Report will identify the nature and source of information relied upon in its preparation.

The Surveyor shall provide a Market Value of the Property, unless the condition of the Property is such that it would be inappropriate to do so. A final decision on whether a loan will be granted rests with the Lender who may impose retentions in line with their lending criteria. The date of condition and value of the property will be the date of inspection.

Prior to 1 December 2008, Purchasers have normally obtained their own report from their chosen Surveyor. By contrast, a Single Survey is instructed by the Seller and made available to all potential Purchasers in expectation that the successful Purchaser will have relied upon it. The Royal Institution of Chartered Surveyors rules require disclosure of any potential conflict of interest when acting for the Seller and the Purchaser in the same transaction. The Single Survey may give rise to a conflict of interest and if this is of concern to any party they are advised to seek their own independent advice.

The Report and any expressions or assessments in it are not intended as advice to the Seller or Purchaser or any other person in relation to an asking price or any other sales or marketing decisions.

<sup>&</sup>lt;sup>1</sup> Which shall be in accordance with the current RICS Valuation Standards (The Red Book) and RICS Codes of Conduct.

The Report is based solely on the Property and is not to be relied upon in any manner whatsoever when considering the valuation or condition of any other property.

If certain minor matters are mentioned in the Report it should not be assumed that the Property is free of other minor defects.

Neither the whole nor any part of the Report may be published in any way, reproduced or distributed by any party other than the Seller, prospective purchasers and the Purchaser and their respective professional advisers without the prior written consent of the Surveyors.

#### 1.3 LIABILITY

The Report is prepared with the skill and care reasonably to be expected of a competent residential surveyor who is a member of the Royal Institution of Chartered Surveyors.

The Report is addressed to the Seller and was prepared in the expectation that it (or a complete copy) along with these Terms and Conditions (or a complete copy) would (or, as the case might be, would have been) be disclosed and delivered to:

- the Seller;
- any person(s) noting an interest in purchasing the Property from the Seller;
- any person(s) who make(s) (or on whose behalf is made) an offer to purchase the Property, whether
  or not that offer is accepted by the Seller;
- the Purchaser; and
- the professional advisers of any of these.

The Surveyors acknowledge that their duty of skill and care in relation to the Report is owed to the Seller and to the Purchaser. The Surveyors accept no responsibility or liability whatsoever in relation to the Report to persons other than the Seller and the Purchaser. The Seller and Purchaser should be aware that if a Lender seeks to rely on this Report they do so at their own risk. In particular, the Surveyors accept no responsibility or liability whatsoever to any Lender in relation to the Report. Any such Lender relies upon the Report entirely at their own risk.

#### 1.4 GENERIC MORTGAGE VALUATION REPORT

The Surveyors undertake to the Seller that they will prepare a generic Mortgage Valuation Report, which will be issued along with the Single Survey. It is the responsibility of the Seller to ensure that the generic Mortgage Valuation Report is provided to every potential Purchaser.

#### 1.5 TRANSCRIPT MORTGAGE VALUATION FOR LENDING PURPOSES

The Surveyors undertake that on being asked to do so by a prospective purchaser, or his/her professional advisor or Lender, they will prepare a Transcript Mortgage Valuation Report for Lending Purposes on terms and conditions to be agreed between the Surveyors and Lender and solely for the use of the Lender and upon which the Lender may rely. The decision as to whether finance will be provided is entirely a matter for the Lender. The Transcript Mortgage Valuation Report will be prepared from information contained in the Report and the generic Mortgage Valuation Report.<sup>2</sup>

#### 1.6 INTELLECTUAL PROPERTY

All intellectual property rights whatsoever (including copyright) in and to the Report, excluding the headings and rubrics, are the exclusive property of the Surveyors and shall remain their exclusive property unless

<sup>&</sup>lt;sup>2</sup> Which shall be in accordance with the current RICS Valuation Standards (The Red Book) and RICS Rules of Conduct

they assign the same to any other party in writing.

#### 1.7 PAYMENT

The Surveyors are entitled to refrain from delivering the Report to anyone until the fee and other charges for it notified to the Seller have been paid. Additional fees will be charged for subsequent inspections and Reports.

#### 1.8 CANCELLATION

The Seller will be entitled to cancel the inspection by notifying the Surveyor's office at any time before the day of the inspection.

The Surveyor will be entitled not to proceed with the inspection (and will so report promptly to the Seller) if after arriving at the property, the Surveyor concludes that it is of a type of construction of which the Surveyor has insufficient specialist knowledge to be able to provide the inspection satisfactorily. The Surveyor will also be entitled not to proceed if after arriving at the property, the surveyor concludes that the property is exempt under Part 3 of The Housing (Scotland) Act 2006 as detailed in the (Prescribed Documents) Regulations 2008. If there is a potential threat to their health or personal safety, the inspection may be postponed or cancelled, at the Surveyor's discretion.

In the case of cancellation or the inspection not proceeding, the Surveyor will refund any fees paid by the Seller for the inspection and Report, except for expenses reasonably incurred and any fee due in light of the final paragraph of this section.

In the case of cancellation by the Seller, for whatever reason, after the inspection has taken place but before a written report is issued, the Surveyor will be entitled to raise an invoice equivalent to 80% of the agreed fee.

#### 1.9 PRECEDENCE

If there is any incompatibility between these Terms and Conditions and the Report, these Terms and Conditions take precedence.

#### 1.1 DEFINITIONS

- the "Lender" is the party who has provided or intends or proposes to provide financial assistance to the Purchaser towards the purchase of the Property and in whose favour a standard security will be granted over the Property;
- the "Transcript Mortgage Valuation Report for Lending Purposes" means a separate report, prepared by the Surveyor, prepared from information in the Report and the generic Mortgage Valuation Report, but in a style and format required by the Lender. The Transcript Mortgage Valuation Report for Lending Purposes will be prepared with the skill and care reasonably to be expected from a surveyor who is a member of the Royal Institution of Chartered Surveyors and who is competent to survey, value and report on the Property;
- the "Generic Mortgage Valuation Report" means a separate report, prepared by the Surveyor from information in the Report but in the Surveyor's own format;
- the "Market Value" is the estimated amount for which a property should exchange on the date of valuation between a willing buyer and a willing seller in an arm's-length transaction after proper marketing wherein the parties had each acted knowledgeably, prudently and without compulsion;
- the "Property" is the property which forms the subject of the Report;

- the "Purchaser" is the person (or persons) who enters into a contract to buy the Property from the Seller:
- a "prospective Purchaser" is anyone considering buying the Property;
- the "Report" is the report, of the kind described in Part 2 of these Terms and Conditions and in the form set out in part 1 of Schedule 1 of the Housing (Scotland) Act 2006 (Prescribed Documents) Regulations 2008;
- the "Seller" is/are the proprietor(s) of the Property;
- the "Surveyor" is the author of the Report on the Property; and
- the "Surveyors" are the firm or company of which the Surveyor is an employee, director, member or partner (unless the Surveyor is not an employee, director, member or partner, when the "Surveyors" means the Surveyor) whose details are set out at the head of the Report.
- the "Energy Report" is the advice given by the accredited Energy Company, based on information collected by the Surveyor during the Inspection, and also includes an Energy Performance Certificate, in a Government approved format.

#### PART 2 - DESCRIPTION OF THE REPORT

#### 2.1 THE SERVICE

The Single Survey is a Report by an independent Surveyor, prepared in an objective way regarding the condition and value of the Property on the day of the inspection, and who is a member of the Royal Institution of Chartered Surveyors. It includes an Energy Report as required by Statute and this is in the format of the accredited Energy Company. In addition, the Surveyor has agreed to supply a generic Mortgage Valuation Report.

#### 2.2 THE INSPECTION

The Inspection is a general surface examination of those parts of the Property which are accessible: in other words, visible and readily available for examination from ground and floor levels, without risk of causing damage to the Property or injury to the Surveyor.

All references to visual inspection refer to an inspection from within the property at floor level and from ground level within the site and adjoining public areas, without the need to move any obstructions. Any references to left or right are taken facing the front of the property.

The Inspection is carried out with the Seller's permission, without causing damage to the building or contents. Furniture, stored items and insulation are not moved.

Unless identified in the report the Surveyor will assume that no harmful or hazardous materials have been used in the construction. The presence or possible consequences of any site contamination will not be researched.

The Surveyor will not carry out an asbestos inspection, and will not be acting as an asbestos inspector in completing a Single Survey of properties that may fall within the Control of Asbestos in the Workplace Regulations. In the case of flats it will be assumed that there is a duty holder, as defined in the Regulations and that a Register of Asbestos and effective Management Plan is in place, which does not require any expenditure, or pose a significant risk to health. No enquiry of the duty holder will be made.

#### 2.3 THE REPORT

The Report will be prepared by the Surveyor who carried out the property inspection and will describe various aspects of the property as defined by the headings of the Single Survey report with the comments being general and unbiased. The report on the location, style and condition of the property, will be concise and will be restricted to matters that could have a material effect upon value and will omit items that, in the Surveyor's opinion, are not significant. If certain minor matters are mentioned, it should not be interpreted that the property is free of any other minor defects.

Throughout the Report, the following repair categories will be used to give an overall opinion of the state of repair and condition of the property.

- 1 Category 3: Urgent repairs or replacement are needed now. Failure to deal with them may cause problems to other parts of the property or cause a safety hazard. Estimates for repairs or replacement are needed now.
- 2 Category 2: Repairs or replacement requiring future attention, but estimates are still advised.
- 3 Category 1: No immediate action or repair is needed.

**WARNING:** If left unattended, even for a relatively short period, Category 2 repairs can rapidly develop into more serious Category 3 repairs. The existence of Category 2 or Category 3 repairs may have an adverse effect on marketability, value and the sale price ultimately achieved for the property. This is particularly true during slow market conditions when the effect can be considerable.

Parts of the property, which cannot be seen or accessed, will not be reported upon and this will be stated. If the Surveyor suspects that a defect may exist within an unexposed area and which could have a material effect upon the value, he may recommend further investigation by specialist contractors.

#### 2.4 SERVICES

Surveyors are not equipped or qualified to test the services and therefore no comment can be interpreted as implying that the design, installation and function of the services are in accordance/compliance with regulations, safety and efficiency expectations. However, comment is made where there is cause to suspect significant defects or shortcomings with the installations. No tests are made of any services or appliances.

#### 2.5 ACCESSIBILITY

A section is included to help identify the basic information interested parties need to know to decide whether to view a property.

#### 2.6 ENERGY REPORT

A section is included that makes provision for an Energy Report, relative to the property. The Surveyor will collect physical data from the property and provide such data in a format required by an accredited Energy Company. The Surveyor cannot of course accept liability for any advice given by the Energy Company.

#### 2.7 VALUATION AND CONVEYANCER ISSUES

The last section of the Report contains matters considered relevant to the Conveyancer (Solicitor). It also contains the Surveyor's opinion both of the market value of the property and of the re-instatement cost, as defined below.

"Market Value" The estimated amount for which a property should exchange on the date of valuation between a willing buyer and a willing seller in an arm's-length transaction after proper marketing wherein

the parties had each acted knowledgeably, prudently and without compulsion. In arriving at the opinion of the Market Value the Surveyor also makes various standard assumptions covering, for example, vacant possession; tenure and other legal considerations; contamination and hazardous materials; the condition of un-inspected parts; the right to use mains services; and the exclusion of curtains, carpets etc. from the valuation. In the case of flats, the following further assumptions are made that:

- There are rights of access and exit over all communal roadways, corridors, stairways etc. and to use communal grounds, parking areas, and other facilities;
- There are no particularly troublesome or unusual legal restrictions;
- There is no current dispute between the occupiers of the flats or any outstanding claims or losses; and the costs of repairs to the building are shared among the co-proprietors on an equitable basis.

Any additional assumption, or any found not to apply, is reported.

"Re-instatement cost" is an estimate for insurance purposes of the current cost of rebuilding the Property in its present form unless otherwise stated. This includes the cost of rebuilding the garage and permanent outbuildings, site clearance and professional fees, but excludes VAT (except on the fees).

Sellers or prospective Purchasers may consider it prudent to instruct a reinspection and revaluation after a period of 12 weeks (or sooner if appropriate) to reflect changing circumstances in the market and/or in the physical condition of the Property.

#### 1. Information and scope of inspection

This section tells you about the type, accommodation, neighbourhood, age and construction of the property. It also tells you about the extent of the inspection and highlights anything that the surveyor could not inspect.

All references to visual inspection refer to an inspection from within the property without moving any obstructions and externally from ground level within the site and adjoining public areas. Any references to left or right in a description of the exterior of the property refer to the view of someone standing facing that part of the property from the outside.

The inspection is carried out without causing damage to the building or its contents and without endangering the occupiers or the surveyor. Heavy furniture, stored items and insulation are not moved. Unless identified in the report the surveyor will assume that no harmful or hazardous materials or techniques have been used in the construction. The presence or possible consequences of any site contamination will not be researched.

Services such as TV/cable connection, internet connection, swimming pools and other leisure facilities etc. will not be inspected or reported on.

| Description                    | Top floor flat in a four storey block of 8 similar properties.   |
|--------------------------------|--|
| Accommodation                  | Third floor only - entrance hall, living/dining room with balcony off, two bedrooms, kitchen and bathroom with w.c.  |
| Gross internal floor area (m²) | 66 sq. metres or thereby.  |
| Neighbourhood and location     | Residential area of varying house types on the outskirts of East Kilbride town centre with local shopping, educational, social and transport facilities available within close proximity.  |
| Age                            | Circa 1958.  |
| Weather                        | Dry and sunny.   |
|                                |  |
| Chimney stacks                 | Visually inspected with the aid of binoculars where appropriate.   |
| Chimney stacks                 |  |
| Roofing including roof space   | appropriate.   |
|                                | appropriate.  None.  Sloping roofs were visually inspected with the aid of   |
|                                | appropriate.  None.  Sloping roofs were visually inspected with the aid of binoculars where appropriate.  Flat roofs were visually inspected from vantage points within the property and where safe and reasonable to do so from a   |
|                                | appropriate.  None.  Sloping roofs were visually inspected with the aid of binoculars where appropriate.  Flat roofs were visually inspected from vantage points within the property and where safe and reasonable to do so from a 3m ladder externally.  Roof spaces were visually inspected and were entered where there was safe and reasonable access, normally defined as |

| Roofing including roof space        | roof space which had a padlocked hatch.   |
|-------------------------------------|---|
| Rainwater fittings                  | Visually inspected with the aid of binoculars where appropriate.  |
|                                     | Pvc downpipes and guttering.  |
| Main walls                          | Visually inspected with the aid of binoculars where appropriate.  |
|                                     | Foundations and concealed parts were not exposed or inspected.  |
|                                     | Cross-wall construction with what is assumed to be 300mm cavity brick built gables, concrete floors and ceiling slabs with timber framed front and rear elevations clad with timber effect weather boarding externally and internally with cement boarding. |
| Windows, external doors and joinery | Internal and external doors were opened and closed where keys were available.   |
|                                     | Random windows were opened and closed where possible.   |
|                                     | Doors and windows were not forced open.   |
|                                     | Upvc double glazed window units with a Upvc panelled main entrance door. There is a Upvc framed double glazed patio door and the eaves areas are clad in pvc.   |
| External decorations                | Visually inspected.   |
|                                     | Painted finishes.   |
| Conservatories / porches            | Visually inspected.   |
|                                     | None.   |
| Communal areas                      | Circulation areas visually inspected.   |
|                                     | There is a communal concrete entrance stairwell with timber framed single glazed front and rear entrance doors. The original steel frame single glazed window units are retained in the stairwell.  |
| Garages and permanent outbuildings  | Visually inspected.   |
|                                     | None.   |
| Outside areas and boundaries        | Visually inspected.   |
|                                     | The surrounding grounds are mainly laid to lawn with slabbed pathways and stone chips. There is a drying area to the rear. Boundaries are defined by brick walling and timber fencing.  |

| Ceilings                              | Visually inspected from floor level.   |
|---------------------------------------|--|
|                                       | The ceilings are formed in plasterboard.   |
|                                       |  |
| Internal walls                        | Visually inspected from floor level.   |
|                                       | Using a moisture meter, walls were randomly tested for dampness where considered appropriate.  |
|                                       | The walls are generally formed in plastered masonry with some sections of cement boarding and plasterboard.  |
|                                       |  |
| Floors including sub floors           | Surfaces of exposed floors were visually inspected. No carpets or floor coverings were lifted.   |
|                                       | Sub-floor areas were inspected only to the extent visible from a readily accessible and unfixed hatch by way of an inverted "head and shoulders" inspection at the access point.   |
|                                       | Physical access to the sub floor area may be taken if the Surveyor deems it is safe and reasonable to do so, and subject to a minimum clearance of 1m between the underside of floor joists and the solum as determined from the access hatch. |
|                                       | The flooring is of concrete slabbed construction. No access was available to the flooring due to the presence of fitted coverings throughout.  |
| Internal joinery and kitchen fittings | Built-in cupboards were looked into but no stored items were moved.  |
|                                       | Kitchen units were visually inspected excluding appliances.  |
|                                       | Painted softwood finishes with timber panelled internal doors. The kitchen is fitted with a combination of base and wall mounted units.  |
| Chimney breasts and fireplaces        | Visually inspected.  |
| Chilling breasts and incplaces        |  |
|                                       | No testing of the flues or fittings was carried out.   |
|                                       | None.  |
| Internal decorations                  | Visually in an astad   |
| internal decorations                  | Visually inspected.  |
|                                       | Mostly painted finishes.   |
| Cellars                               | Visually inspected where there was a safe and purpose-built access.  |
|                                       | None.  |
|                                       |  |

| Electricity                        | Accessible parts of the wiring were visually inspected without removing fittings. No tests whatsoever were carried out to the system or appliances. Visual inspection does not assess any services to make sure they work properly and efficiently and meet modern standards. If any services are turned off, the surveyor will state that in the report and will not turn them on.  Mains supply. The meter and fuse box are located in the cabinet within the entrance hallway. |
|------------------------------------|---|
| Gas                                | Accessible parts of the system were visually inspected without removing fittings. No tests whatsoever were carried out to the system or appliances. Visual inspection does not assess any services to make sure they work properly and efficiently and meet modern standards. If any services are turned off, the surveyor will state that in the report and will not turn them on.  None.  |
| Water, plumbing, bathroom fittings | Visual inspection of the accessible pipework, water tanks, cylinders and fittings without removing any insulation.  No tests whatsoever were carried out to the system or appliances.  Mains supply. The plumbing installation is formed in a combination of metal and plastic pipework. A three piece white bathroom suite is installed with an electric shower over the bath.   |
| Heating and hot water              | Accessible parts of the system were visually inspected apart from communal systems, which were not inspected.  No tests whatsoever were carried out to the system or appliances.  There is no central heating system. The original underfloor heating is likely to be dis-used and obsolete.  There is an original copper hot water cylinder with an electric immersion heater providing the hot water supply.  |
| Drainage                           | Drainage covers etc were not lifted.  Neither drains nor drainage systems were tested.  To the main sewer.  |
| Fire, smoke and burglar alarms     | Visually inspected.  No tests whatsoever were carried out to the system or appliances.  |

A smoke alarm is fitted.

Fire Safety Legislation effective from February 2022 requires a smoke alarm to be installed in the room most frequently used for living purposes and in every circulation space on each floor. A heat detecting alarm must be installed in every kitchen area and all

31 SINCLAIR PARK, EAST KILBRIDE, GLASGOW, G75 0HP 16th September 2024 HP772787

#### Fire, smoke and burglar alarms

smoke and heat alarms must be ceiling mounted and interlinked. Where there is a carbon-fuelled appliance e.g. central heating boiler, open fire, wood burning stove etc, a carbon monoxide detector is also required. The purchaser(s) should appraise themselves of the requirements of this legislation and engage with appropriately accredited contractors to ensure compliance.

#### Any additional limits to inspection

#### For flats / maisonettes

Only the subject flat and internal communal areas giving access to the flat were inspected.

If the roof space or under-building / basement is communal, reasonable and safe access is not always possible. If no inspection was possible, this will be stated. If no inspection was possible, the surveyor will assume that there are no defects that will have a material effect on the valuation.

The building containing the flat, including any external communal areas, was visually inspected only to the extent that the surveyor is able to give an opinion on the general condition and standard of maintenance.

The property was un-occupied, however floors were covered throughout and no access was available to the common roof space.

The right hand gable was difficult to inspect due to the presence of vegetation and mature trees.

Floors have varying style of covering. It was not possible to inspect areas of flooring beneath the baths, shower cubicles, w.c.'s or similar water using appliances and accordingly no comment can be made on the condition of enclosed flooring.

Services have not been tested. To have these inspected arrangements should be made with suitably qualified electricians, plumbers, heating engineers etc.

This report is prepared on the assumption that there is no knotweed or other invasive plant species, particularly Japanese knotweed within the boundaries of the subjects or in any neighbouring property. No inspection for such has been undertaken. Should concerns in this regard arise then specialist advice should be sought. The construction materials described in this report should not be considered as an exact specification. They are described for general guide only and based on a non-disruptive, visual inspection as defined in the main Terms & Conditions. Some descriptions may be partial and/or assumed.

No detailed analysis, sampling or testing of materials has been undertaken. Due to the nature and/or age of some properties deleterious materials e.g. asbestos or Reinforced Autoclaved Aerated Concrete (RAAC) can be present in the building fabric and/or the finished surfaces to such e.g. hidden walls or roof sections, textured coatings such as Artex, floor/ceiling/wall tiles, claddings, linings etc.

If any of these elements are applicable to the property under report and should you require certainty of the construction of any part of the property (including any outbuildings or garages) then a detailed Building Survey or sample testing of materials by qualified

#### Any additional limits to inspection

technicians/scientists should be undertaken prior to concluding purchase. This degree of reporting is clearly out-with the scope of this form of inspection.

This is not an Asbestos survey and should not be construed as such in any degree. Should this form of inspection, or indeed any other form of inspection to identify deleterious materials within the property e.g. Reinforced Autoclaved Aerated Concrete (RAAC), be required this should be provided by suitably qualified specialists under separate instructions.

To comment on the adequacy or standard of sealed unit double/triple glazing is out-with the "scope" of this report. If any glazing unit seals are defective, this may only become apparent during certain cold and wet weather conditions.

Roofs are prone to water penetration during adverse weather but it is not always possible for surveyors to identify this likelihood in good or dry conditions. All roofs should be inspected and repaired by reputable tradesmen on an annual basis and especially after inclement weather.

### Sectional Diagram showing elements of a typical house



Reference may be made in this report to some or all of the above component parts of the property. This diagram may assist you in locating and understanding these items.

- 1) Chimney pots
- 2 Coping stone
- 3) Chimney head
- 4 Flashing
- 5) Ridge ventilation
- 6) Ridge board
- 7) Slates / tiles
- 8 Valley guttering
- 9 Dormer projection
- 10) Dormer flashing
- 11) Dormer cheeks
- 12) Sarking
- (13) Roof felt
- (14) Trusses
- (15) Collar
- 16 Insulation
- 17) Parapet gutter
- 18) Eaves guttering
- Rainwater downpipe
- 20) Verge boards /skews
- 21) Soffit boards
- 22) Partition wall
- 23) Lath / plaster
- (24) Chimney breast
- (25) Window pointing
  - 6) Window sills
- 27) Rendering
- (28) Brickwork / pointing
- 29) Bay window projection
- 30 Lintels
- (31) Cavity walls / wall ties
- 32) Subfloor ventilator
- 33 Damp proof course
- 34) Base course
- 35) Foundations
- (36) Solum
- 37) Floor joists
- 38) Floorboards
- 39) Water tank
- 40 Hot water tank

#### 2. Condition

This section identifies problems and tells you about the urgency of any repairs by using one of the following three categories:

| Category 3   | Category 2  | Category 1                               |
|--|---|--|
| Urgent repairs or replacement are needed now. Failure to deal with them may cause problems to other parts of the property or cause a safety hazard. Estimates for repairs or replacement are needed now. | Repairs or replacement requiring future attention, but estimates are still advised. | No immediate action or repair is needed. |

| Structural movement |   |
|---------------------|---|
| Repair category     | 1   |
| Notes               | No indication of current significant structural movement. |

| Dampness, rot and infestation |  |
|-------------------------------|--|
| Repair category               | 1  |
| Notes                         | No evidence of significant problems with dampness, dry rot or active woodworm infestation. |

| Chimney stacks  |       |
|-----------------|-------|
| Repair category | -     |
| Notes           | None. |

| Roofing including roof space |   |
|------------------------------|---|
| Repair category              | 1   |
| Notes                        | There is a loose section of plastic edging to the right hand gable. |

| Rainwater fittings |  |
|--------------------|--|
| Repair category    | 1  |
| Notes              | No significant visible defects.  It should be appreciated it was not raining at the time of inspection and we are therefore unable to confirm that all rainwater good joints are watertight. It is widely recommended that monitoring of rainwater goods be undertaken |

| Rainwater fittings |  |
|--------------------|--|
| Repair category    | 1  |
| Notes              | particularly in periods of heavy rainfall. |

| Main walls      |   |
|-----------------|---|
| Repair category | 1   |
| Notes           | There was some evidence of deterioration to the concrete floor slabs and weathering is evidence to the brickwork. |

| Windows, external doors and joinery |  |
|-------------------------------------|--|
| Repair category                     | 2  |
| Notes                               | The double glazed window units are of older style with no trickle vents fitted. The windows appear to be more than 25 years old and are likely to be reaching the end of their normal life expectancy. |
|                                     | Double glazed units deteriorate as they age and can fail at any time. Opening mechanisms and seals can be particularly prone to unexpected failure.  |

| External decorations |                             |
|----------------------|-----------------------------|
| Repair category      | 1                           |
| Notes                | The decoration is adequate. |

| Conservatories/porches |      |
|------------------------|------|
| Repair category        | -    |
| Notes                  | N/a. |

| Communal areas  |   |
|-----------------|---|
| Repair category | 2   |
| Notes           | The external paintwork is weathered resulting in decay developing to the timbers in the common entrance areas. There is also deterioration to the seals around the openings including the original metal windows. |

| Garages and permanent outbuildings |       |
|------------------------------------|-------|
| Repair category                    | -     |
| Notes                              | None. |

| Outside areas and boundaries |   |
|------------------------------|---|
| Repair category              | 2   |
| Notes                        | There is some deterioration to the timber fencing and it is good practice to control the trees to the right hand gable and prevent damage to the building fabric. |

| Ceilings        |  |
|-----------------|--|
| Repair category | 1  |
| Notes           | The ceilings are consistent with age and type. |

| Internal walls  |   |
|-----------------|---|
| Repair category | 2   |
| Notes           | There was some evidence of past water ingress in the bedroom adjacent to the neighbouring property with staining and blistering of the paintwork finish. The cement boarding lining the front and rear elevations may be an asbestos containing material and should be managed accordingly. |

| Floors including sub-floors |                                 |
|-----------------------------|---------------------------------|
| Repair category             | 1                               |
| Notes                       | No significant visible defects. |

| Internal joinery and kitchen fittings |   |
|---------------------------------------|---|
| Repair category                       | 1   |
| Notes                                 | The joinery is consistent with age and type and the kitchen fittings are affected by wear and tear. |

| Chimney breasts and fireplaces |      |
|--------------------------------|------|
| Repair category                | -    |
| Notes                          | N/a. |

| Internal decorations |                             |
|----------------------|-----------------------------|
| Repair category      | 1                           |
| Notes                | The decoration is adequate. |

| Cellars         |       |
|-----------------|-------|
| Repair category | -     |
| Notes           | None. |

| Electricity     |  |
|-----------------|--|
| Repair category | 2  |
| Notes           | The original electrical installation is retained and likely to be reaching the end of its normal life expectancy. It is good practice to have the system checked and upgraded in accordance with current standards and codes of practice by a qualified electrician.   |
|                 | It is assumed that building regulation approval has been obtained for any electrical alteration or installation carried out after 1 January 2005   |
|                 | The Institution of Engineering and Technology (IET) recommends that inspections and testings are undertaken at least every five years and on a change of occupancy for tenanted property or every ten years or change of ownership for owner occupied properties. It should be appreciated that only the most recently constructed or re-wired properties will have installations which fully comply with IET regulations and codes of practice. |

| Gas             |      |
|-----------------|------|
| Repair category | -    |
| Notes           | N/a. |

| F Water, plumbing and bathroom fittings |                                 |
|---|---------------------------------|
| Repair category                         | 1                               |
| Notes                                   | No significant visible defects. |

| Heating and hot water |   |
|-----------------------|---|
| Repair category       | 2   |
| Notes                 | The original hot water cylinder is likely to be reaching the end of its normal life expectancy. It is anticipated that a modern efficient heating system will be installed. |

| Drainage        |   |
|-----------------|---|
| Repair category | 1   |
| Notes           | No indication of problems with the drainage system. |

Set out below is a summary of the condition of the property which is provided for reference only. You should refer to the previous comments for detailed information.

| Structural movement                   | 1 |
|---------------------------------------|---|
| Dampness, rot and infestation         | 1 |
| Chimney stacks                        | - |
| Roofing including roof space          | 1 |
| Rainwater fittings                    | 1 |
| Main walls                            | 1 |
| Windows, external doors and joinery   | 2 |
| External decorations                  | 1 |
| Conservatories/porches                | - |
| Communal areas                        | 2 |
| Garages and permanent outbuildings    | - |
| Outside areas and boundaries          | 2 |
| Ceilings                              | 1 |
| Internal walls                        | 2 |
| Floors including sub-floors           | 1 |
| Internal joinery and kitchen fittings | 1 |
| Chimney breasts and fireplaces        | - |
| Internal decorations                  | 1 |
| Cellars                               | - |
| Electricity                           | 2 |
| Gas                                   | - |
| Water, plumbing and bathroom fittings | 1 |
| Heating and hot water                 | 2 |
| Drainage                              | 1 |

#### **Category 3**

Urgent repairs or replacement are needed now. Failure to deal with them may cause problems to other parts of the property or cause a safety hazard. Estimates for repairs or replacement are needed now.

#### Category 2

Repairs or replacement requiring future attention, but estimates are still advised.

#### Category 1

No immediate action or repair is needed.

#### Remember

The cost of repairs may influence the amount someone is prepared to pay for the property. We recommend that relevant estimates and reports are obtained in your own name.

#### Warning

If left unattended, even for a relatively short period, Category 2 repairs can rapidly develop into more serious Category 3 repairs. The existence of Category 2 or Category 3 repairs may have an adverse effect on marketability, value and the sale price ultimately achieved for the property. This is particularly true during slow market conditions where the effect can be considerable.

#### 3. Accessibility information

#### Guidance notes on accessibility information

Three steps or fewer to a main entrance door of the property:

In flatted developments the 'main entrance' would be the flat's own entrance door, not the external door to the communal stair. The 'three steps or fewer' are counted from external ground level to the flat's entrance door. Where a lift is present, the count is based on the number of steps climbed when using the lift.

Unrestricted parking within 25 metres:

For this purpose, 'Unrestricted parking' includes parking available by means of a parking permit. Restricted parking includes parking that is subject to parking restrictions, as indicated by the presence of solid yellow, red or white lines at the edge of the road or by a parking control sign, parking meters or other coin-operated machines.

| 1. Which floor(s) is the living accommodation on?                                      | Third    |
|--|----------|
| 2. Are there three steps or fewer to a main entrance door of the property?             | Yes No X |
| 3. Is there a lift to the main entrance door of the property?                          | Yes No X |
| 4. Are all door openings greater than 750mm?   | Yes No X |
| 5. Is there a toilet on the same level as the living room and kitchen?                 | Yes X No |
| 6. Is there a toilet on the same level as a bedroom?                                   | Yes X No |
| 7. Are all rooms on the same level with no internal steps or stairs?                   | Yes X No |
| 8. Is there unrestricted parking within 25 metres of an entrance door to the building? | Yes X No |

#### 4. Valuation and conveyancer issues

This section highlights information that should be checked with a solicitor or licensed conveyancer. It also gives an opinion of market value and an estimated reinstatement cost for insurance purposes.

#### Matters for a solicitor or licensed conveyancer

No matters were noted which require specific further investigation by the Conveyancer.

Unless stated otherwise within this report and in the absence of any information to the contrary, it is assumed that:

- All buildings have been erected either prior to planning control, or in accordance with planning permissions, and have the benefit of permanent planning consents or existing use rights for their current use;
- The property is not adversely affected by town planning or road proposals;
- All alterations, additions or extensions to the property have received all necessary Town Planning Consents, Building Authority Approvals (Building Warrants) and Completion Certificates:
- The property complies with all relevant statutory and local authority requirements, including but not limited to Fire Regulations, The Equality Act, The Control of Asbestos Act, Health and Safety Regulations, Environmental Health Regulations, Regulations governing Residential Tenancies and similar.

#### Estimated reinstatement cost for insurance purposes

The property should be insured for not less than £165,000.

The insurance valuation given is an indicative figure for guidance only based on current BCIS (The Building Cost Information Service for RICS) published rates. In order to ensure adequate cover is also provided, it is prudent to obtain specific Specialist advice from your insurers.

#### Valuation and market comments

The market value of the property, at the present time, may be fairly stated in the sum of £65,000 (SIXTY FIVE THOUSAND POUNDS).

The housing market has been buoyant since reopening after the Covid19 pandemic with demand levels often exceeding supply, resulting in some record sales levels. However, there is currently a degree of economic uncertainty, with rising costs and it is prudent to keep the valuation under constant review.

| Signed        | Security Print Code [341802 = 5792 ] Electronically signed |
|---------------|--|
| Report author | Alan R Crooks  |
| Company name  | Whyte & Barrie Chartered Surveyors                         |

| Address        | 65/67 Strathmore House, East Kilbride, G74 1LQ |
|----------------|--|
|                |  |
| Date of report | 17th September 2024                            |

# Mortgage Valuation Report



| Property Address  |   |
|---|---|
| Address 31 SINCLAIR PARK, EAST KILBRIDE, GLASGOW, G75 0HP Seller's Name Ms. A. Weir - Executor Date of Inspection 16th September 2024 |   |
| Property Details  |   |
| Property Type   | House Bungalow Chalet Purpose built maisonette Coach Studio Converted maisonette X Purpose built flat Converted flat Flat over non-residential use Other (specify in General Remarks)     |
| Property Style  | □ Detached       □ Semi detached       □ Mid terrace       □ End terrace         □ Back to back       □ High rise block       ▼ Low rise block       □ Other (specify in General Remarks) |
| Does the surveyor be e.g. local authority, m  | elieve that the property was built for the public sector, X Yes No nilitary, police?  |
| Flats/Maisonettes only  |   |
| Approximate Year of 0   |   |
| Tenure  |   |
| X Absolute Ownership  | Leasehold Ground rent £ Unexpired years   |
| Accommodation   |   |
| Number of Rooms   | 1     Living room(s)     2     Bedroom(s)     1     Kitchen(s)       1     Bathroom(s)     1     WC(s)     0     Other (Specify in General remarks)                                       |
| •   | cluding garages and outbuildings) 66 m² (Internal) m² (External)  |
| Residential Element (   | (greater than 40%) X Yes No   |
| Garage / Parking / 0  | Outbuildings  |
| Single garage Available on site?  | <ul><li>□ Double garage</li><li>□ Yes</li><li>□ No</li><li>□ Yes</li><li>□ No</li><li>□ X</li><li>No garage / garage space / parking space</li></ul>                                      |
| Permanent outbuilding   | igs:  |
|   |   |

### Mortgage Valuation Report

| Construction                           |                      |                   |              |                   |                    |                 |                    |                |
|--|----------------------|-------------------|--------------|-------------------|--------------------|-----------------|--------------------|----------------|
| Walls                                  | Brick                | Stone             | Con          | crete             | Timber frame       |                 |                    |                |
|  | Solid                | Cavity            | Stee         | el frame          | Concrete block     | X Othe          | er (specify in Ger | neral Remarks) |
| Roof                                   | X Tile               | Slate             | Asp          | halt              | Felt               |                 |                    |                |
|  | Lead                 | Zinc              | Artif        | icial slate       | Flat glass fibre   | Othe            | er (specify in Ger | neral Remarks) |
| Special Risks                          |                      |                   |              |                   |                    |                 |                    |                |
| Has the property s                     | suffered struct      | ural moveme       | ent?         |                   |                    |                 | Yes                | X No           |
| If Yes, is this rece                   | nt or progress       | ve?               |              |                   |                    |                 | Yes                | No             |
| Is there evidence, immediate vicinity  | history, or rea<br>? | son to antic      | ipate subsic | lence, hea        | ave, landslip o    | or flood in the | e Yes              | X No           |
| If Yes to any of the                   | e above, provi       | de details in     | General Re   | marks.            |                    |                 |                    |                |
| Service Connec                         | tion                 |                   |              |                   |                    |                 |                    |                |
|  |                      |                   |              |                   |                    |                 |                    |                |
| Based on visual in of the supply in Ge |                      |                   | ces appear   | to be non         | -mains, pleas      | e comment (     | on the type a      | nd location    |
| Drainage                               | X Mains              | Private           | None         |                   | Water              | X Mains         | Private            | None           |
| Electricity                            | X Mains              | Private           | None         |                   | Gas                | Mains           | Private            | X None         |
| Central Heating                        | Yes                  | Partial           | X None       |                   |                    |                 |                    |                |
| Brief description o                    | f Central Heat       | ing:              |              |                   |                    |                 |                    |                |
|  |                      |                   |              |                   |                    |                 |                    |                |
| Site                                   |                      |                   |              |                   |                    |                 |                    |                |
| Apparent legal iss                     | ues to be verif      | ied by the c      | onveyancer   | . Please p        | rovide a brief     | description     | in General R       | emarks.        |
| Rights of way                          | X Shared drive       | s / access        | Garage o     | other amer        | nities on separate | site Sha        | red service con    | nections       |
| Agricultural land inc                  | cluded with prope    | rty               | Ill-defined  | boundaries        |                    | Oth             | er (specify in Ge  | neral Remarks) |
| Location                               |                      |                   |              |                   |                    |                 |                    |                |
| Residential suburb                     | X Resi               | dential within to | own / city   | Mixed res         | idential / comme   | rcial Mai       | nly commercial     |                |
| Commuter village                       | Rem                  | ote village       |              | _<br>] Isolated r | ural property      | Oth             | er (specify in Ge  | neral Remarks) |
| Planning Issues                        | ;                    |                   |              |                   |                    |                 |                    |                |
| Has the property b                     | een extended         | / converted       | / altered?   | Yes               | X No               |                 |                    |                |
| If Yes provide deta                    |                      |                   |              |                   |                    |                 |                    |                |
| Roads                                  |                      |                   |              |                   |                    |                 |                    |                |
| Made up road                           | Unmade road          | Dowth.            | completed ne | w rood            | Pedestrian a       | cooss only      | X Adopted          | Unadopted      |

### Mortgage Valuation Report

| General Remarks   |
|---|
| The condition of the property is consistent with age and type requiring some routine maintenance and modernisation which has been accounted for in the valuation.   |
| Residential area of varying house types on the outskirts of East Kilbride town centre with local shopping, educational, social and transport facilities available within close proximity.   |
| The property is adjacent to the Queensway dual carriageway, busy main thoroughfare through the town.  |
| Cross-wall construction with what is assumed to be 300mm cavity brick built gables, concrete floors and ceiling slabs with timber framed front and rear elevations clad with timber effect weather boarding externally and internally with cement boarding. |
|   |
|   |
|   |
| Essential Repairs   |
| Losential Repairs   |
| None.   |
|   |
|   |
|   |
|   |
|   |
|   |
|   |
|   |
|   |
|   |
| Estimated cost of essential repairs £ Retention recommended?YesNo Amount £  |

### Mortgage Valuation Report

| Comment on Mortgagea  | bility   |                                |
|---|--|--------------------------------|
| The property affords adeq   | uate security for mortgage purposes.   |                                |
| Valuations  |  |                                |
| Market value in present cor<br>Market value on completion<br>Insurance reinstatement va<br>(to include the cost of total is<br>a reinspection necessary | of essential repairs<br>lue<br>rebuilding, site clearance, professional fees, ancillary charges plus VAT)  | £ 65,000<br>£ N/a<br>£ 165,000 |
| Buy To Let Cases  |  |                                |
| month Short Assured Tenai   | ge of monthly rental income for the property assuming a letting on a 6 ncy basis? here there is a steady demand for rented accommodation of this type? | £ N/a                          |
| Declaration   |  |                                |
| Signed Surveyor's name Professional qualifications  | Security Print Code [341802 = 5792] Electronically signed by:- Alan R Crooks MRICS   |                                |
| Company name Address Telephone Fax  | Whyte & Barrie Chartered Surveyors 65/67 Strathmore House, East Kilbride, G74 1LQ 01355 229 317 01355 239 062  |                                |
| Report date   | 17th September 2024  |                                |



PROPERTY QUESTIONNAIRE

| Property address                          | 31 SINCLAIR PARK,<br>EAST KILBRIDE,<br>GLASGOW,<br>G75 0HP |
|---|--|
|   |  |
| Seller(s)                                 | alison weir  |
|   |  |
| Completion date of property questionnaire | 25/09/24   |

### **Note for sellers**

- Please complete this form carefully. It is important that your answers are correct.
- The information in your answers will help ensure that the sale of your house goes smoothly. Please answer each question with as much detailed information as you can.
- If anything changes after you fill in this questionnaire but before the date of entry for the sale of your house, tell your solicitor or estate agent immediately.

### Information to be given to prospective buyer(s)

| 1. | Length of ownership   |
|----|---|
|    | How long have you owned the property?  Approximately 30 years   |
| 2. | Council tax   |
|    | Which Council Tax band is your property in? (Please circle)   |
|    | (A) B C D E F G H   |
| 3. | Parking   |
|    | What are the arrangements for parking at your property?   |
|    | (Please tick all that apply)  |
|    | • Garage  |
|    | Allocated parking space   |
|    | Driveway  |
|    | Shared parking  |
|    | On street   |
|    | ● Resident permit ✓   |
|    | Metered parking   |
|    | Other (please specify):   |
| 4. | Conservation area   |
|    | Is your property in a designated Conservation Area (i.e. an area of special architectural or historical interest, the character or appearance of which it is desirable to preserve or enhance)? |

| 5. | Listed buildings   |                                |
|----|--|--------------------------------|
|    | Is your property a Listed Building, or contained within one (i.e. a building recognised and approved as being of special architectural or historical interest)?  | <del>Yes</del> / No            |
| 6. | Alterations/additions/extensions   |                                |
| a. | (i) During your time in the property, have you carried out any structural alterations, additions or extensions (for example, provision of an extra bath/shower room, toilet, or bedroom)?  If you have answered yes, please describe below the changes which you have made:  | <del>Yos</del> / No            |
|    | (ii) Did you obtain planning permission, building warrant, completion certificate and other consents for this work?  If you have answered yes, the relevant documents will be needed by the purchaser and you should give them to your solicitor as soon as possible for checking.  If you do not have the documents yourself, please note below who has these documents and your solicitor or estate agent will arrange to obtain them: | <del>Yes</del> / <del>Ne</del> |
| b. | Have you had replacement windows, doors, patio doors or double glazing installed in your property?  If you have answered yes, please answer the three questions below:   | Yes / <del>No</del>            |
|    | (i) Were the replacements the same shape and type as the ones you replaced?  | Yes / <del>No</del>            |
|    | (ii) Did this work involve any changes to the window or door openings?   | <del>Yos</del> / No            |
|    | (iii) Please describe the changes made to the windows, doors or patio doors (windows when the work was completed):   | vith approximate               |
|    | new windows and doors approximately fifteen years ago  |                                |
|    | Please give any guarantees which you received for this work to your solicitor or e   | state agent.                   |
|    |  |                                |

| 7. | Central heating   |   |
|----|---|---|
| a. | Is there a central heating system in your property? (Note: a partial central heating system is one which does not heat all the main rooms of the property the main living room, the bedroom(s), the hall and the bathroom). | <del>Yes</del> / No /<br><del>Partial</del> |
|    | If you have answered yes / partial - what kind of central heating is there? (Examples: gas-fired, solid fuel, electric storage heating, gas warm air).  |   |
|    | If you have answered yes, please answer the three questions below:  |   |
| b. | When was your central heating system or partial central heating system installed?   |   |
| c. | Do you have a maintenance contract for the central heating system?  | <del>Yes</del> / <del>No</del>              |
|    | If you have answered yes, please give details of the company with which you have a maintenance contract:  |   |
| d. | When was your maintenance agreement last renewed? (Please provide the month and year).  |   |
| 8. | Energy Performance Certificate  |   |
|    | Does your property have an Energy Performance Certificate which is less than 10 years old?  | <del>Yes</del> / No                         |
| 9. | Issues that may have affected your property   |   |
| a. | Has there been any storm, flood, fire or other structural damage to your property while you have owned it?  | <del>Yes</del> / No                         |
|    | If you have answered yes, is the damage the subject of any outstanding insurance claim?   | <del>Yes</del> / <del>Ne</del>              |
| b. | Are you aware of the existence of asbestos in your property?  | <del>Yes</del> / No                         |
|    | If you have answered yes, please give details:  |   |
|    |   |   |
|    |   |   |
|    |   |   |
|    |   |   |
|    |   |   |
|    |   |   |
|    |   |   |
|    |   |   |

| sup | nse tick which services are plier:  | e connected to | your property and give details | of the                           |
|-----|---|----------------|--------------------------------|----------------------------------|
|     | Services  | Connected      | Supplier                       |                                  |
|     | Gas /<br>liquid petroleum gas   | ✓              | not connected                  |                                  |
|     | Water mains / private water supply  | ✓              | scottish water                 |                                  |
|     | Electricity   | ✓              | scottish power                 |                                  |
|     | Mains drainage  | ✓              | scottish water                 |                                  |
|     | Telephone   |                |                                |                                  |
|     | Cable TV / satellite  | ✓              | virgin                         |                                  |
|     | Broadband   | ✓              | virgin                         |                                  |
|     | ou have answered yes, please<br>o you have appropriate cons   |                | harge from your septic tank?   | <del>Yes</del> / Ne<br>Den't kno |
|     | (ii) Do you have a maintenance contract for your septic tank?  If you have answered yes, please give details of the company with which y have a maintenance contract: |                |                                | ¥es / No                         |
|     |   |                |                                |                                  |
|     |   |                |                                |                                  |
|     |   |                |                                |                                  |
|     |   |                |                                |                                  |
|     |   |                |                                |                                  |

| a. Are you aware of any responsibility to contribute to the cost of anything used jointly, such as the repair of a shared drive, private road, boundary, or garden area?   | <del>Yos</del> / No /<br><del>Don't Know</del> |
|--|--|
| If you have answered yes, please give details:   |  |
| b. Is there a responsibility to contribute to repair and maintenance of the roof, common stairwell or other common areas?  | Yes / <del>No</del> /<br>ot applicable         |
| If you have answered yes, please give details:   |  |
| all common areas   |  |
| c. Has there been any major repair or replacement of any part of the roof during the time you have owned the property?   | <del>Yes</del> / No                            |
| d. Do you have the right to walk over any of your neighbours' property - for example to put out your rubbish bin or to maintain your boundaries?   | <del>Yes</del> / No                            |
| If you have answered yes, please give details:   |  |
| e. As far as you are aware, do any of your neighbours have the right to walk over your property, for example to put out their rubbish bin or to maintain their boundaries?   | <del>Yos</del> / No                            |
| If you have answered yes, please give details:   |  |
| f. As far as you are aware, is there a public right of way across any part of your property? (public right of way is a way over which the public has a right to pass, whether or not the land is privately-owned.) | <del>Yos</del> / No                            |
| If you have answered yes, please give details:   |  |
| 12. Charges associated with your property  |  |
| a. Is there a factor or property manager for your property?  | Yes / No                                       |
| If you have answered yes, please provide the name and address, and give details of any deposit held and approximate charges:   |  |
| South Lanarkshire Council £30 annually   |  |
|  |  |
|  |  |
|  |  |
|  |  |
|  |  |
|  |  |
|  |  |

| b.  | Is there a common buildings insurance policy?  | <del>Yos</del> / No /    |
|-----|--|--------------------------|
|     | If you have answered yes, is the cost of the insurance included in your monthly/annual factor's charges?   | Yes / No /<br>Den't Knew |
| C.  | Please give details of any other charges you have to pay on a regular basis for the upkeep of common areas or repair works, for example to a residents' association, or maintenance or stair fund.   |                          |
| 13. | Specialist works   |                          |
| a.  | As far as you are aware, has treatment of dry rot, wet rot, damp or any other specialist work ever been carried out to your property?  | <del>Yes</del> / No      |
|     | If you have answered yes, please say what the repairs were for, whether you carried out the repairs (and when) or if they were done before you bought the property:  |                          |
| b.  | As far as you are aware, has any preventative work for dry rot, wet rot, or damp ever been carried out to your property?   | <del>Yos</del> / No      |
|     | If you have answered yes, please give details:   |                          |
| C.  | If you have answered yes to 13(a) or (b), do you have any guarantees relating to this work?  | Yes / No                 |
|     | If you have answered yes, these guarantees will be needed by the purchaser and should be given to your solicitor as soon as possible for checking. If you do not have them yourself please write below who has these documents and your solicitor or estate agent will arrange for them to be obtained. You will also need to provide a description of the work carried out. This may be shown in the original estimate. |                          |
|     | Guarantees are held by:  |                          |
|     |  |                          |
|     |  |                          |
|     |  |                          |
|     |  |                          |
|     |  |                          |
|     |  |                          |
|     |  |                          |
|     |  |                          |
|     |  |                          |
|     |  |                          |
|     |  |                          |

| 14.   | Guarantees  |    |     |                                     |                        |  |                   |
|-------|---|----|-----|-------------------------------------|------------------------|--|-------------------|
| a.    | Are there any guarantees or warranties for any of the following:  |    |     |                                     |                        |  |                   |
| (i)   | Electrical work   | No | Yos | Don't<br>know                       | With<br>title<br>doods | Lost   | Cannot<br>Answer* |
| (ii)  | Roofing   | No | Yes | Don't<br>know                       | With<br>title<br>doods | Lost   | Cannot<br>Answor* |
| (iii) | Central heating   | No | Yes | <del>Don't</del><br><del>know</del> | With<br>title<br>doods | Lost   | Cannot<br>Answor* |
| (iv)  | NHBC  | No | Yos | Don't<br>know                       | With<br>title<br>doods | Lost   | Cannot<br>Answor* |
| (v)   | Damp course   | No | Yes | Don't<br>know                       | With<br>title<br>doods | Lost   | Cannot<br>Answor* |
| (vi)  | Any other work or installations? (for example, cavity wall insulation, underpinning, indemnity policy)                                      | No | Yes | Don't<br>know                       | With<br>title<br>doods | Lost   | Cannot<br>Answor* |
| b.    | If you have answered 'yes' or 'with title deeds', please give details of the work or installations to which the guarantee(s) relate(s):     |    |     |                                     |                        |  |                   |
| c.    | Are there any outstanding claims under any of the guarantees listed above?  If you have answered yes, please give details:                  |    |     |                                     |                        | Yes / Ne                                       |                   |
| 15.   | Boundaries  |    |     |                                     |                        |  |                   |
|       | So far as you are aware, has any boundary of your property been moved in the last 10 years?  If you have answered yes, please give details: |    |     |                                     |                        | <del>Yes</del> / No /<br><del>Don't know</del> |                   |
|       |   |    |     |                                     |                        |  |                   |
|       |   |    |     |                                     |                        |  |                   |
|       |   |    |     |                                     |                        |  |                   |
|       |   |    |     |                                     |                        |  |                   |
|       |   |    |     |                                     |                        |  |                   |
|       |   |    |     |                                     |                        |  |                   |
|       |   |    |     |                                     |                        |  |                   |
|       |   |    |     |                                     |                        |  |                   |

| 16. | Notices that affect your property   |  |
|-----|---|--|
|     | In the past 3 years have you ever received a notice:  |  |
| a.  | advising that the owner of a neighbouring property has made a planning application?   | Yes / No /<br>Den't know                       |
| b.  | that affects your property in some other way?   | <del>Yes</del> / No /<br><del>Don't know</del> |
| C.  | that requires you to do any maintenance, repairs or improvements to your property?  | <del>Yes</del> / No /<br><del>Den't knew</del> |
|     | If you have answered yes to any of a-c above, please give the notices to your so agent, including any notices which arrive at any time before the date of entry of t your property. | olicitor or estate<br>he purchaser of          |

Declaration by the seller(s)/or other authorised body or person(s)

I/We confirm that the information in this form is true and correct to the best of my/our knowledge and belief.

| Signature(s): |  |  |  |
|---------------|--|--|--|
| ·             |  |  |  |
|               |  |  |  |
| Date:         |  |  |  |



Proud to be part of



CHARTERED SURVEYORS | WWW.WBCS.CO.UK

#### **GLASGOW**

Suite 5, Legal House, 101 Gorbals Street, Glasgow G5 9DW

#### 0141 404 6364

glasgow@wbcs.co.uk

### HAMILTON

Suites 7 & 8 Waverley House, Caird Park, Hamilton, ML3 0QA

#### 01698 891 400

hamilton@wbcs.co.uk

### EAST KILBRIDE

67 Strathmore House East Kilbride G74 1LQ

#### 01355 229 317

ek@wbcs.co.uk

#### **LANARK**

50 Bannatyne Street Lanark ML11 7JS

#### 01555 663 058

lanark@wbcs.co.uk