



5 Queensberry Place, London, SW7 2DL

£840 Per Week

A TOP FLOOR 2 BED 2 BATH REFURBISHED APARTMENT WITHIN A BEAUTIFUL PERIOD BUILDING LOCATED OFF THE CROMWELL RD IN THE HEART OF SOUTH KENSINGTON SW7

This lovely apartment is set over the top floor and comprises a spacious hallway leading to all rooms, a separate fitted kitchen, bright and sunny reception room with french doors opening onto a juliette balcony, a master bedroom with en-suite shower room and a generous amount of built in storage cupboards, a second bedroom which is also a double and a further shower room.

Queensbury Place is located only a 5-6 minute walk from South Kensington Station (Circle, District & Piccadilly lines)

A Waitrose supermarket is a short walk away as are local shops, restaurants, bars and coffee shops.

AVAILABLE NOW
FURNISHED

- SOUTH KENSINGTON SW7
- LOCATED OFF CROMWELL ROAD
- SEPARATE KITCHEN
- FRENCH DOORS OPENING ON TO JULIETTE BALCONY
- NEWLY REFURBISHED
- 6 MIN WALK TO SOUTH KENSINGTON STATION
- NEWLY FURNISHED TO A HIGH STANDARD
- TOP FLOOR 2 BEDROOM APARTMENT
- WAITROSE 0.3 MILES
- EN-SUITE TO MASTER BEDROOM

5 Queensberry Place, London, SW7 2DL



RECEPTION




RECEPTION




KITCHEN



RECEPTION



BEDROOM



BEDROOM

5 Queensberry Place, London, SW7 2DL



SHOWER ROOM



SHOWER ROOM



BEDROOM



SHOWER ROOM



BEDROOM



SHOWER ROOM

5 Queensberry Place, London, SW7 2DL



VIEW FROM APARTMENT



JULIETTE BALCONY



VIEW FROM APARTMENT



EXTERNAL OF BUILDING

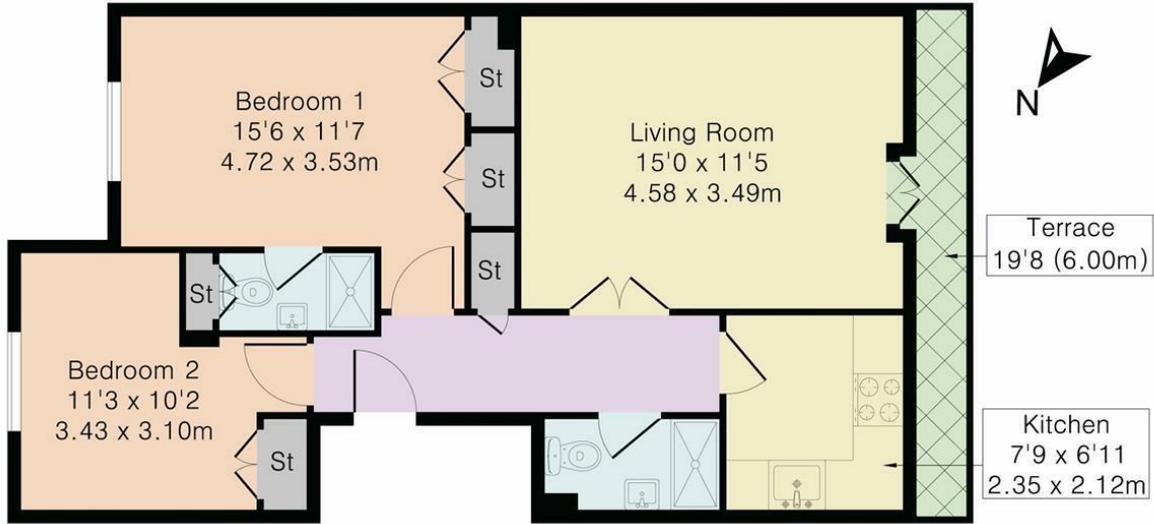


JULIETTE BALCONY



EXTERNAL OF BUILDING

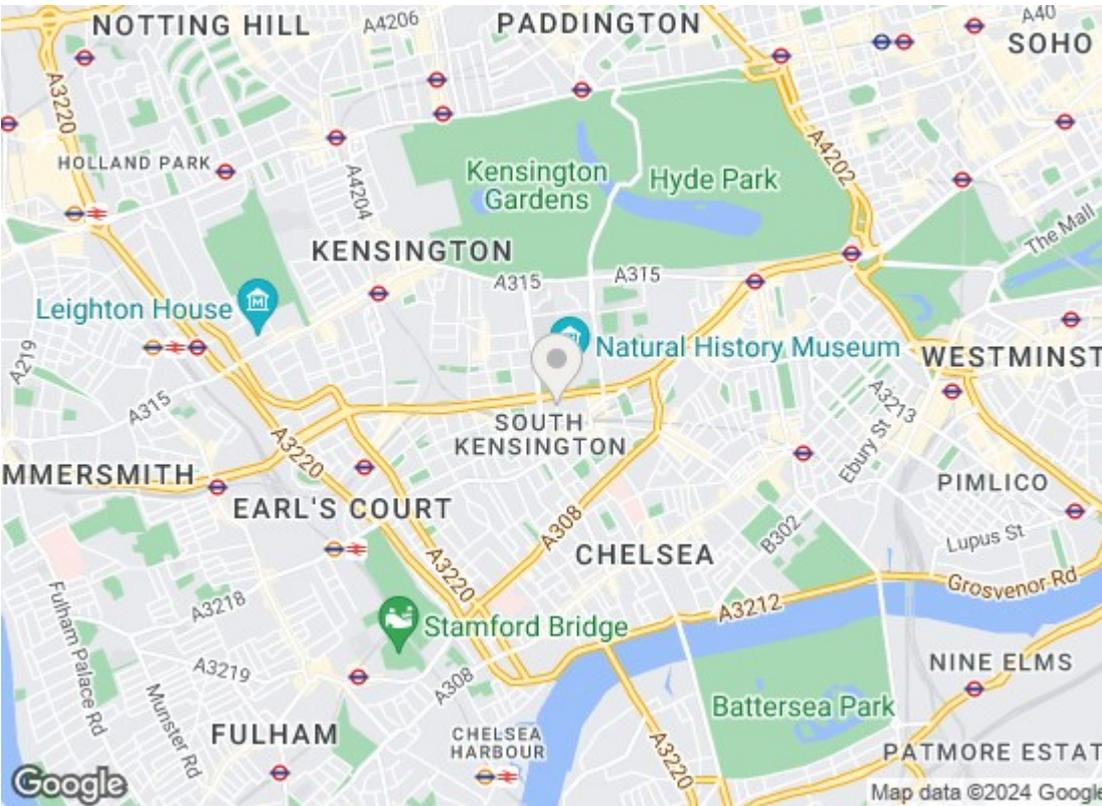
Approximate Gross Internal Area 603 sq ft – 56 sq m



Fourth Floor



Although Pink Plan Ltd ensures the highest level of accuracy, measurements of doors, windows and rooms are approximate and no responsibility is taken for error, omission or misstatement. These plans are for representation purposes only as defined by RICS code of measuring practise. No guarantee is given on total square footage of the property within this plan. The figure icon is for initial guidance only and should not be relied on as a basis of valuation.



Energy Efficiency Rating		
	Current	Potential
Very energy efficient - lower running costs		
(92 plus) A		
(81-91) B		
(69-80) C		
(55-68) D	60	65
(39-54) E		
(21-38) F		
(1-20) G		
Not energy efficient - higher running costs		
EU Directive 2002/91/EC		
Environmental Impact (CO ₂) Rating		
	Current	Potential
Very environmentally friendly - lower CO ₂ emissions		
(92 plus) A		
(81-91) B		
(69-80) C		
(55-68) D		
(39-54) E		
(21-38) F		
(1-20) G		
Not environmentally friendly - higher CO ₂ emissions		
EU Directive 2002/91/EC		

We have prepared these property particulars as a general guide to a broad description of the property. They are not intended to constitute part of an offer or contract. We have not carried out a structural survey and the services, appliances and specific fittings have not been tested. All photographs, measurements, floorplans and distances referred to are given as a guide only and should not be relied upon for the purchase of carpets or any other fixtures or fittings. Lease details, service charges and ground rent (where applicable) and council tax are given as a guide only and should be checked and confirmed by your Solicitor prior to exchange of contracts.