

A DEVELOPMENT BY INDIGOSCOTT



Abbey Wall is a new and exciting landmark development offering 66 apartments in SW19, one of south-west London's most dynamic areas. History, culture, industry and art inspire this exclusive collection, bringing cool and luxury living to this vibrant area.





A striking new landmark

On one side, a Conservation Area, complete with leafy riverside walks and a craft village. On the other, High Path's forthcoming renaissance, bringing new homes, new shops, workspaces, exhilarating green spaces and amenities. A home at Abbey Wall allows you to take advantage of it all.

Designed to provide a link between the old and the emerging, it combines medieval boundary walls with state-of-the-art modern architecture that reinterprets the local character. Buff brick and pitched roofs are inspired by the industrial setting, with striking copper-tone windows reflecting the historic copper mills and artisans the area was once home to.

This outstanding collection of 66 apartments offers an unprecedented opportunity to live an aspirational – yet achievable – lifestyle. Abbey Wall provides a range of accommodation, all with private balconies or terraces as well as access to beautifully landscaped shared roof gardens.

Disabled parking and dedicated cycle storage add to the carefully considered specification, while all apartments benefit from 3 years of paid car club membership.



Local life

Meet up with friends old and new just a short stroll from Abbey Wall at Merton Abbey Mills, where you'll discover a lively hub of entertainment, creativity, bars and culinary delights.

A tempting choice of restaurants offer a taste of world flavours and include Ban Yan Thai, Nanay Rosa, serving up delicious Filipino food, Rock Star Sushi Bar, SW19 Italian, The Belgian Brasserie, Ting 'n' Ting for Caribbean fare and Assisted by Nature with its vegan, vegetarian and pescetarian menu.


An eclectic array of independent retailers is complemented by the market every weekend, running for 26 years and once one of London's busiest.

In addition, pop up street food, the Watermill café and restaurant, Willow Bough tea room and pubs and bars including the William Morris and Merton Apprentice are just a taste of what is available locally.

A highly regarded restaurant, Wandle Pirates, serves tomahawk and lobster.













Occupying a Grade II Listed building, formerly part of the Liberty printworks, Colour House Theatre presents theatrical performances as well as being home to blues and comedy clubs.

With so much on your doorstep you'll be spoilt for choice.

mertonabbeymills.org.uk







Welcome to Wimbledon and beyond

As well as being the birthplace of tennis, Wimbledon is also the setting for the world famous tournament and one of London's last remaining urban villages. It weaves colour, community and convenience together with lush green open spaces and glittering waterways, all within easy reach of London's City and West End.







Boasting a vibrant cultural identity – including a choice of theatres, cinemas and annual fairs and events – Wimbledon has long been an aspirational destination.

Some of the UK's best schools, both private and state, are combined with unparalleled leisure facilities and local amenities to offer an ideal lifestyle for all ages.

♦ With its glossy Centre Court precinct and wide range of respected high street names, Wimbledon's bustling main shopping area is within walking distance.











Chic cafés and renowned restaurants offer cuisine from across the globe.

Browse the elegant designer stores and quirky










With the River Wandle on the doorstep, Wimbledon is also home to London's largest expanse of common land. Tennis and golf clubs abound, along with cricket, football and rugby pitches, or you could saddle up at one of the local stables and explore almost 16 miles of bridleways. In addition, Wimbledon Park Watersports Centre offers sailing and kayaking.








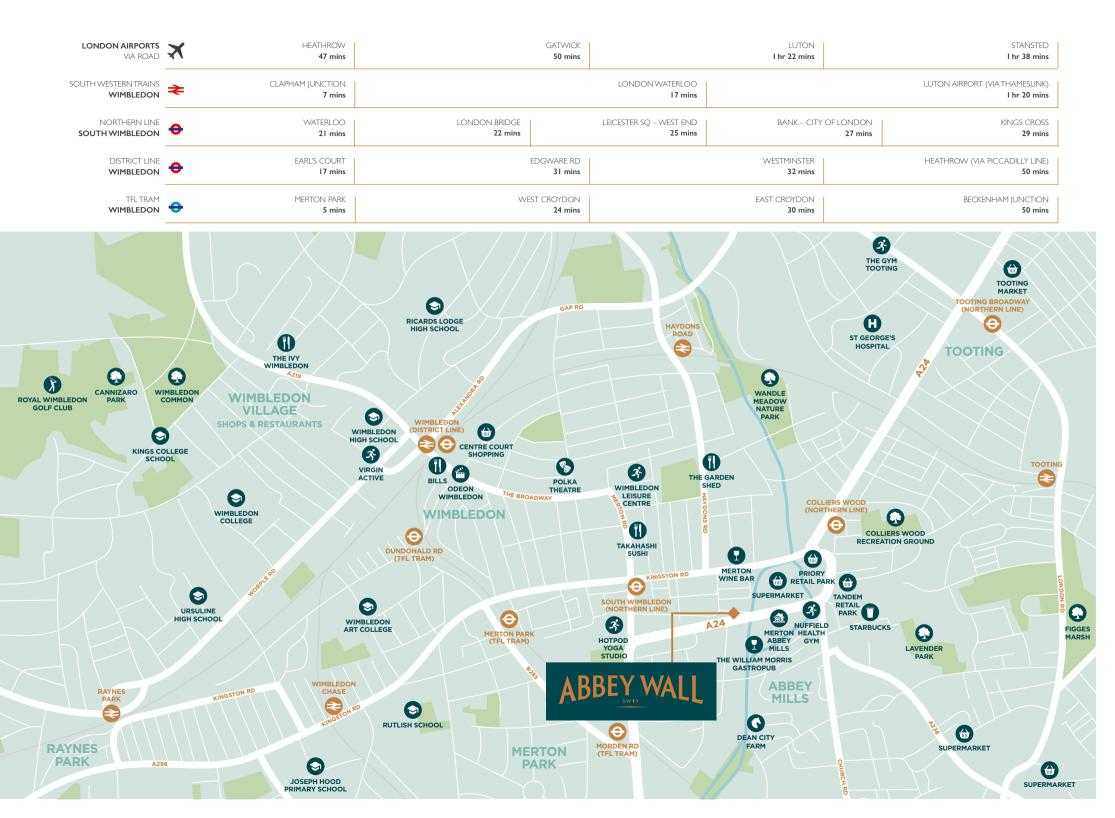
Going places

Abbey Wall is ideally located to enjoy the best of south west London and beyond: less than ten minutes away, both South Wimbledon and Colliers Wood Tube stations are on the Northern Line.









Why Abbey Wall?



Abbey Wall fuses traditional and modern design in this dynamic growth area.



IndigoScott brings attention to detail to every aspect of your new home, from stylish architecture to thoughtfully designed interiors.



An outstanding choice of shops, from High Street names to independent outlets there's something for everyone.



A fantastic array of restaurants, with gastronomic delights from all corners of the globe, awaits you in Wimbledon and beyond.



When you want to get around you can choose from mainline rail services from Wimbledon, the tube from South Wimbledon or the tram that is a 15 minute walk away.



There's no excuse not to enjoy the great outdoors with Wimbledon Common, local parks, the River Wandle and its waterside walk and cycleways at your disposal.




At Abbey Wall you can enjoy the advantage of two roof gardens, idyllic escapes from the pressures of daily life.



The area is renowned for its outstanding choice of schools in both the state and private sectors.



There's plenty to fill your free time, from leisure facilities and gyms to tennis clubs, golf, cinema, theatres and bars.



A brief history

Named after the Grade II listed medieval wall that defines the boundary of the site, Abbey Wall draws together influences from the area's rich and diverse history.




While the original Merton Abbey was one of the country's most important monastic houses in the early 12th century, the Wandle Valley has also been home to Bronze and Iron Age settlements, Roman roads and Saxon farmsteads, not to mention an Iron Railway and Britain's greatest naval hero, Admiral Lord Nelson.





Nowadays, all that remains are the foundations of the 900-year old Chapter House, yet its links to King John, Thomas Becket, Henry VIII and the origins of English law have ensured their preservation as a Scheduled Ancient Monument.



More recently, the River Wandle became renowned as the epicentre of creativity and industry. With textile works and silk throwers in the area since the 17th and 18th centuries, nearby Merton Abbey Mills welcomed the legendary artist and textile designer William Morris in 1881. In 1904 his workshops were purchased by another of the key exponents of the Arts and Crafts movement, world famous Liberty of London, where they printed the iconic fabrics that are still popular today.

William Morris was an incredible man.
 He was an artist, textile designer, poet, writer, philosopher and social activist.
 He is largely associated with Britain's Arts and Craft Movement.











Finishes

External

- Striking design, newly constructed in buff brick finish
- Two entrance doors set in large brick archways
- Double glazed copper-toned windows throughout
- Each apartment has either private outside terrace(s) or patio
- Two landscaped roof gardens for exclusive use of residents

Communal

- The two entrance doors each provide access to different lobbies of the building
- Smart visitor entry system for privacy and security
- Tiled flooring and mailboxes in each of the two entrance lobbies
- Three passenger lifts and three carpeted staircases to floors above
- Cycle storage on ground floor
- Refuse storage on ground floor
- 10 year ICW new build structural warranty
- Each apartment will benefit from three years of paid car club membership

Kitchen Finishes

- High quality, contemporary bespoke built kitchens
- Composite stone worktops and upstands
- Contemporary black brassware
- Undercupboard feature low energy lighting
- Integrated extraction above hob
- Integrated appliances to include flush induction hob, fridge freezer, integrated washer dryer, combination fan assisted oven and integrated dishwasher
- High quality oak plank engineered flooring

Family Bathroom

- Bath with wall mounted thermostatic shower over and glass shower screen
- Wall mounted toilets
- Large panel mirrors
- Comfortable storage with built in vanities
- Heated towel rails
- Porcelain tiling to floors, and to part walls
- Painted finish to other walls
- Black finish brassware

Shower Room

- Fully equipped with wall mounted thermostatic showers
- Wall mounted toilets
- Large panel mirrors
- Comfortable storage with built in cupboards or vanities
- Heated towel rails
- Porcelain tiling to floors, and to part walls
- Painted finish to other walls
- Black finish brassware
- Shaver socket

Bedroom Finishes

- Built in wardrobe to master bedroom
- Soft carpet underfoot
- Some apartments have double glazed doors to private terrace from bedrooms (see plans)



Computer generated illustrations and interior images are indicative only







General Information

- Double glazed doors to private terraces
- White painted walls
- Contrasting painted flush doors, skirtings and archetraves
- Black ironmongery
- Oak flooring to kitchen, living and hallways, carpet to bedrooms, tiles to bathrooms

Heat and Light

- Gas boiler, providing underfloor heating and hot water
- Mains operated smoke and heat detectors for your safety
- Recessed downlighters to kitchen, living room, hallway, bathroom
- Pendant lights to bedroom
- Dimming controls to kitchen and living areas
- Black light switches
- Black electrical sockets

Communication

- Living areas have terrestrial aerial and DAB radio, as well as provision for Sky
- Master bedrooms wired for terrestrial TV and can also access wireless Sky if required
- BT point provided
- Purchaser to arrange connections with service providers

Sustainability is at the heart of Abbey Wall

Fundamental to IndigoScott's ethos, sustainability has been woven into the fabric of Abbey Wall. Our approach ensures that the development benefits not just those that choose to make their home here but the wider community too, now and in the future.

Energy efficiency

Optimal construction techniques ensure that Abbey Wall exceeds national energy efficient standards, resulting in reduced fuel bills and low carbon emissions. To meet these criteria each apartment is fitted with gas saver boilers, energy efficient appliances, high levels of insulation, low energy lighting and double glazing. As a result of thermal efficiency target EPCs are all B.

Renewable technology

Optimising the available roof area, photovoltaic panels provide electrical power for common parts lighting, lifts and plant alarms.

Reduced CO² emissions

In line with Merton Core Planning Strategy the design and construction of Abbey Wall reduces CO² emissions, outperforming national CO² standards by 35%.

Mechanical Ventilation with Heat Recovery


Each apartment has its own MVHR system, a continuous source of ventilation that extracts stale, moisture-laden air and resupplies fresh, filtered air back in, resulting in a year-round condensation free environment. The system offers substantial savings on heating bills compared to using normal bathroom and kitchen extractor fans or from opening windows for ventilation.

Sustainable travel

Each purchaser at Abbey Wall will enjoy 3 year paid-for membership of a local car sharing club, renewable at their discretion after the initial period — please ask our sales advisors for full details.

Facilitating sustainable, healthy transport for work or leisure, secure cycle storage is provided on the ground floor. Conveniently, Abbey Wall is immediately adjacent to the Wandle Trail, taking you to Croydon, while cycle route CS7 links Colliers Wood with the City of London.

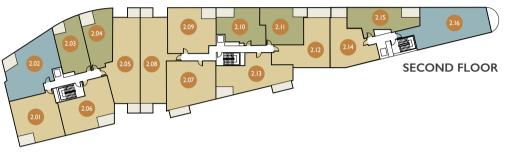
Residents also have easy pedestrian access to bus, tube and tram networks.

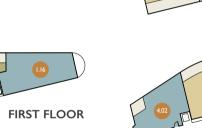


Development layout

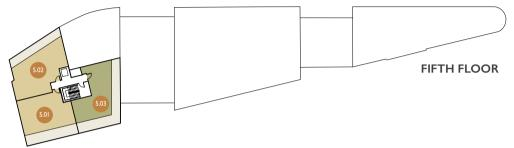


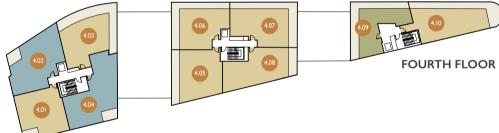
Key plans













APARTMENT APARTMENT APARTMENT

APARTMENT



Apartment 0.01

WEST ENTRANCE – **GROUND FLOOR**

Kitchen / Living / Dining 6.67m × 3.94m

21'10"×12'11"

Bedroom I

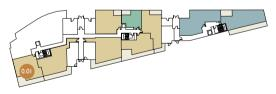
 $3.92m \times 3.32m$ $12'10'' \times 10'10''$

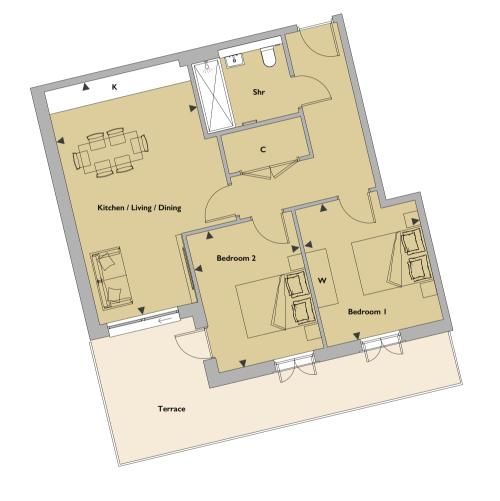
Bedroom 2

Floor area

70 sqm 750 sqft

GROUND FLOOR









WEST ENTRANCE – **GROUND FLOOR**

Apartment 0.02

Kitchen / Living / Dining

9.29m × 5.94m 30'6'' × 19'5''

Bedroom I

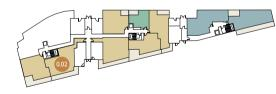
Bedroom 2

 $3.32m \times 2.78m$ $10'10'' \times 9'1''$

Floor area

89 sqm 958 sqft

GROUND FLOOR







From time to time it is necessary for us to make architectural changes, all layouts are indicative only. Please consult the Sales Advisor for specific room dimensions and internal layouts. This information is for guidance only and does not form any part of any contract or constitute a warranty.

WEST ENTRANCE – **GROUND FLOOR**

Apartment 0.03

Kitchen / Living / Dining

9.38m × 4.57m 30'9" × 15'0"

Bedroom I

 $5.29 \text{m} \times 2.75 \text{m}$ $17'4'' \times 9'0''$

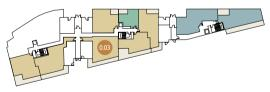
Bedroom 2

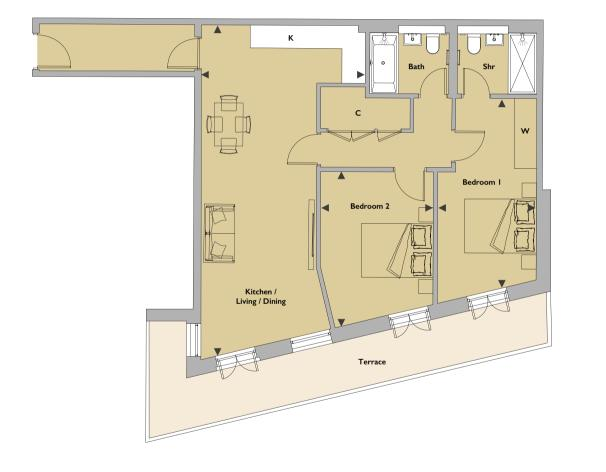
 $4.37m \times 3.13m$ $14'4'' \times 10'3''$

Floor area

82 sqm 883 sqft

GROUND FLOOR





K - Kitchen C - Cupboard W - Wardrobe Shr - Shower room Bath - Bathroom



WEST ENTRANCE – **GROUND FLOOR**

Apartment 0.04

Kitchen 4.25m × 2.22m

Living / Dining

4.74m × 3.20m 15'6" × 10'6"

Bedroom I

 $4.0 \, \text{lm} \times 3.17 \, \text{m}$ $13'1'' \times 10'4$

Bedroom 2

Floor area

71 sqm 764 sqft

GROUND FLOOR







WEST ENTRANCE – **GROUND FLOOR**

Apartment 0.05

Kitchen / Dining / Living / Bedroom

7.64m × 4.18m 25'0" × 13'8"

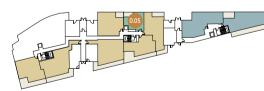
Floor area

37 sqm 398 sqft





GROUND FLOOR



K - Kitchen C - Cupboard W - Wardrobe Shr - Shower room Bath - Bathroom

WEST ENTRANCE – **GROUND FLOOR**

Apartment 0.06

Kitchen / Living / Dining

5.40m × 5.16m 17'8" × 16'11"

Bedroom I

5.87m × 3.04m 19'3" × 9'11"

Bedroom 2

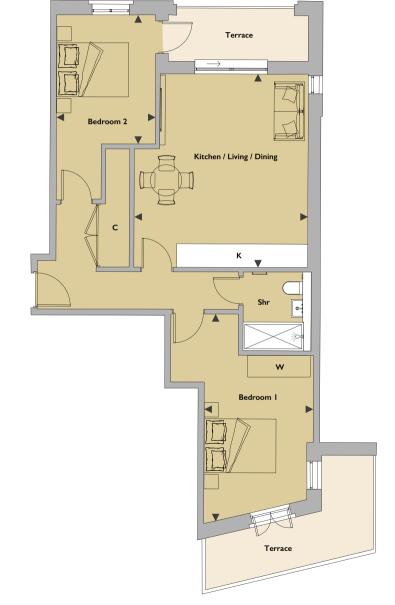
 $3.6 \, \text{lm} \times 2.76 \, \text{m}$ $11'10'' \times 9'0''$

Floor area

71 sqm 764 sqft

GROUND FLOOR





K - Kitchen C - Cupboard W - Wardrobe Shr - Shower room Bath - Bathroom

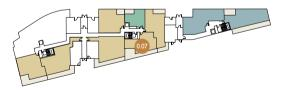
From time to time it is necessary for us to make architectural changes, all layouts are indicative only. Please consult the Sales Advisor for specific room dimensions and internal layouts. This information is for guidance only and does not form any part of any contract or constitute a warranty.

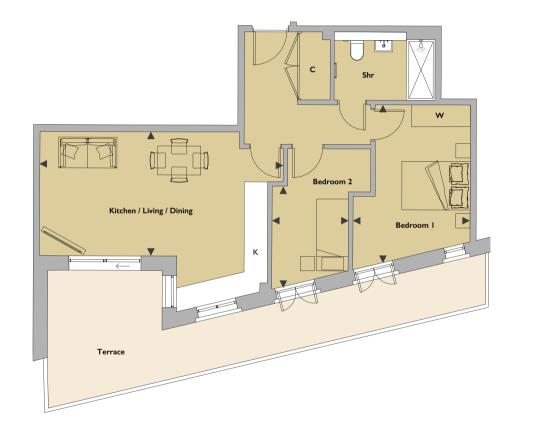
WEST ENTRANCE – **GROUND FLOOR**

Apartment 0.07

Kitchen / Living / Dining 6.76m × 3.46m	22'2''× 11'4''
Bedroom I 4.16m × 3.27m	13'7''×10'8''
Bedroom 2 2.90m × 2.15m	9'6'' × 7'0''
Floor area 61 sqm	657 sqft

GROUND FLOOR





K - Kitchen C - Cupboard W - Wardrobe Shr - Shower room Bath - Bathroom



EAST ENTRANCE – **GROUND FLOOR**

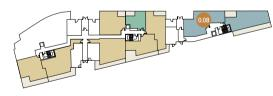
Apartment 0.08

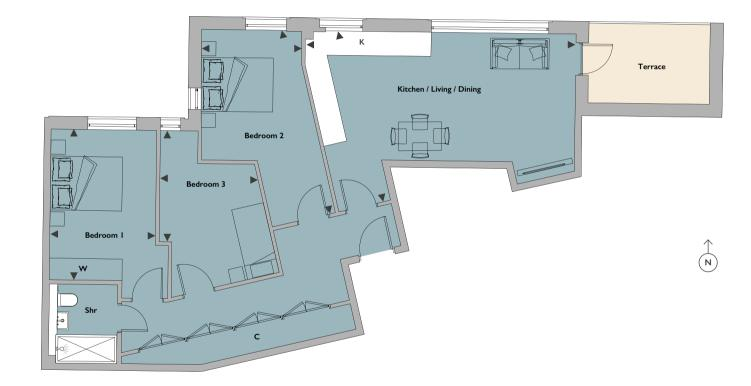
Kitchen / Living / Dining 7.54m × 4.82m	24'8" × 15'9"
Bedroom I 4.20m × 2.94m	13'9'' × 9'7''
Bedroom 2 5.20m × 2.79m	17'0''×9'1''
Bedroom 3 3.10m × 2.62m	10'2'' × 8'7''

GROUND FLOOR

Floor area

90 sqm





EAST ENTRANCE – **GROUND FLOOR**

Apartment 0.09

•	(P 41)	CITIOITE	0.07

Kitchen / Living / Dining
7.34m × 5.59m

24'1" × 18'4"

Bedroom 1
3.80m × 3.52m

12'5" × 11'6"

Bedroom 2
4.72m × 3.25m

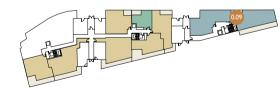
15'5" × 10'8"

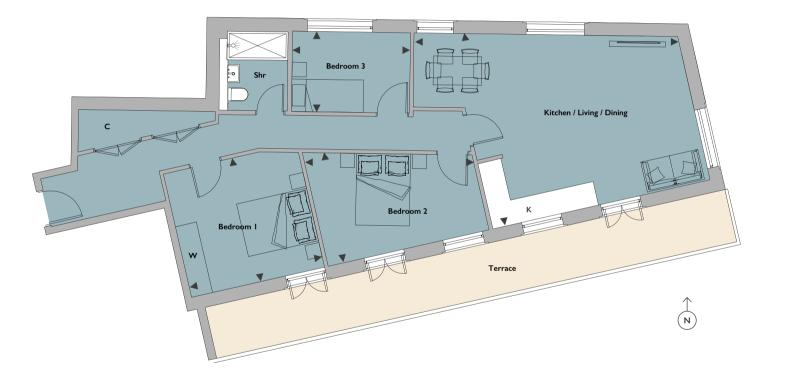
Bedroom 3
3.28m × 2.21m

10'9" × 7'3"

GROUND FLOOR

89 sqm





K - Kitchen C - Cupboard W - Wardrobe Shr - Shower room Bath - Bathroom

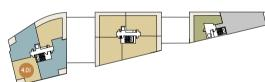
969 sqft

958 sqft

WEST ENTRANCE – **FIRST, SECOND & FOURTH FLOORS**

Apartments 1.01, 2.01, 4.01

FOURTH FLOOR



SECOND FLOOR



FIRST FLOOR





From time to time it is necessary for us to make architectural changes, all layouts are indicative only. Please consult the Sales Advisor for specific room dimensions and internal layouts. This information is for guidance only and does not form any part of any contract or constitute a warranty.



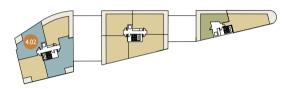


Kitchen / Living / Dining	
$6.70 \times 4.42 \text{m}$	22'0''× 14'6''
Bedroom I	
5.70m × 2.75m	18'8'' × 9'0''
Bedroom 2	
5.70m × 2.86m	18'8'' × 9'4''
Floor area	
69 sqm	743 sqft

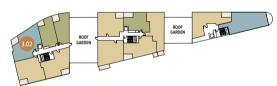


Apartments 1.02, 2.02, 3.02, 4.02

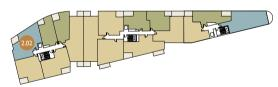
FOURTH FLOOR



HIRD FLOOR



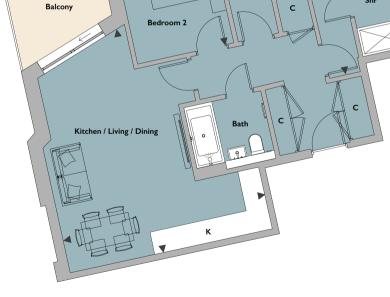
COND FLOOR



ST FLOOR



K - Kitchen C - Cupboard W - Wardrobe Shr - Shower room Bath - Bathroom



From time to time it is necessary for us to make architectural changes, all layouts are indicative only. Please consult the Sales Advisor for specific room dimensions and internal layouts. This information is for guidance only and does not form any part of any contract or constitute a warranty.



21'5" × 18'5"

23'0'' × 9'0''

15'1'' × 9'2''

Kitchen / Living / Dining 6.53m × 5.62m Bedroom I 7.02m × 2.76m Bedroom 2 4.61m × 2.80m Bedroom 3

4.12m × 2.01m 13'6" × 6'7"

Floor area85 sqm 910 sqft

WEST ENTRANCE – FIRST & SECOND FLOORS

Apartments I.03, 2.03

Kitchen / Living / Dining

8.85m × 2.87m 29'0" × 9'5"

Bedroom

 $5.61 \text{m} \times 2.79 \text{m}$ $18'5'' \times 9'2''$

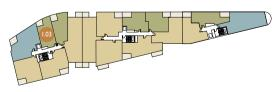
Floor area

53 sqm 570 sqft

SECOND FLOOR

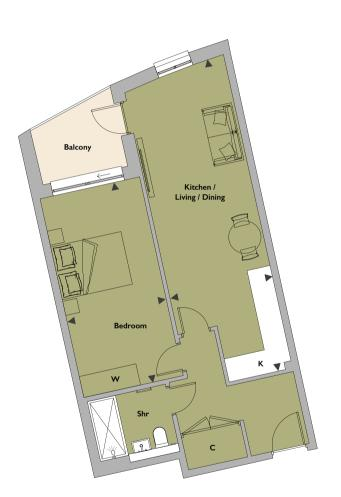


FIRST FLOOR



K - Kitchen C - Cupboard W - Wardrobe Shr - Shower room Bath - Bathroom

From time to time it is necessary for us to make architectural changes, all layouts are indicative only. Please consult the Sales Advisor for specific room dimensions and internal layouts. This information is for guidance only and does not form any part of any contract or constitute a warranty.



WEST ENTRANCE – FIRST & SECOND FLOORS

Apartments I.04, 2.04

Kitchen / Living / Dining

7.90m x 2.83m 25'11" x 9'3"

Bedroom

 $4.22m \times 2.98m$

13'10'' × 9'9''

538 sqft

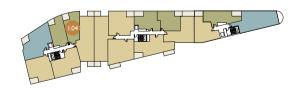
Floor area

50 sqm

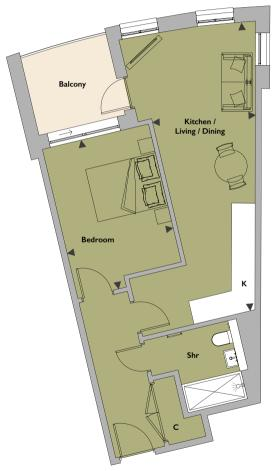
SECOND FLOOR



FIRST FLOOR



K - Kitchen C - Cupboard W - Wardrobe Shr - Shower room Bath - Bathroom





WEST ENTRANCE – FIRST & SECOND FLOORS

Apartments 1.05, 2.05

Kitchen / Living / Dining

 $6.38 \text{m} \times 5.33 \text{m}$ 20'11''×17'6''

Bedroom I

 $7.53 \text{m} \times 2.75 \text{m}$ 24'8'' × 9'0''

Bedroom 2

14'9'' × 9'4'' $4.5 \, \text{Im} \times 2.85 \text{m}$

Floor area

93 sqm 1001 sqft

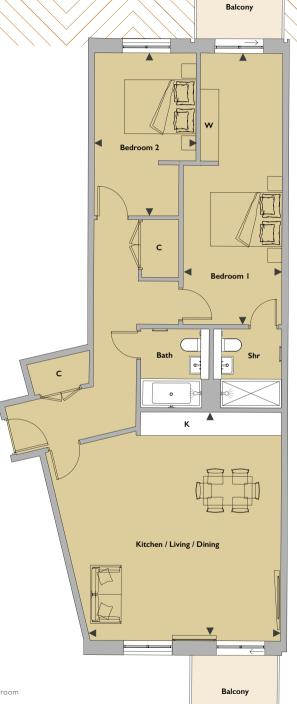
SECOND FLOOR





K - Kitchen C - Cupboard W - Wardrobe Shr - Shower room Bath - Bathroom

From time to time it is necessary for us to make architectural changes, all layouts are indicative only. Please consult the Sales Advisor for specific room dimensions and internal layouts. This information is for guidance only and does not form any part of any contract or constitute a warranty.



WEST ENTRANCE – FIRST & SECOND FLOORS

Apartments I.06, 2.06

Kitchen / Living / Dining

 $7.22m \times 3.39m$ 23'8''×11'1''

Bedroom I

 $4.87m \times 3.53m$ 15'11"×11'7"

Bedroom 2

 $4.87m \times 3.51m$ 15'11"×11'6"

Floor area

775 sqft 72 sqm

SECOND FLOOR





K - Kitchen C - Cupboard W - Wardrobe Shr - Shower room Bath - Bathroom







WEST ENTRANCE – **FIRST, SECOND & THIRD FLOORS**

Apartments 1.07, 2.07, 3.06

THIRD FLOOR



SECOND FLOOR

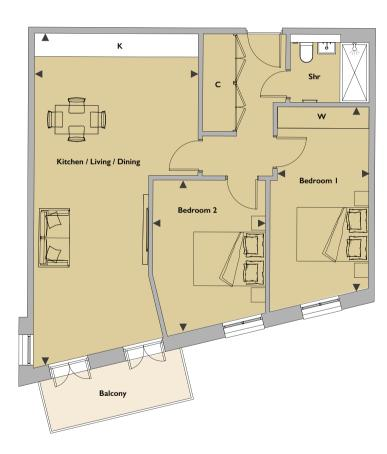


FIRST FLOOR



K - Kitchen C - Cupboard W - Wardrobe Shr - Shower room Bath - Bathroom

From time to time it is necessary for us to make architectural changes, all layouts are indicative only. Please consult the Sales Advisor for specific room dimensions and internal layouts. This information is for guidance only and does not form any part of any contract or constitute a warranty.





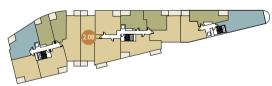
Kitchen / Living / Dining 9.34m × 4.52m	30'7''×14'10''
Bedroom I 5.07m × 2.56m	16'7'' × 8'5''
Bedroom 2 4.37m × 3.13m	14'4''×10'3''
Floor area 76 sqm	818 sqft

WEST ENTRANCE – FIRST & SECOND FLOORS

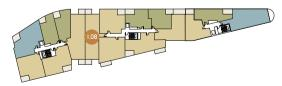
Apartments 1.08, 2.08

Kitchen / Living / Dining $6.38m \times 5.30m$	20'11''×17'4''
Bedroom I 7.53m × 2.75m	24'8" × 9'0"
Bedroom 2 4.5 l m × 2.87m	14'9'' × 9'5''
Floor area 90 sqm	969 sqft

SECOND FLOOR



ST FLOOR



\boldsymbol{K} - Kitchen $\,\boldsymbol{C}$ - Cupboard $\,\boldsymbol{W}$ - Wardrobe $\,\boldsymbol{Shr}$ - Shower room $\,\boldsymbol{Bath}$ - Bathroom



WEST ENTRANCE – FIRST & SECOND & THIRD FLOORS

Apartments 1.09, 2.09, 3.07

THIRD FLOOR



SECOND FLOOR



FIRST FLOOR



Bedroom 2

W

Kitchen / Living / Dining

C

Kitchen / Living / Dining

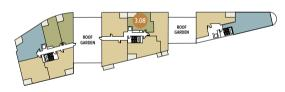
Floor area

70 sqm 753 sqft

WEST ENTRANCE – FIRST & SECOND & THIRD FLOORS

Apartments 1.10, 2.10, 3.08

THIRD FLOOR



SECOND FLOOR



ST FLOOR



\boldsymbol{K} - Kitchen $\,\boldsymbol{C}$ - Cupboard $\,\boldsymbol{W}$ - Wardrobe $\,\boldsymbol{Shr}$ - Shower room $\,\boldsymbol{Bath}$ - Bathroom

From time to time it is necessary for us to make architectural changes, all layouts are indicative only. Please consult the Sales Advisor for specific room dimensions and internal layouts. This information is for guidance only and does not form any part of any contract or constitute a warranty.





20'7" × 18'7"

Kitchen / Living / Dining 6.28m × 5.67m

om.

Bedroom

Floor area

50 sqm 538 sqft





WEST ENTRANCE – FIRST & SECOND FLOORS

Apartments I.II, 2.II

Kitchen / Living / Dining

6.96m × 5.12m 22'10" × 16'10"

Bedroom

 $3.77m \times 3.45m$ $12'4'' \times 11'4''$

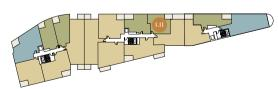
Floor area

50 sqm 538 sqft

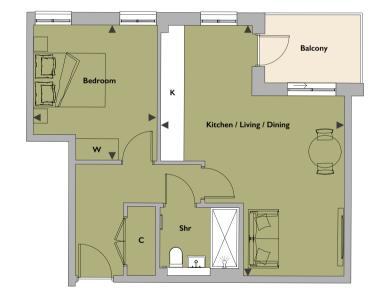
SECOND FLOOR



FIRST FLOOR



K - Kitchen C - Cupboard W - Wardrobe Shr - Shower room Bath - Bathroom





WEST ENTRANCE – FIRST & SECOND FLOORS

Apartments 1.12, 2.12

 Kitchen / Living / Dining

 5.11m × 4.87m
 16'9" × 16'0"

 Bedroom I

 4.55m × 3.00m
 14'11" × 9'10"

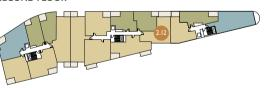
Bedroom 2 4.8 l m × 3.00 m

Im x 3.00m 15'9" x 9'10"

Floor area

70 sqm 753 sqft

SECOND FLOOR



FIRST FLOOR









WEST ENTRANCE – FIRST & SECOND FLOORS

Apartments 1.13, 2.13

 Kitchen / Living / Dining

 6.77m × 5.14m
 22'3" × 16'10"

 Bedroom I

 5.68m × 4.65m
 18'7" × 15'3"

 Bedroom 2

 3.42m × 3.16m
 11'2" × 10'4"

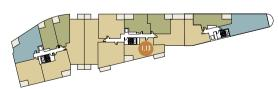
Floor area

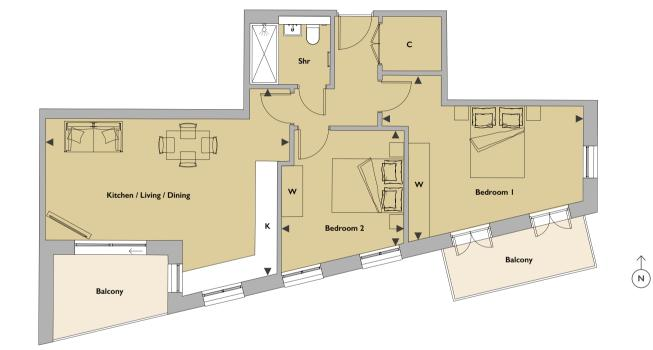
70 sqm 753 sqft

SECOND FLOOR



FIRST FLOOR





EAST ENTRANCE – **FIRST & SECOND FLOORS**

Apartments 1.14, 2.14

 Kitchen / Living / Dining

 6.05 x 5.45m
 19'10" x 17'10"

 Bedroom I

 4.35m x 2.75m
 14'3" x 9'0"

 Bedroom 2

 3.08m x 2.95m
 10'1" x 9'8"

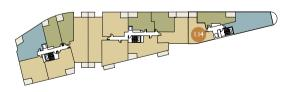
 Floor area

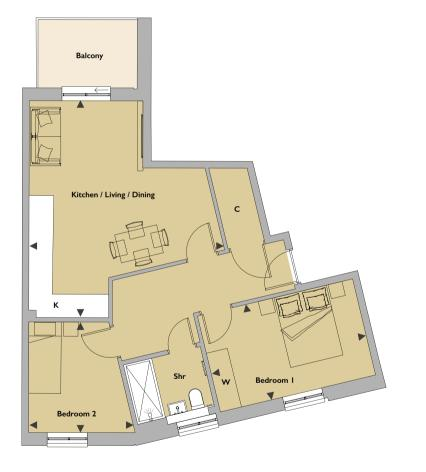
 60 sqm
 646 sqft

SECOND FLOOR



FIRST FLOOR







From time to time it is necessary for us to make architectural changes, all layouts are indicative only. Please consult the Sales Advisor for specific room dimensions and internal layouts. This information is for guidance only and does not form any part of any contract or constitute a warranty.

K - Kitchen C - Cupboard W - Wardrobe Shr - Shower room Bath - Bathroom

EAST ENTRANCE – **FIRST & SECOND FLOORS**

Apartments 1.15, 2.15

Kitchen / Living / Dining

8.0 lm × 3.87m 26'3" × 12'8"

Bedroom

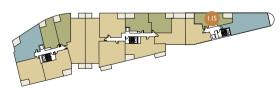
Floor area

50 sqm 538 sqft

SECOND FLOOR



FIRST FLOOR



K - Kitchen C - Cupboard W - Wardrobe Shr - Shower room Bath - Bathroom

From time to time it is necessary for us to make architectural changes, all layouts are indicative only. Please consult the Sales Advisor for specific room dimensions and internal layouts. This information is for guidance only and does not form any part of any contract or constitute a warranty.





EAST ENTRANCE - FIRST & SECOND & THIRD FLOORS

Apartments 1.16, 2.16, 3.12



WEST ENTRANCE – THIRD FLOOR

Apartment 3.01

Kitchen / Living / Dining

6.70m × 3.87m 22'0" × 12'8"

Bedroom I

 $4.13m \times 3.33m$ $13'6" \times 10'11"$

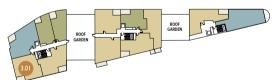
Bedroom 2

4.13m x 2.88m 13'6" x 9'5"

Floor area

71 sqm 761 sqft

THIRD FLOOR







WEST ENTRANCE – THIRD FLOOR

Apartment 3.03

Kitchen / Living / Dining

8.69m × 3.40m 28'6" × 11'2"

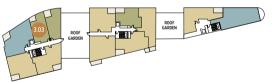
Bedroom

5.61m × 2.81m 18'5" × 9'2"

Floor area

53 sqm 570 sqft

THIRD FLOOR







K - Kitchen C - Cupboard W - Wardrobe Shr - Shower room Bath - Bathroom

WEST ENTRANCE – THIRD FLOOR

Apartment 3.04

Kitchen / Living / Dining

8.02m × 2.86m 26'4" × 9'5"

Bedroom

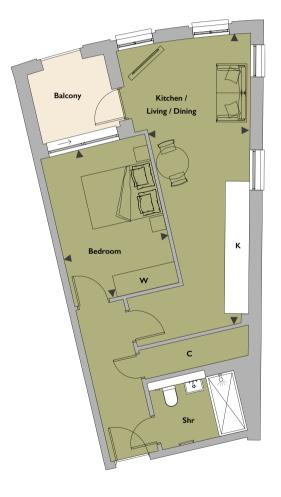
4.25m × 2.98m | 13'11" × 9'9"

Floor area

5 | sqm 549 sqft

THIRD FLOOR







WEST ENTRANCE – THIRD FLOOR

Apartment 3.05

Kitchen / Living / Dining 7.43m × 4.25m 24'5" × 13'11"

Bedroom I

5.29m × 3.00m 17'4" × 9'11"

Bedroom 2

 $5.29 \text{m} \times 2.75 \text{m}$ $17'4'' \times 9'0''$

Floor area

74 sqm 797 sqft

THIRD FLOOR







K - Kitchen C - Cupboard W - Wardrobe Shr - Shower room Bath - Bathroom

WEST ENTRANCE – THIRD FLOOR

Apartment 3.09

Kitchen / Living / Dining

8.10m × 3.79m 26'7'' × 12'5''

Bedroom I

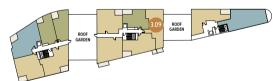
Bedroom 2

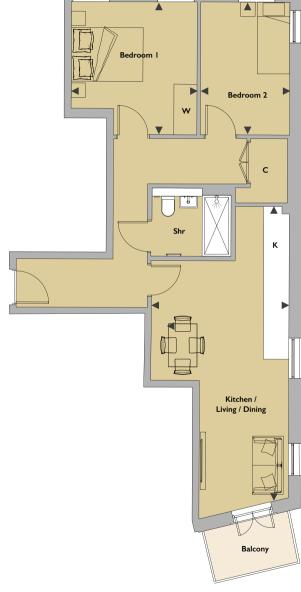
 $3.69 \text{m} \times 2.48 \text{m}$ $12'1'' \times 8'2''$

Floor area

65 sqm 700 sqft

THIRD FLOOR







From time to time it is necessary for us to make architectural changes, all layouts are indicative only. Please consult the Sales Advisor for specific room dimensions and internal layouts. This information is for guidance only and does not form any part of any contract or constitute a warranty.



WEST ENTRANCE – THIRD FLOOR

Apartment 3.10

Kitchen / Living / Dining
5.55m × 3.46m

Bedroom I
3.71m × 2.92m

12'2" × 9'7"

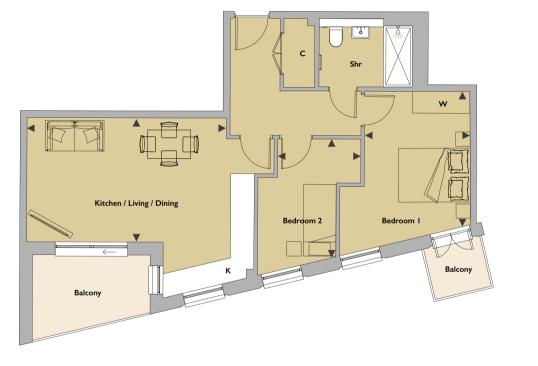
Bedroom 2
3.27m × 2.32m

10'9" × 7'7"

Floor area
62 sqm
667 sqft

THIRD FLOOR





K - Kitchen C - Cupboard W - Wardrobe Shr - Shower room Bath - Bathroom

EAST ENTRANCE - THIRD FLOOR

Apartment 3.11

Kitchen / Living / Dining

10.86m × 3.77m 35'7'' × 12'4''

Bedroom I

 $3.78m \times 3.59m$ $12'5'' \times 11'9''$

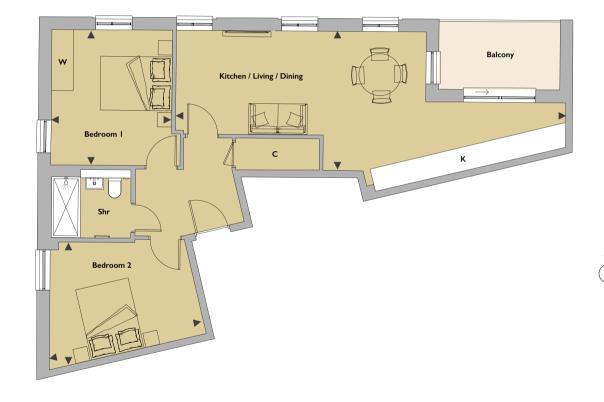
Bedroom 2

Floor area

70 sqm 753 sqft

THIRD FLOOR





WEST ENTRANCE – FOURTH FLOOR

Apartment 4.03

Kitchen / Living / Dining 7.03m × 4.36m

 $m \times 4.36m$ 23'1" × 14'4"

Bedroom I

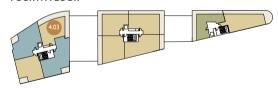
5.13m × 2.70m 16'10" × 8'10"

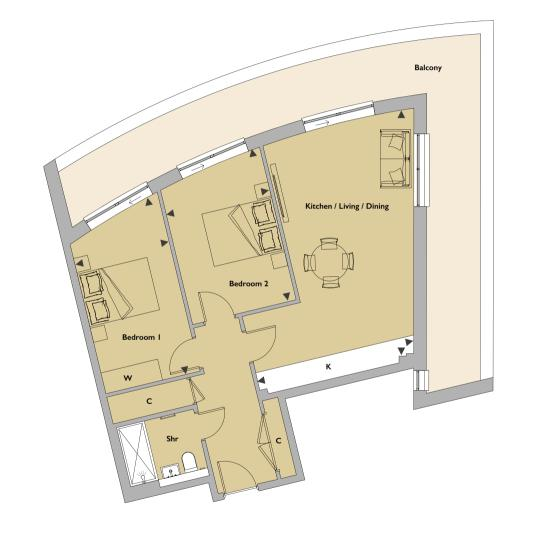
Bedroom 2

Floor area

70 sqm 753 sqft

FOURTH FLOOR









WEST ENTRANCE – FOURTH FLOOR

Apartment 4.04

Kitchen / Living / Dining

7.42m × 4.32m 24'4" × 14'2"

Bedroom I

5.18m × 3.40m 17'0" × 11'2"

Bedroom 2

5.18m × 3.19m 17'0" × 10'6"

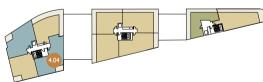
Bedroom 3

3.67m × 2.44m | 12'0" × 8'0"

Floor area

94 sqm 1012 sqft

FOURTH FLOOR







WEST ENTRANCE – FOURTH FLOOR

Apartment 4.05

Kitchen / Living / Dining 6.34m × 4.69m 20'10" × 15'5"

Bedroom I

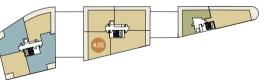
 $5.18m \times 3.32m$ $17'0'' \times 10'11''$

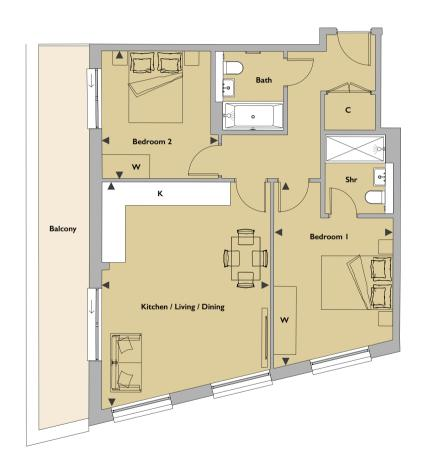
Bedroom 2

Floor area

72 sqm 775 sqft

FOURTH FLOOR







K - Kitchen C - Cupboard W - Wardrobe Shr - Shower room Bath - Bathroom

WEST ENTRANCE – FOURTH FLOOR

Apartment 4.06

Kitchen / Living / Dining

Bedroom I

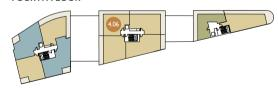
Bedroom 2

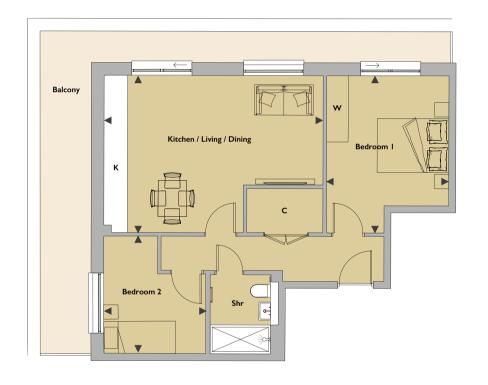
 $3.27m \times 2.84m$ $10'9'' \times 9'4''$

Floor area

61 sqm 658 sqft

FOURTH FLOOR





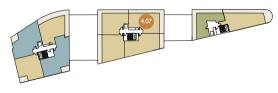


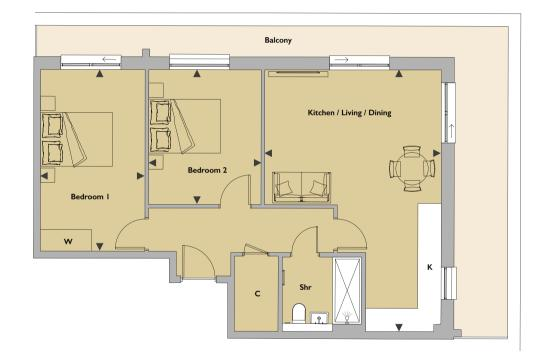
WEST ENTRANCE – FOURTH FLOOR

Apartment 4.07

23' "× 6'3"
16'7'' × 9'3''
12'4''× 10'3''
743 saft

FOURTH FLOOR







WEST ENTRANCE – FOURTH FLOOR

Apartment 4.08

Kitchen / Living / Dining

5.69m × 5.39m 18'8" × 17'8"

Bedroom I

5.66m × 2.81m 18'7'' × 9'3''

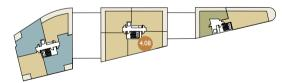
Bedroom 2

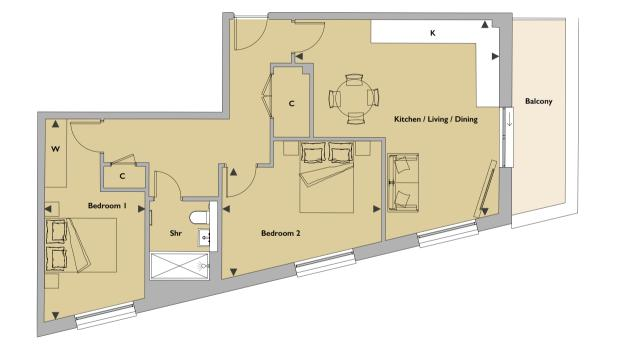
4.45m × 3.16m 14'7" × 10'4"

Floor area

73 sqm 786 sqft

FOURTH FLOOR





EAST ENTRANCE – FOURTH FLOOR

Apartment 4.09

Kitchen / Living / Dining

9.75m × 2.62m 32'0'' × 8'7''

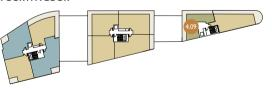
Bedroom

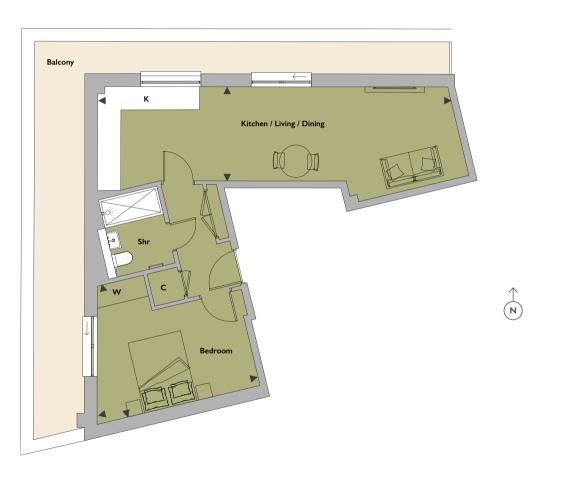
 $4.57m \times 2.69m$ $15'0'' \times 8'10''$

Floor area

51 sqm 549 sqft

FOURTH FLOOR





K - Kitchen C - Cupboard W - Wardrobe Shr - Shower room Bath - Bathroom

EAST ENTRANCE – FOURTH FLOOR

Apartment 4.10

 Kitchen / Living / Dining

 6.65m x 4.75m
 21'10" x 15'7"

 Bedroom I
 12'5" x 11'0"

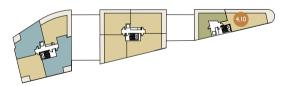
 Bedroom 2
 12'1" x 10'3"

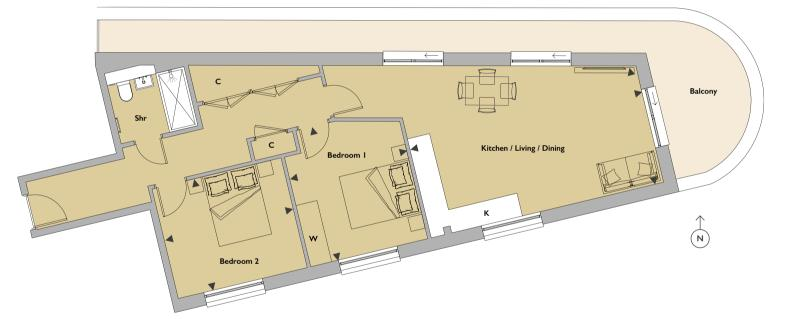
 3.69m x 3.13m
 12'1" x 10'3"



Floor area

75 sqm





WEST ENTRANCE – **FIFTH FLOOR**

Apartment 5.01

 Kitchen / Living / Dining

 6.67m × 4.20m
 21'11" × 13'9"

 Bedroom I

 4.44m × 2.78m
 14'7" × 9'1"

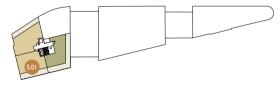
 Bedroom 2

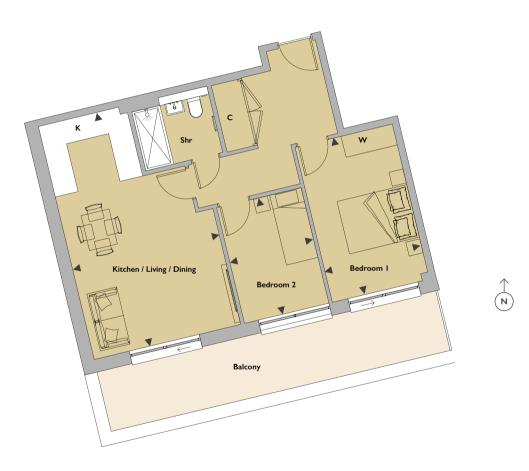
 3.32m × 2.41m
 10'11" × 7'11"

 Floor area

 61 sqm
 661 sqft

FIFTH FLOOR





K - Kitchen C - Cupboard W - Wardrobe Shr - Shower room Bath - Bathroom

807 sqft

WEST ENTRANCE – **FIFTH FLOOR**

Apartment 5.02

Kitchen / Living / Dining

7.30m × 3.39m 23'11" × 11'1"

Bedroom I

5.7 lm × 3.0 lm 18'9" × 9'11"

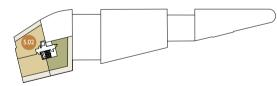
Bedroom 2

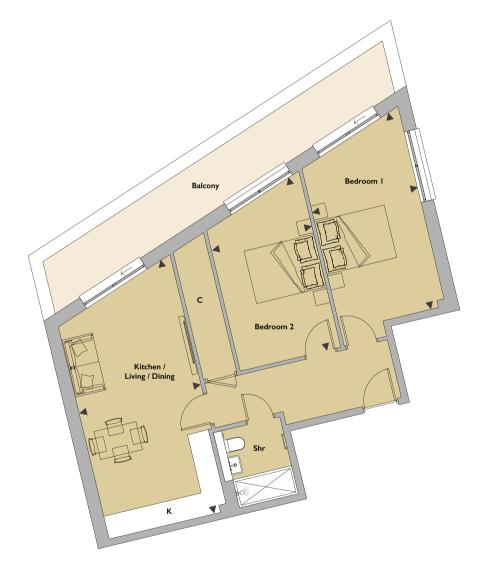
 $5.04 \text{m} \times 2.88 \text{m}$ $16'6'' \times 9'5''$

Floor area

70 sqm 757 sqft

FIFTH FLOOR







Apartment 5.03

Kitchen / Living / Dining

7.8 lm × 4.33m 25'7" × 14'2"

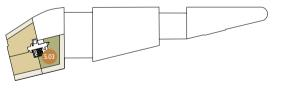
Bedroom

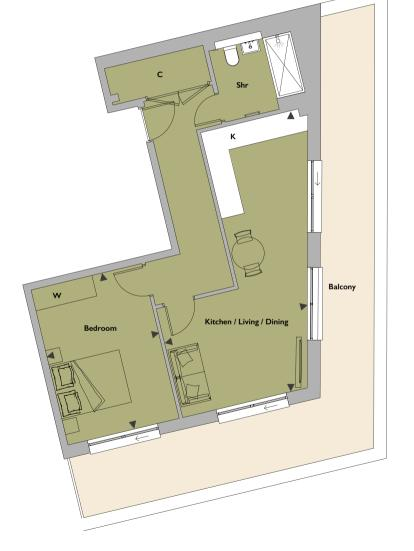
 $4.44m \times 3.16m$ $14'7'' \times 10'4''$

Floor area

57 sqm 614 sqft

FIFTH FLOOR







From time to time it is necessary for us to make architectural changes, all layouts are indicative only. Please consult the Sales Advisor for specific room dimensions and internal layouts. This information is for guidance only and does not form any part of any contract or constitute a warranty.

K - Kitchen C - Cupboard W - Wardrobe Shr - Shower room Bath - Bathroom



IndigoScott

IndigoScott is a privately owned developer of beautiful homes. We have been exercising our property passion for over 20 years, and in that time have delivered in excess of £170m worth of homes to the London market.

We are based in Wimbledon Village and have exceptional knowledge of the local area. We focus on evaluating each new site individually with creative design solutions and this is reflected in the unique and striking nature of Abbey Wall.

We don't just aim to build property, we aim to create beautiful homes for discerning buyers.

For more information about us, our portfolio or our exciting new developments, you can learn more at:

indigoScott.com











5a Lancaster Road London SW19 5DA T: 020 8772 0747 E: info@indigoscott.com indigoscott.com



Paper used for this brochure is from FSC certifiably renewable sources. To reduce our carbon footprint we have also made a donation to World Land Trust who undertake conservation of the world's threatened habitats.





Artist's perspectives, plans and diagrams used in this brochure are intended to be a general guide to the appearance of the development. All room dimensions are subject to change. Kitchen layouts are indicative only. Please consult the Sales Advisor for room dimensions and kitchen layouts. From time to time it is necessary for us to make architectural changes therefore prospective buyers should check the latest plans with our sales representative. Due to our policy of continual improvement we reserve the right to vary the specification as and when it may become necessary. Whilst all statements contained within this brochure are believed to be correct, they are not to be regarded as statements or representations of fact and neither the Agents nor their clients guarantee their accuracy. The statements are not intended to form any part of an offer or a contract.

Designed and produced by **kbamarketing.co.uk** September 2022





