

Church View, Brereton, Rugeley, WS15 1DZ

£150,000 🖺 2 🖺 1 🚍 1






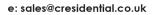
































NO UPWARD CHAIN

POPULAR SOUGHT AFTER AREA

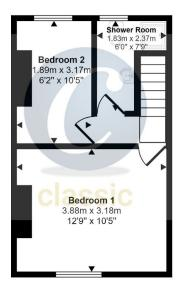
- · CLOSE TO LOCAL AMENITIES

- •

Approx Gross Internal Area 50 sq m / 537 sq ft



Ground Floor Approx 25 sq m / 264 sq ft



First Floor Approx 25 sq m / 273 sq ft

This floorplan is only for illustrative purposes and is not to scale. Measurements of rooms, doors, windows, and any items are approximate and no responsibility is taken for any error, omission or mis-statement. Icons of items such as bathroom suites are representations only and may not look like the real items. Made with Made Snappy 360.

*** ONLINE VIRTUAL 360 TOUR AVAILABLE ON THIS PROPERTY - why not take a peek before booking a viewing please click on the link ***