


8 Hartlepool Court | London E16 2RL T: +44 (0) 20 7474 3636 E: mail@spencer-james.co.uk www.spencer-james.co.uk



- ** Two Bedrooms, Two Bathrooms **
- ** Secure Parking Included **
- ** Underfloor Heating Throughout **
- ** EPC: B / Council Tax: D **

- ** Spacious Open Plan Living Area **
- ** Wrap Around Balcony **
- ** Residents Gym, Business Lounge & Concierge **
- ** Floor Area: 915 Sq/Ft (85 Sq/M) **



Tidal Basin Road, Royal Victoria Dock, E16

£599,995 (Leasehold)



A stunning two bedroom, two bathroom apartment located on the fifth floor of a striking landmark building within a stones throw of Royal Victoria DLR.

Internally the property boasts a spacious open-plan living room and modern kitchen, two double bedrooms with the master benefitting from a modern en-suite shower room in addition to a further modern family bathroom and spacious hallway with ample storage.

Externally the property boasts an impressive wrap-around balcony with dock views, an allocated secure parking space, 24 hour concierge, residents business lounge and residents gym.

Located within a short walk to the DLR, ExCel Exhibition Centre and a range of bars and restaurants on your doorstep.

Accommodation Comprises:

Lounge/Diner

Tiled flooring, under floor heating, double glazed windows to side over looking the docks, open plan to kitchen, double glazed balcony door giving access to balcony.

Kitchen Area

Range of eye and base level units, kitchen appliances including electric oven, four ring electric hob with extractor over, fridge freezer, dishwasher, sink with mixer tap, double glazed window to side, open plan to lounge.

Bedroom One

Carpet flooring, built in wardrobe, door to en-suite shower room, double glazed door to balcony.

En-Suite Shower Room

Fully tiled shower room, wall mounted towel rail, three piece suite comprising of low level wc, wash hand basin with mixer tap over, large shower cubicle, large mirror.

Bedroom Two

Carpet flooring, built in wardrobe, door to bathroom, double glazed door to balcony.

Family Bathroom

Fully tiled bathroom, wall mounted towel rail, three piece suite comprising of low level wc, wash hand basin with mixer tap over, bath with mixer tap over with shower head, large mirror, door to bedroom two.

Balcony

Wrap around balcony providing large external space.

Externally

Allocated underground parking, 24 hour concierge, residents gym, residents business lounge, lift access.

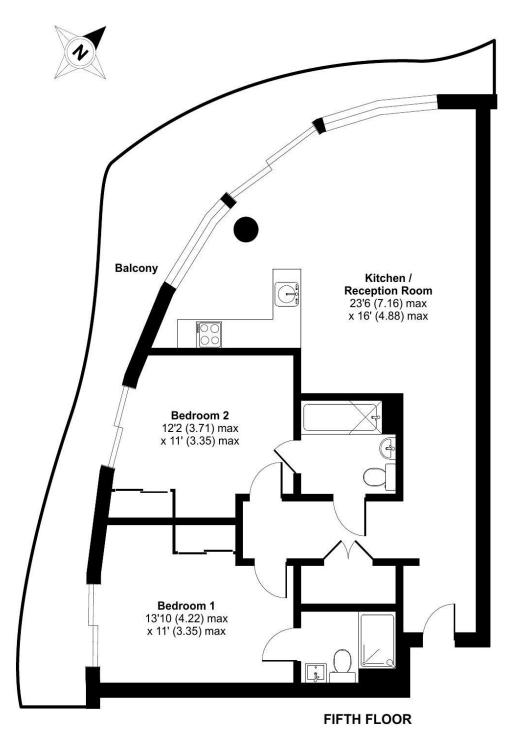
Lease Details

Service Charge - £4200 per annum Ground Rent - £450 per annum Lease Remaining - 991 Years



Tidal Basin Road, London, E16

Approximate Area = 916 sq ft / 85.1 sq m For identification only - Not to scale



Floor plan produced in accordance with RICS Property Measurement 2nd Edition, Incorporating International Property Measurement Standards (IPMS2 Residential). ©ntchecom 2025. Produced for Spencer James Residential. REF: 1271801






















Consumer Protection from Unfair Trading Regulations 2008 and the Business Protection from Misleading Marketing Regulations 2008: Every effort has been made to ensure that consumers and or businesses are treated fairly and provided with accurate material information as required by law. It must be noted however that the agent has not tested any apparatus, equipment, fixture, fittings or services and does not verify they are in working order, fit for their purpose, or within the ownership of the seller or landlord, therefore the buyer or tenant must assume the information given is incorrect. Neither has the agent checked the legal documentation to verify the legal status of the property. A buyer or tenant must assume information is incorrect until it has been verified by their own solicitors or other advisers. Nothing concerning the type of construction, condition of the structure or its surroundings is to be implied from any image of the property.