

Being Sold By Modern Method Of Auction

Investment Summary: Six Modern Apartments in Richmond House Plaza, Southend-On-Sea, Essex.

Investment Consideration: Gross Yield: 8.65%. Rental Income: £96,000 p.a. Built in 2004 with off-street access. 4 off-street car parking spaces. Total NIA 488 sqm (5250sqft). Tenants in situ. Located within 0.1 miles from Southend Train Station.

Property Description

A rare opportunity to acquire six stylish and contemporary apartments in the sought-after Richmond House Plaza, ideally located in the vibrant heart of Southend-on-Sea. These beautifully designed apartments offer modern living with a blend of comfort, convenience, and investment potential, just minutes from the Essex coastline and with excellent connections to central London.


Accommodation Breakdown: Apartment 1: 667sqft - 1 bed Apartment 2: 882sqft - 2 beds Apartment 3: 1076sqft - 2 beds Apartment 4: 1216sqft - 2 beds Apartment 5: 640sqft - 1 bed Apartment 6: 769sqft - 2 beds

Total internal sqft: 5250sqft

Tenancy:


Current rental income is £96,000 per annum. Ranging from £1100/month - £1500/month.

Location:









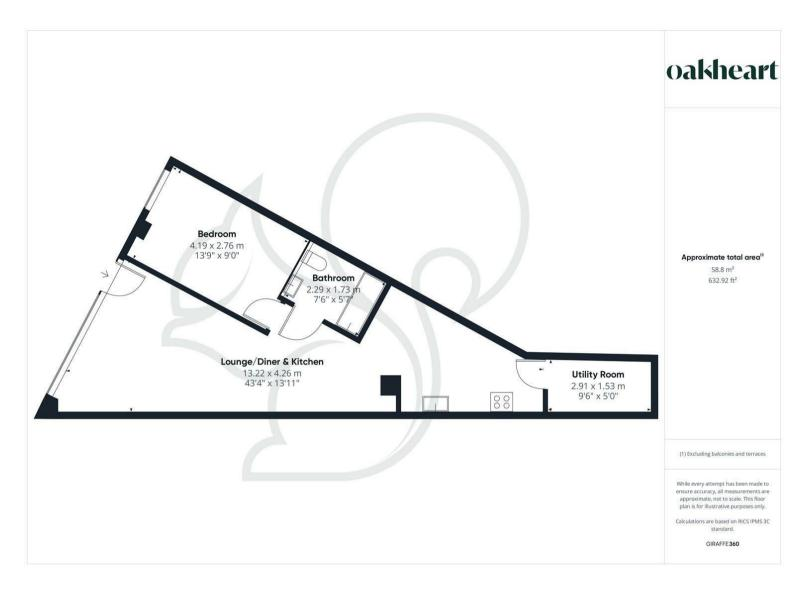




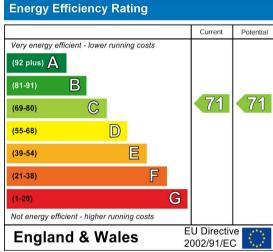












Agents Note: Whilst every care has been taken to prepare these particulars, they are for guidance purposes only. All measurements are approximate and are for general guidance purposes only and whilst every care has been taken to ensure their accuracy, they should not be relied upon.

Oakheart Chelmsford 01245 800181 chelmsford@oakheart.co.uk 20 Victoria Road, Chelmsford, Essex, CM1 1PA

