





£695 pcm

Flat 2, Albert Avenue, Hull, HU3

Bedrooms: 1 Bathrooms: 1 Reception Rooms: 1



This spacious and modern apartment is ideally located on Albert Avenue, just moments away from Hull Royal Infirmary, MKM Stadium, and the city centre, ensuring superb convenience for professionals.

Step inside to a welcoming entrance hall that leads to a bright and contemporary open-plan lounge, dining room, and kitchen. The fully equipped, modern kitchen comes with all essential appliances, perfect for hassle-free living.

The double bedroom includes a comfortable bed and mattress, offering a peaceful retreat. The sleek bathroom is complete with a large shower, toilet and sink.

Located in a prime area, this apartment is perfect for professionals seeking a balance of modern living and excellent accessibility. Early viewing is highly recommended!














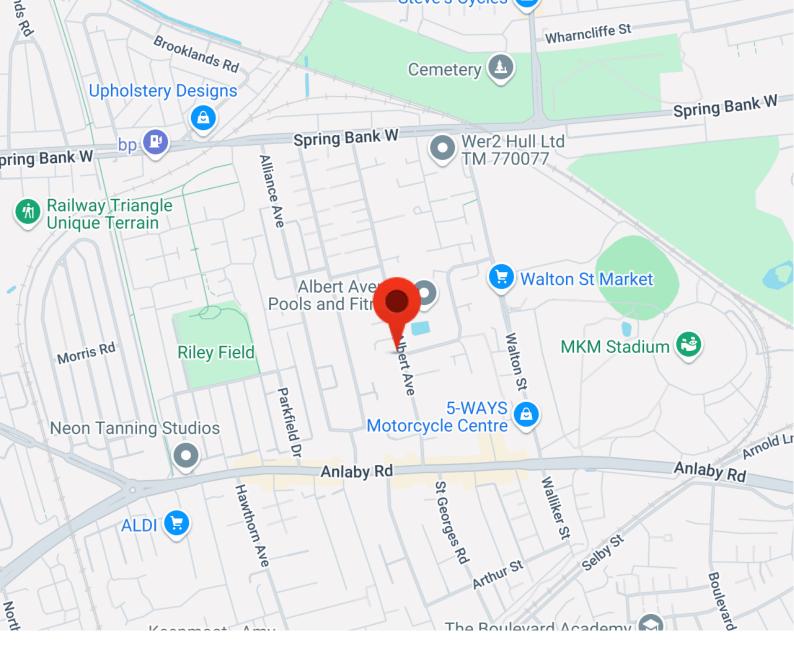






MRC Estate & Letting Agents 2-4 Baker Street, Hull HU2 8HP info@mrc-property.co.uk | 01482348080 Website: mrc-property.co.uk









Energy performance certificate (EPC)

Flat 2 81 Albert Avenue Anlaby Road HULL HU3 6PG Energy rating

Valid until: 12 January 2032

Certificate number:

5707-3152-2002-0199-2102

Property type Ground-floor flat

Total floor area 40 square metres

Rules on letting this property

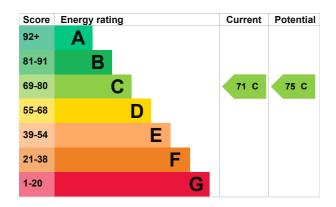
Properties can be let if they have an energy rating from A to E.

You can read <u>guidance</u> for <u>landlords</u> on the <u>regulations</u> and <u>exemptions</u> (https://www.gov.uk/guidance/domestic-private-rented-property-minimum-energy-efficiency-standard-landlord-guidance).

Energy rating and score

This property's energy rating is C. It has the potential to be C.

See how to improve this property's energy efficiency.



The graph shows this property's current and potential energy rating.

Properties get a rating from A (best) to G (worst) and a score. The better the rating and score, the lower your energy bills are likely to be.

For properties in England and Wales:

the average energy rating is D the average energy score is 60

Breakdown of property's energy performance

Features in this property

Features get a rating from very good to very poor, based on how energy efficient they are. Ratings are not based on how well features work or their condition.

Assumed ratings are based on the property's age and type. They are used for features the assessor could not inspect.

Feature	Description	Rating
Wall	Solid brick, as built, no insulation (assumed)	Very poor
Wall	Cavity wall, as built, insulated (assumed)	Good
Roof	Flat, insulated (assumed)	Good
Window	Fully double glazed	Average
Main heating	Boiler and radiators, mains gas	Good
Main heating control	Programmer, room thermostat and TRVs	Good
Hot water	From main system	Good
Lighting	Low energy lighting in all fixed outlets	Very good
Roof	(another dwelling above)	N/A
Floor	Suspended, no insulation (assumed)	N/A
Floor	Solid, insulated (assumed)	N/A
Secondary heating	None	N/A

Primary energy use

The primary energy use for this property per year is 238 kilowatt hours per square metre (kWh/m2).

How this affects your energy bills

An average household would need to spend £422 per year on heating, hot water and lighting in this property. These costs usually make up the majority of your energy bills.

You could **save £59 per year** if you complete the suggested steps for improving this property's energy rating.

This is **based on average costs in 2022** when this EPC was created. People living at the property may use different amounts of energy for heating, hot water and lighting.

Heating this property

Estimated energy needed in this property is:

- 4,553 kWh per year for heating
- 1,664 kWh per year for hot water

Impact on the environment

This property's environmental impact rating is C. It has the potential to be C.

Properties get a rating from A (best) to G (worst) on how much carbon dioxide (CO2) they produce each year.

Carbon emissions

An average household produces

6 tonnes of CO2

This property produces 1.	1.7 tonnes of CO2	
This property's 1.3 potential production	3 tonnes of CO2	

You could improve this property's CO2 emissions by making the suggested changes. This will help to protect the environment.

These ratings are based on assumptions about average occupancy and energy use. People living at the property may use different amounts of energy.

Steps you could take to save energy

Step	Typical installation cost	Typical yearly saving
1. Internal or external wall insulation	£4,000 - £14,000	£38
2. Floor insulation (suspended floor)	£800 - £1,200	£21

Help paying for energy improvements

You might be able to get a grant from the <u>Boiler Upgrade Scheme (https://www.gov.uk/apply-boiler-upgrade-scheme)</u>. This will help you buy a more efficient, low carbon heating system for this property.

More ways to save energy

Find ways to save energy in your home by visiting www.gov.uk/improve-energy-efficiency

Who to contact about this certificate

Contacting the assessor

If you're unhappy about your property's energy assessment or certificate, you can complain to the assessor who created it.

Assessor's name	Finlay Easey
Telephone	07927176316
Email	finlayepc247@gmail.com

Contacting the accreditation scheme

If you're still unhappy after contacting the assessor, you should contact the assessor's accreditation scheme.

Accreditation scheme	Quidos Limited	
Assessor's ID	QUID208576	
Telephone	01225 667 570	
Email	info@quidos.co.uk	
About this assessment		
Assessor's declaration	No related party	
Date of assessment	13 January 2022	
Date of certificate	13 January 2022	