MANNS LODGE

VICTORIA ROAD | CRANLEIGH





OUR HERITAGE · YOUR FUTURE
BUILT ON INTEGRITY AND TRUST



WELCOME TO MANNS LODGE

Manns Lodge is a beautiful collection of 38 one and two bedroom retirement apartments, perfectly located in the heart of Cranleigh. The Lodge benefits from a communal Owners' Lounge with a coffee bar, and a Guest Suite for visiting friends and family to stay. The attractive communal gardens provide you with outside space to enjoy with your neighbours.

At Manns Lodge, you can say goodbye to maintenance.
The communal upkeep of the development including the gardens are all taken care of for you. You can forget about all those irritating, time-consuming jobs when you move into your new apartment.

Your Lodge Manager will be on hand, and activities are organised to take part in if you choose, giving you a ready made social life when you want it, and the option of peace and quiet whenever you like. Safety and security is of paramount importance to us, living in a Churchill apartment means you'll be able to close your front door in complete confidence knowing that your apartment will be safe.

If you are looking to spend your future feeling comfortable, safe and independent then look no further than Churchill Retirement Living.





OUR HERITAGE. YOUR FUTURE



We are proud to say we have a trusted, quality product so you can be sure you're in safe hands. Churchill is a family run, independent company so family values are embedded throughout the business, meaning passion, pride and quality underpin everything we do.

We have achieved a number of prestigious industry awards for our product, our people and our exceptional levels of customer service.


Our consistent awards success reflects the confidence our Owners have in the business.

To understand the concept of independent retirement living, we encourage you to visit Manns Lodge to see for yourself our product and the lifestyle you could be enjoying.

"

Spencer J. McCarthy
Chairman and Chief
Executive Officer

Clinton J. McCarthy
Managing Director



INTRODUCING YOUR NEW APARTMENT

Manns Lodge is designed with you in mind. Your own front door gives you independence and privacy, when you want it, but a communal Owners' Lounge opens up a whole new social life with like-minded neighbours when you wish.

To ensure you have the time to enjoy your new lifestyle maintenance and upkeep of the development is taken care of for you. The safety and security features in your apartment, along with the running costs of the Lodge are covered by your service charge, so you can budget with confidence.

The heating system in your apartment consists of contemporary electric panel radiators. The slim panel radiators include an easy to use programmer and thermostat so that you can set each room differently.

Shower rooms feature low-level shower trays and easy turn taps, while kitchens include a waist height oven, and hob as standard. You'll find a walk-in wardrobe in the bedroom and open space in the living room.

Beautifully landscaped grounds are all maintained for you and are ideal for enjoying a cup of tea with the neighbours, or your family and friends. What's more, there is a Lodge Manager on hand to ensure everything is running smoothly.

The electricity at this development is supplemented by photo voltaic (PV) solar panels. This helps to reduce electricity bills and ultimately reduces our carbon emissions to help the environment.



From the Lodge Manager, to friendly neighbours, life at Churchill is more than just a retirement apartment.



LOCATION IS EVERYTHING

EVERYTHING YOU NEED ON YOUR DOORSTEP

Cranleigh is a charming English village boasting an attractive high street and thriving community, situated south east of Guildford and perfectly located for both town and country.

Manns Lodge is ideally located in the heart of the village with a private footpath providing access to the high street. Here you will find a range of cafés and restaurants including the popular Yangaz bistro and The Richard Onslow gastropub, Arts Centre with theatre, butchers, medical centre, dentist, Post Office, bakery, wet fish monger and a range of independent shops amongst well-known high street chains. Cranleigh also benefits from supermarkets, M&S foodhall and the popular Cook shop.

For those looking for an active retirement lifestyle, Cranleigh boasts a variety of leisure facilities locally, where you can enjoy fitness classes, swimming pool, and squash facilities at the Cranleigh Leisure Centre. If you are an avid golfer you won't have far to travel as Cranleigh Golf & Country Club is only a short drive away. You can enjoy a relaxing afternoon watching a cricket match at the local cricket club, or if you're feeling energetic take up the bat yourself.

Cranleigh is surrounded by the picturesque countryside of the Surrey Hills. Popular locations include Winterfold Wood and Knowle Country Park, where you can enjoy beautiful walking routes and trails. Leith Hill Tower boasts stunning panoramic views and is the highest point in South East England. Shalford Train Station is a short car or bus journey away, providing fantastic transport links to nearby towns, as well as offering services to London Waterloo. With all of this on your doorstep, this is the perfect place to enjoy your retirement to the full.





LOCAL AMENITIES

What is close to Manns Lodge?



Bakers
0.2 miles

Bank
0.1 miles

Bus Stop

0.2 miles

Café
0.1 miles

Department Store
0.1 miles

Doctors 0.3 miles

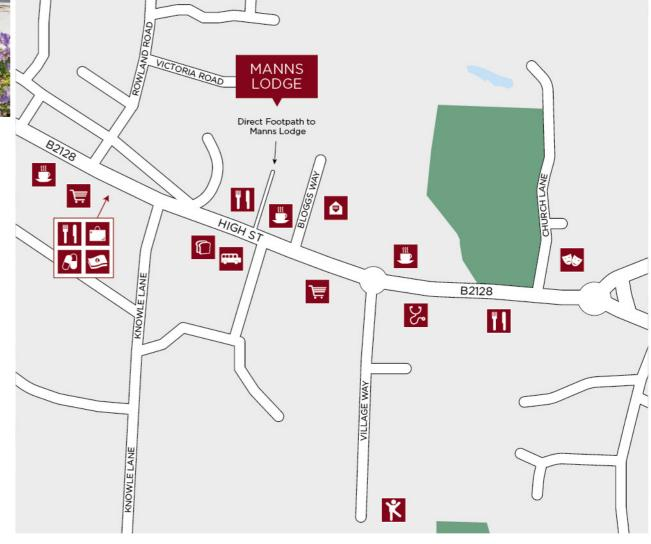
Leisure Centre

Pharmacy 0.1 miles

Post Office
0.2 miles

Restaurant 0.1 miles

Supermarket 0.1 miles



11

MANNS LODGE

A stunning development of 38 retirement apartments



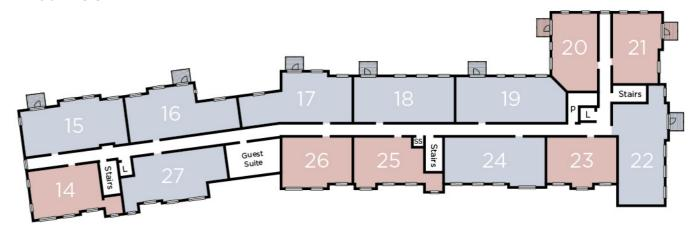
Site Plan and Ground Floor

- One bedroom apartment
- Two bedroom apartment
- Communal areas
- Private parking
 (Not for use by Manns Lodge)

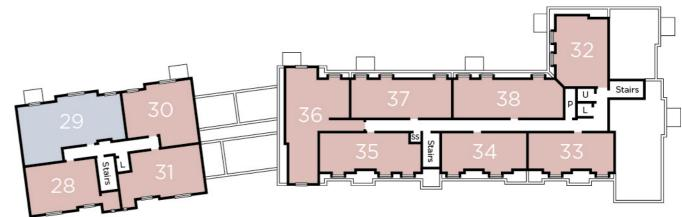
Balconies on selected apartments

- BS Buggy Store
- CB Coffee Bar
- CS Cycle Store
- E Entrance L Lift
- O Office
- Plant room
- PP Private Parking
- R Reception
- SS Smoke Shaft
- ST Store
- U Utility room
- WC Communal WC

First Floor*



Second Floor*



13

^{*} Not to same scale as Site Plan and Ground Floor

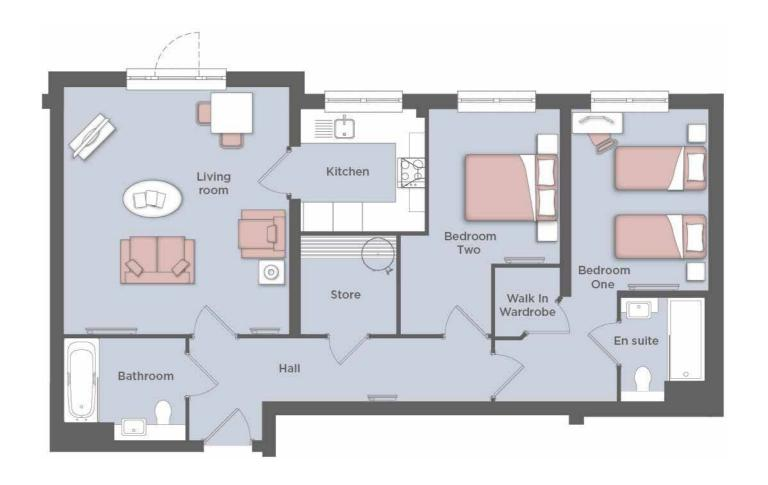
TYPICAL **ONE BEDROOM**APARTMENT LAYOUT

Kitchen	8′3″ x	8′1″	2515mm	X	2455mm
Living room	9′11″ x	21'4"	3015mm	Χ	6490mm
Shower room	8′0″ x	6'9"	2450mm	Χ	2065mm
Bedroom	10′5″ x	12'4"	3170mm	Χ	3750mm



TYPICAL **TWO BEDROOM**APARTMENT LAYOUT

Kitchen	8′3″ x 8′1″	2515mm x 2455mm
Living room	14'10" x 16'4"	4520mm x 4980mm
Bathroom	8'0" x 6'9"	2450mm x 2065mm
En Suite	5′7″ x 6′11″	1705mm x 2100mm
Bedroom one	9'0" x 12'0"	2750mm x 3650mm
Bedroom two	8′8″ x 15′0″	2650mm x 4580mm



WHAT'S INCLUDED AS STANDARD?

APARTMENT SPECIFICATION

While we tailor each development to be unique in its own way, it's also important that we always provide a certain set of features chosen to meet our Owners' needs.

We are constantly listening to our Customers to ensure we are learning from them and improving.

These are just some of the elements we include on our developments each informed by our Customers and our experience.





SECURITY & SAFETY

- Video entry system
- Intruder alarm
- Mains-connected smoke detectors
- 24-hour support system
- Multi-point locking system to front door of apartment

KITCHEN

- Integrated electric waist-height oven
- Ceramic hob
- Integral frost-free fridge and freezer
- Stainless steel sink with chrome mixer tap
- Slip-resistant flooring
- Provisions for a washer/dryer and dishwasher

INTERIOR

- Walk-in wardrobes to main bedroom*
- Fitted mirror wardrobes#
- Illuminated light switches
- Safety locks on windows
- Sky enabled
- Energy-efficient, low-carbon, economical heating system
- Hallway storage cupboard
- · Wide doorways for full accessibility

BATHROOM / SHOWER ROOM

- Easy turn mixer taps
- · Heated chrome towel rail
- Under sink vanity unit
- Mirrored wall unit with integrated shaver point
- Low level shower tray
- Thermostatic shower
- Slip-resistant flooring

EXTERNAL & COMMUNAL AREAS

- Free parking
- Landscaped grounds
- Lodge Manager to assist with the daily running of the Lodge
- Owners' Lounge and coffee bar with communal Wi-Fi
- Lift to all floors
- · Guest Suite for visitors
- Online shopping service for groceries available through the Lodge Manager, if required
- Refuse room
- Secure door entry system
- Cycle and buggy storage
- Fully maintained external areas







OUR COMMITMENT TO YOU

We are delighted to be the only major housebuilder to offer a **3 year warranty period** as standard. The decision to extend our warranty from 2 years to 3 years underlines our confidence and commitment to our Owners. Every new Churchill apartment also comes with a 10 year NHBC warranty.

#Where a walk-in wardrobe is not provided.
*Selected apartments, please ask the Sales Executive for more details.

When surveyed 85% of Customers gave Churchill 8 out of 10 or higher for their "overall moving experience"

FEEL SAFE & SECURE

SIMPLY SIT BACK, RELAX AND ENJOY YOUR RETIREMENT

We take the time to consider the little details; the ones that often make the biggest difference.

We fit all of our apartments with a careline support system. This is connected to a 24-hour support service, so in the event of an emergency, you have direct contact with either the Lodge Manager, or a member of the call-centre team, 24 hours a day, 365 days a year.

The system can be used for calls to keep in touch with your neighbours, but it also provides video door entry, allowing you to view any visitors on a display screen before you choose to let them into the main entrance. An intruder alarm is fitted protecting the front door of your apartment, while ground floor apartments have additional sensors fitted, giving you that extra peace of mind. Fire and smoke detectors are fitted in communal areas and within your apartment, so you feel really safe and secure.

The welcoming Owners' Lounge is home to a variety of events, and is a popular spot for a catch up with your neighbours and friends, or for settling in a quiet corner to enjoy a good book. We have a programme of events which include an array of social activities. From cheese and wine evenings to keep fit classes, there is something for everyone.

Each Lodge has a Guest Suite which Owners can book for friends and family who wish to stay overnight, meaning no worries about making up the spare room. Owners can also book the Guest Suites in any other Churchill development throughout the UK.





AWARD WINNING PROPERTY MANAGEMENT

SERVICE YOU CAN TRUST

All Churchill Retirement Living developments are looked after by Churchill Estates, our own property management company. The Lodge Manager takes care of the day-to-day running of the development. They can answer any queries and help keep an eye on your apartment if you go away. Many of our Owners see their Lodge Manager as a friendly neighbour they can call upon, and someone who is there to offer a helping hand, should they need it.

A TRANSPARENT APPROACH

We are completely transparent when it comes to costs with no hidden charges, so you don't have to worry about unexpected bills. Our Sales team will be able to give you a breakdown of specific charges, so that you can see exactly how much everything costs and when it is payable.

When you come to sell your apartment 1% of the gross sale price achieved or 1% of the open market value if subletting is payable to a Contingency Fund which is held in a fund on behalf of all Owners at the Lodge to help with future repair and replacement costs.

A further 2% of the gross sale price will be payable as a Community Event Fee to Churchill Retirement Living, to help fund the provision of the communal areas which are a key feature of retirement communities.

21

organises lots of great activities and social events

at the Lodge.

99

DISCOVER YOUR NEW LIFESTYLE WITH CHURCHILL

SAY GOODBYE TO MAINTENANCE

Maintaining a large house and garden could soon be a thing of the past, as the communal maintenance and upkeep of the development including the gardens are all taken care of for you. All those irritating, timeconsuming jobs like window cleaning are now someone else's problem. Your new, low maintenance lifestyle will mean more time for you to enjoy doing the things you love.

OFFERING PEACE OF MIND

Owners have the huge advantage of a 'lock up and leave' lifestyle enabling them to simply lock up and leave their apartment in safe hands for weekends away and holidays.

Your Lodge Manager will be on hand, and your safety is of paramount importance to us. Living in a Churchill apartment means you'll be able to close your front door in complete confidence knowing that your apartment will be safe. What's more, Owners often find they are closer to friends and family, who can also benefit from the peace of mind that comes with a Churchill apartment.

RELAX. YOU'RE IN SAFE HANDS

We have won numerous awards for our Customer service and the way we operate, so it's fair to say we put our Customers at the heart of everything we do. With over 90%[†] of Customers saving they would recommend us to a family member or friend (Home Builders Federation (HBF) Customer Satisfaction Survey) it's no wonder we are seeing more happy Owners enjoy their new Churchill lifestyle.



CUT YOUR LIVING COSTS

Make worrying about bills a thing of the past, with your brand-new energy efficient apartment you'll no longer have the hassle of fixing the boiler or unwanted draughts in an old house.

A Churchill apartment benefits from an energy efficient heating system, modern appliances, no unexpected bills with our easy to budget service charge, central locations which reduces the need to use a car and lower council tax bills from downsizing. These savings mean you can just enjoy your retirement doing the things you love most.

†Figure correct as of February 2024

MAKING YOUR MOVE HASSLE FREE

Our move with ease service is designed to take the stress out of moving, with an experienced team on hand to help you every step on the way. The service includes Home Exchange, Selling Made Easy, Help with legal fees, Removals Service, a Downsizing Service and Interior Design Service. Speak to our team to discuss which services are suitable for you.

BY MOVING TO A CHURCHILL APARTMENT YOU COULD...



Keep moving

All Churchill developments are close to the town centre or local amenities so Owners find it's easier to get out and about and stay active.



Stay social

Friendly like-minded neighbours, and the ability to socialise as and when you want means there's always something going on.



Be happy

An average person aged 80 feels as good as someone 10 years younger* after moving into a retirement development.

^{*}Figures based on Homes For Later Living's "Happier & Healthier" report, published September 2019

Manns Lodge

10 Victoria Road, Cranleigh, Surrey GU6 8AD Tel: 01483 975291

Email: Manns.Lodge@crl.co.uk

Any and all pictures used throughout this brochure are a selection of typical internal and external images of Churchill Retirement Living developments. (This includes but is not limited to: furniture, fixtures and fittings, landscaping and gardens). Dimensions quoted are maximum room sizes, for general guidance and are subject to final measurement on completion of the actual apartment and development. Please ensure you check full details of these items at the development you are interested in. This brochure is neither a contract nor forms part of any contract and no responsibility can be accepted for any misstatement contained herein. The Company also reserves the right to alter the specification without notice.



Head Office, Churchill House, Parkside Ringwood, Hampshire BH24 3SG

