

Kings Mews is an income producing, unbroken freehold block of 5 luxury homes, set within one of the most popular mews' in Bloomsbury. The development is comprised of five fully furnished and dressed 1, 2 and 3 bedroom homes, offering up a rare 'turn key' investment in the West End.

The building is within walking distance of both Grays and Lincolns Inn, LSE, Kings College London. It's close to main • Bespoke hand London transport hubs at Kings Cross, St Pancras International, Farringdon (Elizabeth Line), Chancery Lane and Holborn London Underground stations.

Kings Mews is situated between Covent Garden and the City of London. All five of the luxury apartments are dual aspect and beautifully fitted, with an open plan design and contemporary specification.

The large penthouse has an extraordinary terrace, the duplex units are incredibly spacious, with high ceilings and skylights in the bedrooms bringing the outside, in.

## **Specification**

- crafted kitchens
- Integrated NEFF appliances
- Induction hob
- White gloss work tops
- Glass splash back
- Full height wardrobes in master bedroom
- Westex prestige sheep skin carpets
- Wooden floors within living spaces and hallways
- Video entrance phone system
- Dual Aspect
- Building warranty









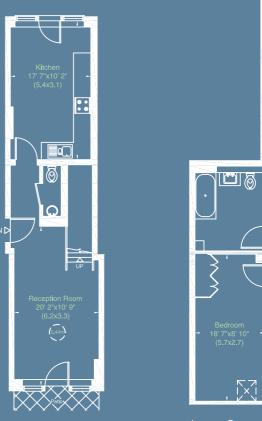




Total			440	4,744
Apartment 5	Second	2	80	863
Apartment 4	First	1	55	592
Apartment 3	First	2	68	736
Apartment 2	Ground & Lower Ground	3	119	1,281
Apartment 1	Ground & Lower Groud	3	118	1,272
Unit	Floor	Bedrooms	NIA (m²)	NIA (ft²)

#### Apartment 1

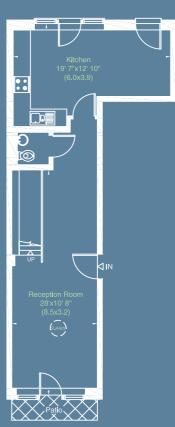
Gross Internal Area (approx.) 118 sq m (1,272 sq ft)



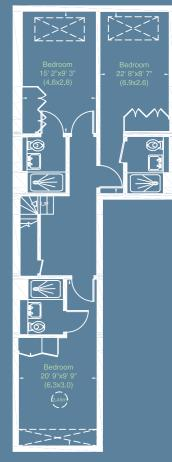


### Apartment 2

Gross Internal Area (approx.) 119 sq m (1,281 sq ft)







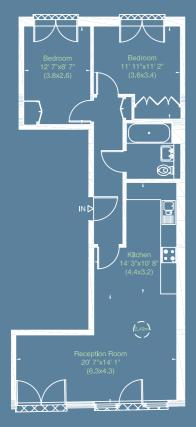


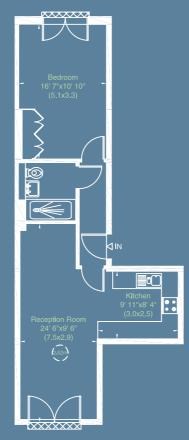
Gross Internal Area (approx.) 68 sq m (736 sq ft)



Gross Internal Area (approx.) 55 sq m (592 sq ft)







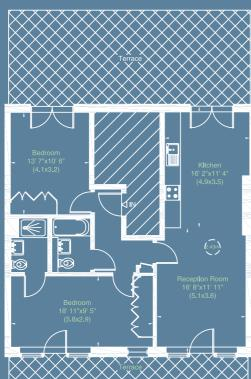
8

BE•

LON

DON

Gross Internal Area (approx.) 80 sq m (863 sq ft)





















# Investment Summary - 10-11 King's Mews, WC1N 2HY

# Offers in excess of £6.5 million STC

- Unbroken freehold building
- Income producing
  - September 2024 | net profit £300,000 per annum
  - 7 year lease term, and built in annual uplift (break clause option available upon purchase)
- A turn key investment including furnishing, dressing and staging with no void upon completion.
- Held in a new UK-based SPV
- £1,370 per ft<sup>2</sup>
- Energy Rating C EPC available upon request

### The Be London difference

Be London's innovative business model has a legacy of increasing returns by managing each apartment through a blend of extended corporate stays, mid term residential stays and the occasional vacation rental. This unique revenue blend enables Be London to maximise the revenue of a property.

## A partner and a consultancy

As landlords and developers, we understand property and owners' requirements, consulting on the routes to market to achieve optimal revenue through our own experience.

## Maintain control of your property

Control your assets as and when you need to, maintaining exclusive possession and rights on your property, eliminating the risk of nonpaying tenants.

## Extensive market research

Through our brand portfolio and solid partner relationships, we have extensive access to multiple markets including corporate, high-end student and leisure stays.

Jamie Gunning
Director of Be London
Investments
jamie@be.london

Be London Investments 2 Nottingham Court London WC2H 9BF

020 3971 7303 07967 751 394 www.be.london

Step into our city

Be London Investments is a registered private limited company in England & Wales with the company number 15202977 and registered address of 2 Nottingham Court, London, WC2H 9BF.

BE • LON DON

These particulars are not considered to be a formal offer, they are for information purposes only and to provide an overview of the property. They are not taken as forming any part of a resulting contract, nor to be relied upon as statements or representations of fact. Whilst every care has been taken in their preparation, no liability can be accepted for their inaccuracy. All travel times and distances mentioned are approximate and for guidance only. All illustrative maps are not to scale and for guidance only rather than accurate representations of distance and exact locations. Intending purchasers must satisfy themselves as to the correctness of these particulars which are issued on the understanding that all negotiations are conducted through the developer or their agent. These particulars are believed to be correct at the time of issue and any areas, measurements or dimensions referred to are indicative only and have been taken from the architect's current drawings which may be subject to change during the course of construction where applicable. In view of the developer's continuing improvements policy the detailed specification and/or layouts may change. CGIs are artist's impressions and indicative of finished product. Some items are optional extras and are not included.