

Antonine Brae Bo'ness

millerhomes

the place to be

- 04 Living in Bo'ness
- 08 Welcome Home
- 10 Plot Information
- 12 Floorplans
- 38 The Miller Difference
- 42 Useful Contacts
- 44 How to Find Us

A new home. The start of a whole new chapter for you and your family. And for us, the part of our job where bricks and mortar becomes a place filled with activity and dreams and fun and love. We put a huge amount of care into the houses we build, but the story's not finished until we match them up with the right people. So, once you've chosen a Miller home, we'll do everything we can to make the rest of the process easy, even enjoyable. From the moment you make your decision until you've settled happily in, we'll be there to help.












Antonine Brae



Half an hour's drive from central Edinburgh, 40 minutes from Glasgow and just 15 minutes away from the Queensferry Crossing, Bo'ness is a perfect base not only for Scotland's cities but also for access to some of the country's most magnificent outdoor areas. Bus services between Edinburgh, Edinburgh Airport, Bo'ness and Stirling stop beside the development, as do services to Linlithgow, Grangemouth and Falkirk. Trains between Glasgow and Edinburgh call at Linlithgow, three and a half miles away. For cyclists and walkers, the John Muir Way runs along the shore less than a mile to the north.

There are convenience stores in Drumpark Avenue, five minutes' walk from the development, and in a small precinct at Grangepans. Bo'ness town centre, a little over a mile away, is a traditional shopping environment with a wide assortment of businesses arranged a long its small network of streets. From family butchers, bakers and ironmongers to bookshops, craft suppliers and delicatessens, the retailers are interspersed with cafés, pubs, hairdressers and food takeaways. The local traders are complemented by large Farmfoods, Tesco and Lidl stores.





Welcome home

Fringed by trees and incorporating pleasant green recreational spaces, this attractive selection of energy efficient three, four and five bedroom homes brings a peaceful new neighbourhood into a superb base for travel throughout Scotland. Within walking distance of the shops and attractions of Bo'ness town centre, with easy access to Edinburgh, Stirling and the Queensferry Crossing, it offers an opportunity to settle down in one of Scotland's most historic communities.

Welcome to Antonine Brae...

The artist's impressions (computergenerated graphics) have been prepared for illustrative purposes ar are indicative only. They do not forn part of any contract, or constitute a representation or warranty. Externa appearance may be subject to variat upon compulsion of the project.



Plot Information

Carlton



See Page 14

Hazelwood See Page 16

Riverwood See Page 18

Maplewood See Page 20

Langwood See Page 22

Oakwood See Page 24

Hartwood See Page 26

Lockwood

Cedarwood

Harford

Tayford See Page 34

Bridgeford See Page 36

Visitor Parking Private Lighting

See Page 12 Fulton

See Page 28

See Page 30

See Page 32



Bin Collection Points Sub-Station S/S Sustainable Urban SUDS Drainage System



Carlton DA

Overview

The impact of natural, welcoming light created by the triplewindowed, dual aspect lounge is further enhanced by the dual aspect kitchen with its french doors adding a focal point to the dining area. The principal bedroom, with its en-suite facilities, presents a private retreat with a dash of luxury.

Ground Floor

Lounge 3.05m x 5.39m 10'0" x 17'10"

Kitchen/Dining 2.24m x 5.39m 7'4" x 17'10"

Laundry 2.16m x 1.57m 7'1" x 5'2"

WC 1.10m x 2.04m 3'8" x 6'9"

First Floor

Principal Bedroom 3.08m x 3.18m 10'1" x 10'5"

En-Suite 1.96m x 1.69m 6'5" x 5'7"

Bedroom 2 2.46m x 2.89m

8'1" x 9'6" Bedroom 3 2.46m x 2.43m

Bathroom 1.87m x 2.11m 6'2" x 6'11"

8'1" x 8'0"

Floor Space

897 sq ft

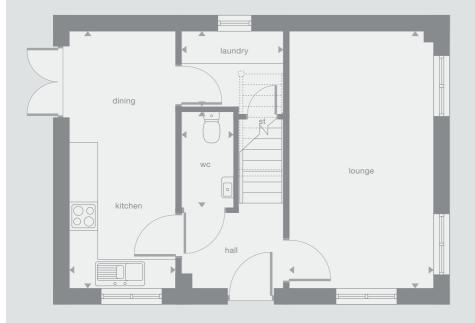
Plots 13 and 20 have an enhanced exterior. Please see Development Sales Manager for details

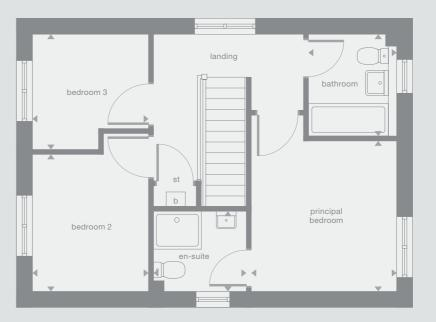
b Boiler

Plots may be a mirror image of the floor plans. Please see Development Sales Manager for details



Ground Floor





Fulton

Overview

The lounge opens, through a separate lobby, into a beautifully designed kitchen and dining room where french doors keep the room light and airy, and make outdoor meals a tempting option. One of the three bedrooms features an en-suite shower, and there is a useful storage cupboard on the landing.

Ground Floor

Lounge 3.98m x 3.87m 13'1" x 12'8"

Kitchen/Dining 5.05m x 2.99m 16'7" x 9'10"

WC

1.88m x 1.17m 6'2" x 3'10"

First Floor

Principal Bedroom 2.88m x 3.59m 9'6" x 11'10"

En-Suite 2.29m x 1.42m 7'6" x 4'8"

Bedroom 2

2.92m x 2.92m 9'7" x 9'7"

Bedroom 3 2.26m x 2.43m 7'5" x 8'0"

Bathroom 2.10m x 1.70m 6'11" x 5'7"

Floor Space

900 sq ft

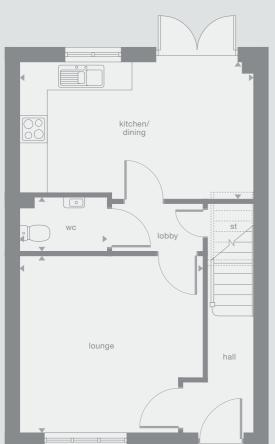
Plots 14 and 19 have an enhanced exterior. Please see Development Sales Manager for details

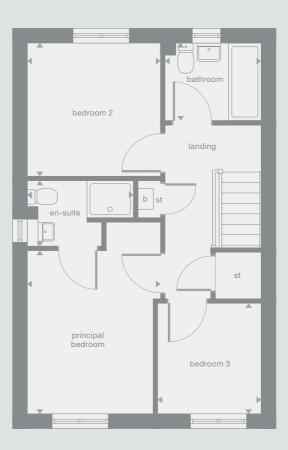
b Boiler

Plots may be a mirror image of the floor plans. Please see Development Sales Manager for details



Ground Floor





Hazelwood

Overview

The lounge opens on to a light-filled family kitchen, a beautifully designed space with feature french doors adding extra appeal to the dining area. With a separate laundry, a useful cupboard in the fourth bedroom and an en-suite principal bedroom, this is a practical, attractive home.

Ground Floor

Lounge 3.31m x 4.92m 10'11" x 16'2"

Kitchen/Dining 5.39m x 3.18m 17'9" x 10'6"

Laundry 2.06m x 1.95m 6'9" x 6'5"

WC 2.06m x 1.08m 6'9" x 3'7"

First Floor

Principal Bedroom 4.38m x 2.89m 14'5" x 9'6"

En-Suite

2.06m x 2.54m 6'9" x 8'4"

Bedroom 2

3.73m x 2.60m 12'3" x 8'7"

Bedroom 3 3.73m x 2.60m 12'3" x 8'7"

Bedroom 4 3.05m x 2.64m 10'0" x 8'8"

Bathroom 1.92m x 2.22m

6'4" x 7'4"

Floor Space

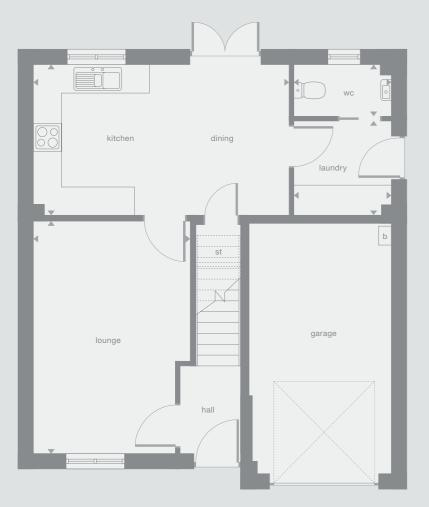
1,150 sq ft

b Boiler

Plots may be a mirror image of the floor plans. Please see Development Sales Manager for details



Ground Floor



First Floor



Photography/CGI represents typical Miller Homes' interiors and exteriors. Please note elevational treatments may ary, All plans in this brochure are not drawn to sca and are for illustrative purposes only. Consequently, they do not form part of any contract. Room layouts are provisional and may be subject to alteration. Please refe to the "Important Notice" section at the back of this brochure for more information.

Riverwood

Overview

The open, flexible layout of the kitchen and dining room, with its french doors and convenient self-contained laundry space, offers both a relaxed family area and a convivial backdrop to entertaining. The principal bedroom is en-suite, and the fourth bedroom could become a useful home office.

Ground Floor

Lounge 3.57m x 4.56m 11'9" x 15'0"

Kitchen/Family/Dining En-Suite 6.47m x 4.51m 2.41m x 1.2

Laundry 1.59m x 0.97m

21'3" x 14'10"

5'3" x 3'2"

WC 1.07m x 2.09m 3'6" x 6'10"

2.41m x 1.21m 7'11" x 4'0"

Bedroom 2 2.84m x 3.78m 9'4" x 12'5"

First Floor

3.52m x 3.03m

11'7" x 9'11"

Principal Bedroom

Bedroom 3 3.52m x 2.48m

11'7" x 8'2" Bedroom 4

2.84m x 2.09m 9'4" x 6'10"

Bathroom 2.41m x 2.16m 7'11" x 7'1"

Floor Space

1,219 sq ft

Plots 11, 12 and 22 have an enhanced exterior. Please see Development Sales Manager for details

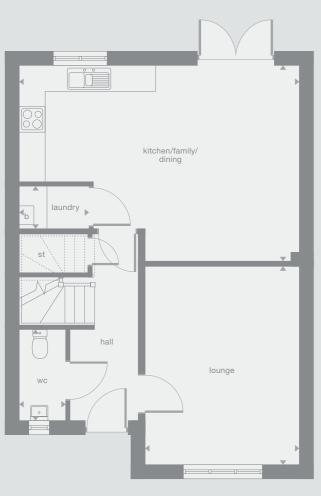
b Boiler

Plots may be a mirror image of the floor plans. Please see Development Sales Manager for details

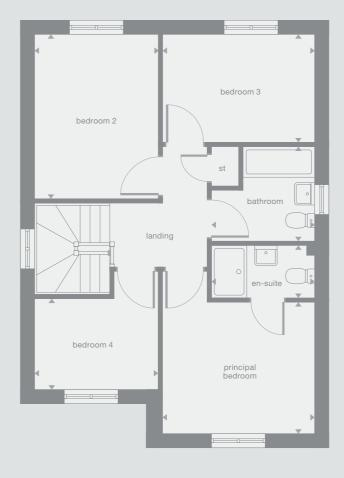


Please note elevational treatments may vary. Please see Development Sales Manager for details.

Ground Floor



First Floor



Photography/GGI represents typical Miller Homes' interiors and exteriors. Please note elevational treatments may vary. All plans in this brochure are not drawn to scale and are for illustrative purposes only. Consequently, they do not form part of any contract. Room layouts are provisional and may be subject to alteration. Please refer to the "Important Notice" section at the back of this brochure for more information.

18 Antonine Brae Antonine Brae

Maplewood

Overview

With twin windows and central french doors, the kitchen and dining room maximises the benefits of the garden to present an adaptable, comfortable setting for family life. The lounge features a stylish bay window, and the delightful principal bedroom includes an en-suite shower and a sumptuous dressing area.

Ground Floor

Lounge 3.00m x 4.72m 9'10" x 15'6"

 Family/Dining/Kitchen
 En-Suite

 8.14m x 2.80m
 2.63m x 1.2

 26'9" x 9'2"
 8'8" x 4'0'

Laundry 1.77m x 1.28m 5'10" x 4'3"

WC 1.46m x 1.77m 4'10" x 5'10"

First Floor

Dressing

8'8" x 4'7"

Bedroom 2

9'11" x 13'2"

3.02m x 4.01m

2.63m x 1.38m

Principal Bedroom 5.01m x 2.80m 16'6" x 9'2"

 En-Suite
 Bedroom 4

 2.63m x 1.23m
 3.06m x 3.00m

 8'8" x 4'0"
 107" x 970"

Bathroom 2.44m x 3.00m 8'0" x 9'10"

Bedroom 3

8'0" x 13'10"

2.43m x 4.22m

Floor Space

1,297 sq ft



Plots may be a mirror image of the floor plans. Please see Development Sales Manager for details



Ground Floor



First Floor



Photography/GGI represents typical Miller Homes' interiors and exteriors. Please note elevational treatments may vary. All plans in this brochure are not drawn to scale and are for illustrative purposes only. Consequently, they do not form part of any contract. Room layouts are provisional and may be subject to alteration. Please refer to the "Important Notice" section at the back of this brochure for more information.

Langwood

Overview

A bay window and double doors give the lounge a classic elegance that complements' the bright, relaxed family kitchen and dining room with its feature french doors. There is a separate laundry room and a study, and the four bedrooms include a luxurious L-shaped en-suite principal bedroom.

Ground Floor First Floor

Laundry

5'5" x 5'7"

1.64m x 1.71m

Lounge Principal Bedroom 5.30m x 2.96m 3.04m x 5.51m 10'0" x 18'1" 17'5" x 9'9"

Kitchen/Dining/Family En-Suite 1.52m x 2.20m Bedroom 4

8'3" x 7'10"

Bathroom

8'10" x 6'3"

2.69m x 1.91m

2.51m x 2.38m

7.97m x 3.01m 26'2" x 9'11" 5'0" x 7'3"

Dressing 1.44m x 1.49m 4'9" x 4'11"

Study Bedroom 2 2.65m x 2.33m 2.56m x 3.85m 8'9" x 7'8" 8'5" x 12'8"

WC Bedroom 3 2.65m x 1.24m 2.56m x 3.79m 8'9" x 4'1" 8'5" x 12'5"

Floor Space

1,349 sq ft

Plots 15 and 18 have an enhanced exterior. Please see Development Sales Manager for details

b Boiler

Plots may be a mirror image of the floor plans. Please see Development Sales Manager for details



Please note elevational treatments may vary. Please see Development Sales Manager for details.

Ground Floor





Oakwood

Overview

From the bay window in the lounge to the superb family kitchen with garden access, from the gallery landing to the en-suite principal bedroom, this is a home filled with premium features. The study provides a peaceful retreat for working from home or creating a computer room.

Ground Floor

First Floor Principal Bedroom Lounge 3.56m x 5.47m 3.65m x 3.05m 12'0" x 10'0" 11'8" x 17'11"

Kitchen/Family/Dining En-Suite

7.14m x 3.80m 2.35m x 1.44m 23'5" x 12'6" 7'9" x 4'9"

Study

Bedroom 2 2.05m x 2.36m 3.79m x 2.75m 6'9" x 7'9" 12'5" x 9'0"

Laundry 2.05m x 1.73m

Bedroom 3 3.25m x 2.75m 10'8" x 9'0" 6'9" x 5'8"

WC 2.06m x 1.12m

3.39m x 3.17m 6'9" x 3'8" 11'2" x 10'5"

Bathroom 2.61m x 2.00m 8'7" x 6'7"

Bedroom 4

Floor Space

1,388 sq ft

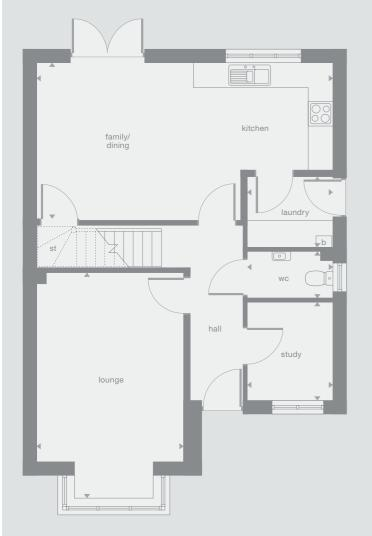
Plot 21 has an enhanced exterior. Please see Development Sales Manager for details

b Boiler

Plots may be a mirror image of the floor plans. Please see Development Sales Manager for details



Ground Floor





Hartwood

Overview Behind the attractive bay window and canopied entrance, this comfortable, exciting home features a lounge that opens through to a family dining space extending into a practical, expertly planned kitchen, while french doors keep the whole space light and fresh. Upstairs, a shared shower room provides three of the four bedrooms with

en-suite facilities.

Lounge 3.29m x 5.71m 10'10" x 18'9"

Kitchen/ Breakfast/Family 8.20m x 3.25m 26'11" x 10'8"

WC 1.83m x 1.28m 6'0" x 4'3"

Ground Floor

Principal Bedroom 4.00m x 4.15m 13'2" x 13'7"

En-Suite 1 2.10m x 1.69m 6'11" x 5'7"

Bedroom 2 4.09m x 3.07m 13'5" x 10'1"

En-Suite 2 1.71m x 1.85m 57" x 61"

First Floor

Bedroom 3 3.28m x 3.17m 10'9" x 10'5"

> Bedroom 4 2.52m x 3.42m 8'3" x 11'3"

> > Bathroom 2.19m x 2.28m

7'3" x 7'6"

Floor Space 1,424 sq ft

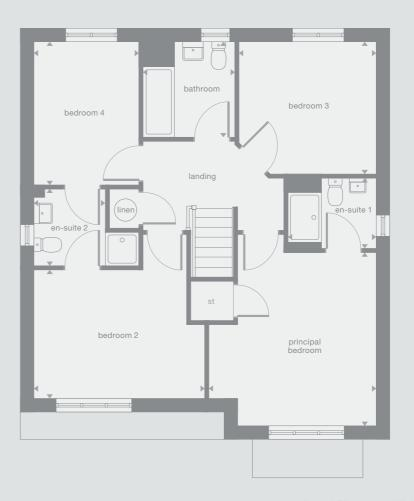
b Boiler

Plots may be a mirror image of the floor plans. Please see Development Sales Manager for details



Ground Floor





Lockwood

Overview

The elegantly proportioned exterior reflects the immense prestige of this exceptional family home. From the lounge's bay window to the feature staircase with half landing, from the french doors of the dining room to the en-suite showers in two of the four bedrooms, comfort is combined with visual appeal.

Lounge 3.63m x 5.85m 11'11" x 19'3"

Kitchen/Dining/Family En-Suite 1 6.20m x 4.22m 20'4" x 13'10"

Laundry 1.81m x 2.73m 6'0" x 9'0"

WC 1.81m x 1.38m 6'0" x 4'7"

Ground Floor First Floor Principal bedroom 3.46m x 4.01m 11'4" x 13'2"

1.98m x 1.67m 6'6" x 5'6"

Bedroom 3

8'1" x 10'5"

8'2" x 9'8"

Bathroom

6'5" x 10'5"

1.95m x 3.17m

Bedroom 4

2.47m x 2.93m

2.47m x 3.17m

Bedroom 2 3.49m x 3.17m 11'5" x 10'5"

En-Suite 2 2.33m x 1.91m 7'8" x 6'3"

Floor Space

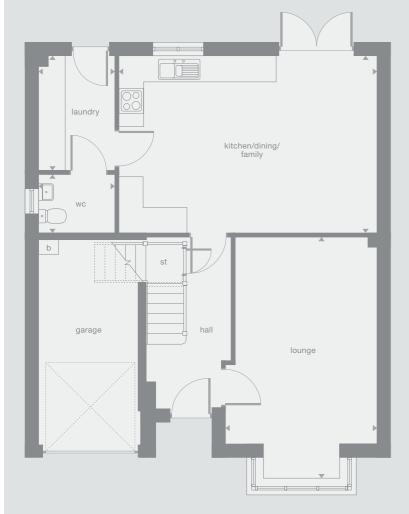
1,446 sq ft



Plots may be a mirror image of the floor plans. Please see Development Sales Manager for details



Ground Floor





Cedarwood

Overview

Extending the entire width of this substantial home, the bright family kitchen and garden dining room presents an inspiring hub for everyday life. There is a private study, and the feature staircase and landing leads to four bedrooms, two of them en-suite and one with a generously

sized dressing room.

Ground Floor Lounge 3.40m x 4.36m 11'2" x 14'4" Kitchen 3.36m x 3.25m

11'0" x 10'8" Family/Dining

5.22m x 2.99m

17'2" x 9'10"

Study 3.57m x 2.24m 11'9" x 7'4"

Laundry 2.11m x 1.73m 6'11" x 5'8"

WC 1.16m x 2.00m 310" x 67"

First Floor

Principal Bedroom 3.77m x 3.49m 12'5" x 11'5"

Dressing

6'11" x 6'7"

En-Suite 1

6'11" x 5'4"

2.11m x 1.62m

Bedroom 2

9'6" x 14'2"

En-Suite 2

5'9" x 5'4"

Bedroom 3

8'2" x 12'0"

2.49m x 3.65m

1.74m x 1.61m

2.88m x 4.31m

2.11m x 2.00m

3.00m x 1.92m 9'10" x 6'4"

Bathroom

Bedroom 4

2.88m x 3.06m 9'5" x 10'1"

b Boiler

Plots may be a mirror image of the floor plans. Please see Development Sales Manager for details



Ground Floor



First Floor

Floor Space 1,448 sq ft



Antonine Brae Antonine Brae

Overview

Featuring a baywindowed lounge, an inspiring kitchen and family room incorporating french doors, a separate laundry room and two superb en-suite bedrooms, this is a prestigious and impressive home.

Ground Floor First Floor Principal Bedroom

Lounge 3.20m x 6.01m 10'6" x 19'9"

Laundry

6'3" x 10'8"

WC

1.90m x 3.24m

1.47m x 1.82m

4'10" x 6'0"

Kitchen/Family/Dining En-Suite 1 8.39m x 3.19m 27'7" x 10'6"

2.05m x 1.84m 6'9" x 6'1"

13'1" x 10'2"

3.97m x 3.09m

Bedroom 2 3.90m x 3.46m 12'10" x 11'4"

En-Suite 2 Bathroom 3.02m x 1.82m 2.19m x 1.86m 7'2" x 6'1" 9'11" x 6'0"

Bedroom 3

10'8" x 10'9"

Bedroom 4

10'6" x 9'7"

Bedroom 5

10'0" x 7'2"

3.04m x 2.18m

3.20m x 2.91m

3.25m x 3.28m

Floor Space

1,609 sq ft

Plot 1 has an enhanced exterior. Please see Development Sales Manager for details

b Boiler

Plots may be a mirror image of the floor plans. Please see Development Sales Manager for details



Ground Floor





Tayford

Overview

The dining and family room adjoining the kitchen features twin french doors that bring a wonderfully light, spacious atmosphere to the space, while a bay window and double doors add a luxurious note to the lounge. Two of the five bedrooms are en-suite.

Ground Floor

Lounge 3.68m x 6.35m 3.68m x 4.02m 12'1" x 20'10" 12'1" x 13'3"

Kitchen/Family/Dining En-Suite 1 11.18m x 3.47m 1.21m x 2.80m 36'8" x 11'5" 4'0" x 9'2"

Laundry 3.25m x 1.67m 10'8" x 5'6"

WC 1.50m x 1.35m 4'11" x 4'5"

First Floor

Bedroom 2

12'1" x 11'10"

3.68m x 3.61m

Principal Bedroom Bedroom 3 2.66m x 4.11m 8'9" x 13'6"

> Bedroom 4 3.86m x 2.80m 12'8" x 9'2"

Bedroom 5 2.35m x 2.92m 7'9" x 9'7"

En-Suite 2 Bathroom 2.13m x 2.80m 2.79m x 1.21m 9'2" x 4'0" 7'0" x 9'2"

Floor Space

1,779 sq ft



Plots may be a mirror image of the floor plans. Please see Development Sales Manager for details



Ground Floor





Bridgeford

Overview

From the feature staircase and gallery landing to the french doors in both the dining and family rooms, from the private study to the five bedrooms, two of them en-suite and one incorporating a luxurious dressing area, this exceptional home will provide comfort and privacy to even the largest families and their guests.

Ground Floor

Kitchen

Lounge 3.58m x 5.21m 11'9" x 17'1"

3.50m x 2.25m 11'6" x 7'5"

Study

WC

3.96m x 3.50m 1.11m x 2.12m 13'0" x 11'6" 3'8" x 7'0"

Breakfast/Family 2.75m x 5.11m 9'0" x 16'9"

Dining3.58m x 2.79m
11'9" x 9'2"

Laundry 2.29m x 2.12m 7'6" x 7'0"

First Floor

 Principal Bedroom
 Bedroom 3

 3.40m x 4.03m
 3.58m x 3.00m

 11'2" x 13'3"
 11'9" x 9'10"

 Dressing
 Bedroom 4

 2.62m x 2.26m
 3.24m x 2.91m

10'8" x 9'7"

8'7" x 7'5"

En-Suite 1

 En-Suite 1
 Bedroom 5

 2.62m x 1.60m
 2.52m x 2.74m

 8'7" x 5'3"
 8'3" x 9'0"

 Bedroom 2
 Bathroom

 3.52m x 2.74m
 2.56m x 2.15m

 11'7" x 9'0"
 8'5" x 7'1"

En-Suite 2 1.45m x 2.74m 4'9" x 9'0"

First Floor

Floor Space

1,885 sq ft

Plots 10, 16 and 17 have an enhanced exterior. Please see Development Sales Manager for details

b Boiler

Plots may be a mirror image of the floor plans. Please see Development Sales Manager for details



Please note elevational treatments may vary. Please see Development Sales Manager for details.

Ground Floor breakfast/ family dining kitcher laundry lounge study



Photography/CGI represents typical Miller Homes Interiors and exteriors. Please note elevational treatments may vary. All plans in this brochure are not drawn to sca and are for illustrative purposes only. Consequently, they do not form part of any contract. Room layouts are provisional and may be subject to alteration. Please for the "Important Notice" section at the back of this brochure for more information.

Antonine Brae

Antonine Brae

The Miller Difference

Every home we build is the start of an adventure. For more than 85 years we've watched people stamp their individual personalities on the homes we build. What we create is your ready to be shaped starting point. Our job around your lifestyle. is to make sure it's the best one possible.

The Miller Difference

Shaped around you

For more than three generations, we've been listening to our customers. We know what you expect: the highest quality materials, the most skilled workmanship,

Built on trust

Figures and statistics matter. We have, for example, a five star rating for Customer Satisfaction, the best possible, from the Home Builders Federation.

Even more important, though, is the feedback we get from our customers. After we've been with them on the journey from their first enquiry to settling into their new home, well over 90% say they would recommend us. That's the real measure of the trust they place

Helping where we can

You might already have a clear picture of life in your new home. Or it might be a blank canvas. Either way, getting there is an exciting journey of discovery. And we're here to help.

From the first time you contact us, whether by phone, video call or a tour of a show home, we'll be listening carefully. Only you know what you want, but we'll be working with you to achieve it.

And we'll still be on hand, ready to help, long after you move in, quietly sharing your pride and satisfaction

Pushing up standards

locations and superb architectural design to meticulous construction same high standards. work and exceptional finishes, our expertise is through your choices, widely acknowledged. Our award-winning developments embrace state-of-the art technologies and green thinking, but we never lose sight of the importance of craftsmanship. Every step is subject to rigorous Quality Assurance checks, and we reward our highly

trained teams for safe

and careful practice.

From beautiful

A smooth customer journey

Our award-winning service reflects the As we guide you decades of experience inform every step. So you can relax and enjoy the journey, knowing you have all the information you need.

With you every step of the way

quickly be moulded to After meeting your Development Sales your personal choices. Manager, who will help So will our service. you choose and buy Once you tell us how your new home, you'll you want to keep in be introduced to your touch, whether by phone, text, email, Site Manager, who will be responsible our custom designed for every aspect of app or via our website, the building work. that's how we'll keep They'll both be happy you regularly updated to answer any and informed. You'll questions you have. be able to access all the records of

Fully involved Your new home will

meetings, and see what happens next.

Even before you move in, there's the excitement of planning your interior. Choosing tiles and worktops, making decisions about appliances. We'll help wherever we can. Our Visualiser, for example, can help you make selections online then see them for real in the Sales Centre. Already, it's becoming your own, personal, space.

Make it your own

At a safe time during building, we'll invite you to visit your new home for a Progress Meeting where you can see the craftsmanship and attention to detail for yourself before it's covered up by fittings and finishes.

A place to grow

For us, the mark of success is seeing every home become unique, an individual reflection of the people who live there, and watching it become part of a thriving community.

By creating sustainable homes, in sustainable communities, we're helping to build a sustainable future for everyone. Including ourselves.











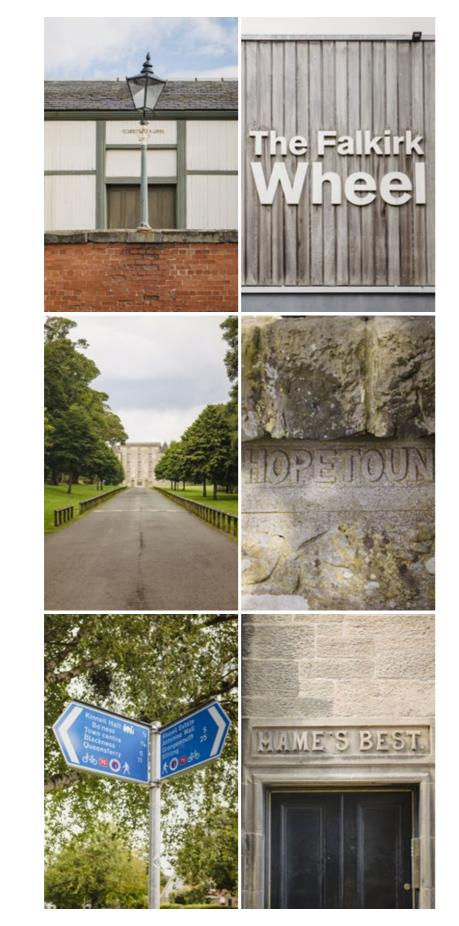







There is a wealth of parks and open spaces around the town, and the fascinating history of Bo'ness and its surrounding area is reflected in many local attractions and activities. Bo'ness and Kinneil Railway offers trips by steam train along a ten-mile route past waterfalls and over the Avon Viaduct, and also runs Scotland's largest railway museum. There is a four-star Motor Museum. To the west of the town, the beautiful Kinneil Estate, nature reserve, mansion and museum covers 2000 years of history, including remains of the Roman Antonine Wall. The Hippodrome Cinema, an A-listed building and the oldest purpose built picture house in Scotland and winner in 2019 of the Best Cinema Experience in Scotland, demonstrates the blend of the old and the new that gives Bo'ness its unique character.

Local amenities include a convenient gym at Bo'ness Recreation Centre, and Antonine Brae is in the catchment area for Grange Primary School and for St Mary's RC Primary. Both schools offer Early Learning or Nursery provision, and both of the primaries and Bo'ness Academy, a six-year comprehensive, are within around fifteen minutes' walk of the development. The area is also served by St Mungo's RC High School in Falkirk. Health services within approximately a mile of the development include Kinglass Medical Practice and Rosemount Dental Practice.





Useful Contacts

When you leave the car at home and explore the local area by foot or bicycle, you get to know it so much better. And by using local shops and services, you'll help to keep the neighbourhood vibrant and prosperous. Every place has its own personality, and once you move in you'll soon find your favourite walks, and the shops you like best. As a starting point this map shows some of the most useful features and services within a short stroll or bike ride.



- 1 Rowlands Pharmacy 5 South Street 01506 822 701
- 2 Newtown Post Office Baker Street 01506 824 891
- 3 Kinneil Estate and Museum Bo'ness 01324 590 900
- 4 Bo'ness Recreation Centre Gauze Road 01506 778 510
- 5 Grange Primary School 18 Grange Loan 01506 778 340
- 6 St Mary's RC Primary School Gauze Road 01506 778 380
- 7 Bo'ness Academy Gauze Road 01506 822 028
- 8 Kinglass Medical Practice Kinglass Centre, Gauze Road 01506 822 556
- 9 Rosemount Dental Practice 52 Dean Road 01506 822 753

 Times stated are averages based on approximate distances and would be dependent on the route taken.

Based on: 0.5km = 5 to 7 mins walk 1.0km = 10 to 14 mins walk 1.5km = 15 to 21 mins walk 2.0km = 5 to 8 mins cycle 2.5km = 6 to 10 mins cycle 3.0km = 7 to 12 mins cycle







Please see millerhomes.co.uk for development opening times or call 0330 608 970



From Edinburgh

Leave Edinburgh by the A8 Glasgow Road. At the Newbridge Junction, take the fourth exit to join the M9 for Stirling. Stay on the M9 for seven miles, then at junction 3, leave the motorway and turn right at the T-junction, following signs for Bo'ness via the A904. Stay on the A904 for two miles, then at the first roundabout take the first exit into Antonine Grange.

From Falkirk

Leave Falkirk following signs for Edinburgh via the M9. At M9 junction 5, Cadgers Brae, do not join the motorway but take the third exit, for Bo'ness via the A905. Four miles on, carry on past the left turning for Bo'ness Town Centre. Five and three quarter miles after leaving M9 junction 5, at a roundabout take the third exit into Antonine Grange.

Sat Nav: EH51 9DH

The homes we build are the foundations of sustainable communities that will flourish for generations to come. We work in harmony with the natural environment, protecting and preserving it wherever we can. With our

a better place*

customers, colleagues

and partners, we

strive to promote

better practices and

ways of living. We're

playing our part in making the world

A Better Place.









Registered Developer

Important Notic

Although every care has been taken to ensure the accuracy of all the information given, the contents do not form part of any contract, or constitute a representation or warranty, and, as such, should be treated as a guide only, Interested parties should check with the Development Sales Manager and confirm all details with their solicitor. The developer reserves the right to amend the specification, as necessary, without prior notice, but to an equal or higher standard. Please note that items specified in literature and showhomes may depict appliances, fittings and decorative finishes that do not form part of the standard specification. The project is a new development which is currently under construction. Measurements provided have not been surveyed on-site. The measurements have been taken from architect's plans, and, as such, may be subject to variation during the course of construction. Not all the units described have been completed at the time of going to print and measurements and dimensions should be checked with the Development Sales Manager and confirmed with solicitors.

Why Miller Homes?

We've been building homes since 1934, that's three generations of experience. We've learned a lot about people and that's made a big difference to what we do and how we do it.

We're enormously proud of the homes we build, combining traditional craftsmanship with new ideas like low carbon technologies. The big difference is that we don't stop caring once we've finished the building, or when we've sold the house, or even once you've moved in. We're there when you need us, until you're settled, satisfied and inviting your friends round.



Development Opening Times

Please see millerhomes.co.uk for development opening times or call 0330 608 970

Sat Nav: EH51 9DH

millerhomes.co.uk



the place to be