Seaham Garden Village


SEAHAM, COUNTY DURHAM

A beautiful collection of energy efficient 2, 3 and 4 bedroom homes on Durham's heritage coast, Seaham, County Durham



Contents

- Welcome to Seaham Garden Village
- Personalise your home



Included as standard



Our homes



→ Ways to buy



Take your next step

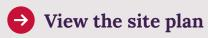


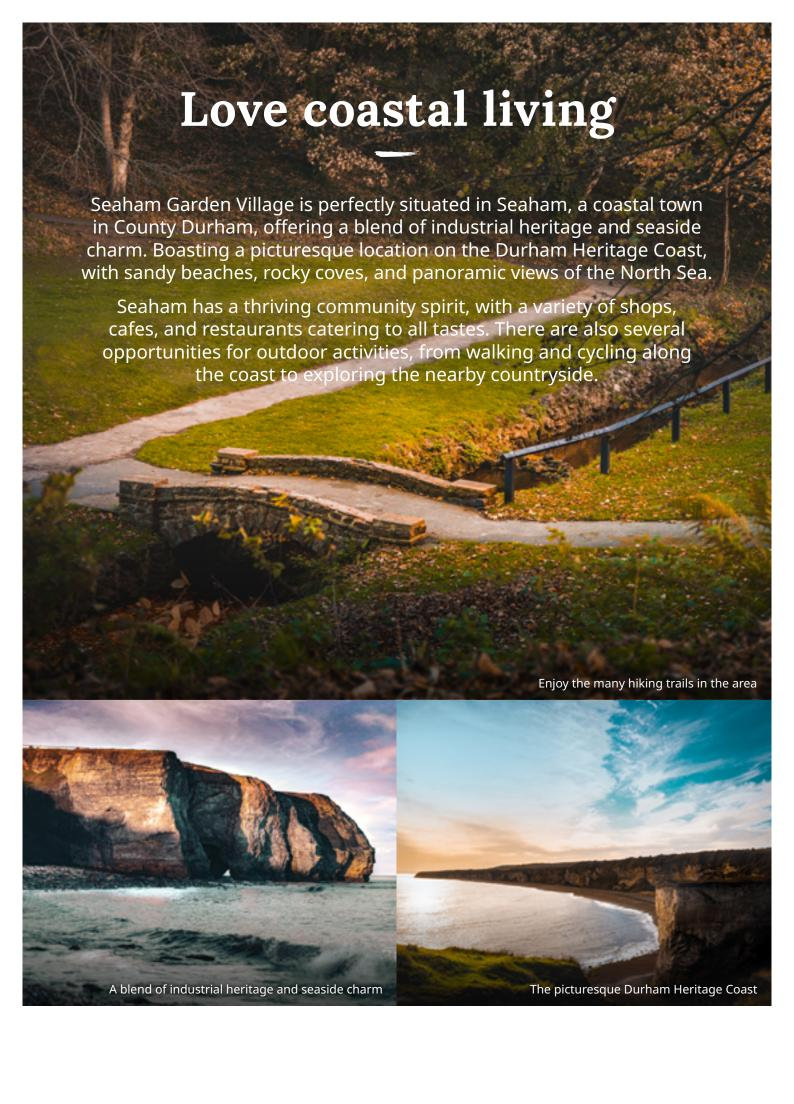
Welcome to Seaham Garden Village


Nestled on the stunning Durham Heritage Coast, Seaham Garden Village is a vibrant, sustainable new community, embracing the beauty of its surroundings. Offering a range of homes with modern designs and layouts.

Over half of the village is dedicated to open green spaces, including parkland, and play areas, all linked by a network of scenic paths and cycleways. Travelling to nearby towns and cities is simple with the A1018 and A182 linking to the A19. Seaham Rail Station further enhances connectivity, offering regular services to various destinations.









Personalise your home

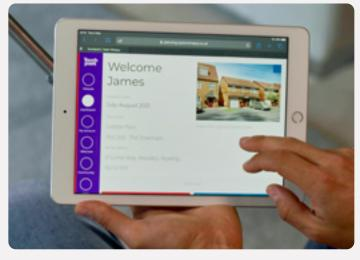
A new Taylor Wimpey home is a blank canvas, ready for you to put your stamp on even before you move in.

You can choose from a range of high quality options for your kitchen, bedroom and bathroom to suit your taste – and all from the comfort of your sofa. We offer dark and light kitchen units and patterned or plain tiles for your bathroom, so whatever your preferred style we've got you covered.

Using our innovative Options Online tool, you can visualise your new home room-by-room and customise each as you go. You can also choose your options with the help of your Sales Executive if you'd prefer.

Our customers have created some fantastic spaces in their homes and you can get inspiration from their choices by following us on Instagram. You can also check out a host of interior design tips on our website.







Options availability is subject to build stage of plots and options won't be available if plots have reached a certain build stage. Please contact the Sales Executive for further information.

Included as standard

From the external features to the finishing touches, every detail of our homes is designed with our customers in mind.

While you'll have the choice to upgrade some of our standard offerings, all of our houses are fitted with a range of high quality features at no extra cost to you.

You'll find a complete list of all items that come as standard in your house below.



Kitchens

All of our kitchens are fitted with beautiful units and worktops and you can choose your preferred style and colour to create your perfect cooking and entertaining space.

A range of accessories including stylish splashbacks, a stainless steel sink and Zeno Taps, and lighting gives your kitchen a clean, contemporary finish. You'll get a modern, energy efficient Zanussi oven with built-in gas hob and integrated hood and extractor fan too.

Utility rooms[†]

Units will be fitted to match your chosen kitchen style, complete with a stainless steel sink and Zeno Taps. If your home has a toilet in the utility room, we'll fit a contemporary white basin and toilet for a sleek finish.



Bathrooms, en suites and shower rooms

Modern white sanitaryware, including toilet, basin and bath with chrome Ideal Standard taps give your main bathroom a clean look. The same sanitaryware is fitted in en suites and shower rooms which also benefit from an Aqualisa shower and glass enclosure. For a distinct look, we offer a varied range of

Porcelanosa ceramic wall tiles for you to choose from to make your bathroom and en suite stand out from the crowd.

Garden[†]

The outside of your home is just as carefully considered as the inside. You'll get a fully turfed and landscaped front garden – including plants. The back garden includes a slabbed area and your privacy is protected by a garden fence.



All of the specification listed is included in our houses as standard. For the specification included in our apartments, please see the separate apartment specification list. Standard specifications are correct at time of going to print, but are subject to change without notice. Please contact the Sales Executive for further information, † = Where applicable.

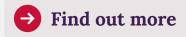
Specification of our houses

| Kitchens | |
|-------------------------------------------------------------------------------------------------------------------------------------------------------------------|----------|
| Fitted kitchen with choice of door fronts* | ✓ |
| Choice of worktops with matching upstand* | ✓ |
| Chrome 1.5 bowl sink and chrome tap | ✓ |
| Zanussi stainless steel eye level double electric oven and built-in gas hob (Single built under stainless steel oven to the Brambleford and Avonsford house type) | ✓ |
| Electrolux integrated hood | ✓ |
| Stainless steel splashback above hob | ✓ |
| Bathrooms, en suites, utility and cloakrooms | |
| Chrome taps and fittings | ✓ |
| Full height tiling within shower enclosure to en suite | ✓ |
| Two-course splashback tiling | ✓ |
| Modern white sanitaryware | ✓ |
| Main bathroom to include shower over bath where there is no en-suite | √ |
| Central heating/hot water system | |
| Fully programmable gas central heating providing hot water | ✓ |
| Mains pressure hot water system providing plumbing free roof space | ✓ |
| Cavity wall insulation | ✓ |
| Loft insulation in line with building regulations | ✓ |
| Waste water heat recovery for showers | ✓ |
| Electrical features | |
| Power points in line with NHBC requirements | ✓ |
| TV socket to lounge and bedroom one (if indicated on service layout) | ✓ |
| Telephone socket to lounge | ✓ |
| High-Speed Broadband | ✓ |
| USB charging points to kitchen and bedrooms | ✓ |
| Light and power socket to garages within curtilage area (site layout dictates) | ✓ |

^{✓ =} Standard features * = Options, upgrades and colour choices are available subject to stage of construction † = Where applicable

Specification of our houses

| Finishing Touches | |
|---------------------------------------------------------------------------------------------------------------|---|
| Flat white finish to ceilings | ✓ |
| White emulsion to walls | ✓ |
| White paint to woodwork | ✓ |
| White vertical panelled doors with chrome ironmongery and white hinges | ✓ |
| External Features | |
| Smooth finish grey concrete slabs to pathways and patios | ✓ |
| Wiring for Outside Rear Light | ✓ |
| Outside tap to rear garden | ✓ |
| Doorbell | ✓ |
| External front light | ✓ |
| PV solar panels | ✓ |
| Electric charging point to front of home | ✓ |
| Security and Safety | |
| Mains operated smoke detectors supplied in line with Building Regulations | ✓ |
| Carbon monoxide detectors supplied in line with Building Regulations | ✓ |
| Gardens, Paths and Drives | |
| 1.8m fencing to rear garden | ✓ |
| Shed to rear garden to homes without a garage. Cycle storage provision where no garage. Cycle rack to garage. | ✓ |
| Block Paved driveway | ✓ |
| NHBC 10-year Warranty | |
| NHBC 10 year Build Mark policy | ✓ |
| Taylor Wimpey warranty for 2 years from date of Legal Completion | ✓ |



✓ = Standard features * = Options, upgrades and colour choices are available subject to stage of construction † = Where applicable

Our homes

4 bedroom homes



3 bedroom homes



2 bedroom homes



→ View the site plan



The Kitham

4 BEDROOM DETACHED HOME, TOTAL 1,535 sq ft



GROUND FLOOR

Living

3.83m × 4.48m 12' 7" × 14' 9"

Kitchen/Dining

5.91m × 5.42m 19' 5" × 17' 9"



FIRST FLOOR

Bedroom 1

3.83m × 5.64m 12' 7" × 18' 6"

Bedroom 2

3.62m × 4.25m 11' 11" × 13' 11"

Bedroom 3

3.23m × 4.27m 10' 7" × 14' 0"

Bedroom 4

3.19m × 4.27m 10' 6" × 14' 0"



Discover more about this home



View our current availability

*Plot specific windows. The floor plans depict a typical layout of this house type. For exact plot specification, details of external and internal finishes, dimensions and floor plan differences consult your sales executive. All dimensions are + or - 50mm and floor plans are not shown to scale. The kitchen layout and furniture positions are for indicative purposes only. The computer generated image is for illustrative purposes only and it is from an imaginary viewpoint within an open space area. Its purpose is to give a feel for the development, not an accurate description of each property. The illustration shows a typical Taylor Wimpey home of this type, but there are, however, variances from site to site. External materials, finishes, landscaping and the position of garages (where provided) may vary throughout the development. Properties may also be built handed (mirror image). Images may include optional upgrades at an additional cost. Please ask for further details. 77438_TWNE/December 2023.



The Henford

4 BEDROOM DETACHED HOME, TOTAL 1,377 sq ft



GROUND FLOOR

Living

3.34m × 5.00m 11' 0" × 16' 5"

Kitchen/Dining

7.09m × 3.74m 23' 3'' × 12' 4"



FIRST FLOOR

Bedroom 1

3.95m × 3.80m 13' 0" × 12' 6"

Bedroom 2

3.88m × 2.96m 12' 9" × 9' 9"

Bedroom 3

3.05m × 3.77m 10' 0" × 12' 5"

Bedroom 4

3.12m × 2.13m 10' 3" × 7' 0"



Discover more about this home





The Chalham

4 BEDROOM DETACHED HOME, TOTAL 1,286 sq ft



GROUND FLOOR

Living

4.84m × 4.67m 15' 11" × 15' 4"

Kitchen/Dining

4.84m × 4.10m 15' 11" × 13' 5"



FIRST FLOOR

Bedroom 1

3.25m × 3.63m 10' 8" × 11' 11"

Bedroom 2

3.28m × 4.42m 10' 9" × 14' 6"

Bedroom 3

3.25m × 3.36m 10' 8" × 11' 1"

Bedroom 4

4.84m × 2.84m 15' 11" × 9' 4"



Discover more about this home





The Corkham

4 BEDROOM DETACHED HOME, TOTAL 1,322 sq ft



GROUND FLOOR

Living

3.27m × 4.48m 10' 9" × 14' 9"

Kitchen/Dining

4.44m × 5.19m 14' 7'' × 17' 0"



FIRST FLOOR

Bedroom 1

3.38m × 3.54m 11' 1" × 11' 8"

Bedroom 2

3.07m × 4.14m

10' 1" × 13' 7"

Bedroom 3

3.27m × 3.34m 10' 9" × 11' 0"

Bedroom 4

3.11m × 3.74m 10' 2" × 12' 3"



Discover more about this home





The Owlton

3 BEDROOM SEMI-DETACHED HOME, TOTAL 1,238 sq ft



GROUND FLOOR

Living/Dining

4.73m × 4.10m 15' 6" × 13' 5"

Kitchen

2.50m × 4.79m 8' 2" × 15' 9"



FIRST FLOOR

Bedroom 1

4.73m × 3.16m 15' 6" × 10' 5"

Bedroom 3

2.57m × 3.31m 8' 5" × 10' 11"



SECOND FLOOR

Bedroom 2

3.65m × 3.42m 12' 0" × 11' 3"



Discover more about this home





The Harrton

3 BEDROOM SEMI-DETACHED HOME, TOTAL 1,154 sq ft







GROUND FLOOR

Living/Dining4.39m × 4.09m 14' 5" × 13' 5" **Kitchen**

Kitchen 3.37m × 3.17m 11' 1" × 10' 5"

FIRST FLOOR

Bedroom 1 4.39m × 3.16m 14' 5" × 10' 5" Bedroom 3

2.40m × 3.31m 7' 10" × 10' 11"

SECOND FLOOR

Bedroom 2

3.34m × 3.41m 11' 0" × 11' 2"



Discover more about this home





The Byrneham

3 BEDROOM DETACHED HOME, TOTAL 1,148 sq ft



GROUND FLOOR

Living

4.17m × 4.37m 13' 8" × 14' 4"

Kitchen/Dining

4.17m × 4.39m 13' 8" × 14' 5"



FIRST FLOOR

Bedroom 1

3.28m × 5.32m 10' 9" × 17' 6" **Bedroom 2**4.17m × 2.89m 13' 8" × 9' 6" **Bedroom 3**2.23m × 3.59m 7' 4" × 11' 10"



Discover more about this home



> View our current availability

*Plot specific windows. The floor plans depict a typical layout of this house type. For exact plot specification, details of external and internal finishes, dimensions and floor plan differences consult your sales executive. All dimensions are + or - 50mm and floor plans are not shown to scale. The kitchen layout and furniture positions are for indicative purposes only. The computer generated image is for illustrative purposes only and it is from an imaginary viewpoint within an open space area. Its purpose is to give a feel for the development, not an accurate description of each property. The illustration shows a typical Taylor Wimpey home of this type, but there are, however, variances from site to site. External materials, finishes, landscaping and the position of garages (where provided) may vary throughout the development. Properties may also be built handed (mirror image). Images may include optional upgrades at an additional cost. Please ask for further details, 77438_TWNE/December 2023.



The Aynesdale

3 BEDROOM DETACHED HOME, TOTAL 1,073 sq ft



GROUND FLOOR

Living/Study

5.52m × 3.19m 18' 1" × 10' 6"

Kitchen/Dining

18' 1" × 10' 6" 5.52m × 3.21m



FIRST FLOOR

Bedroom 1

2.76m × 3.36m 9' 1" × 11' 0"

Bedroom 2

10'7" × 10'9" 3.23m × 3.27m

Bedroom 3

2.66m × 2.80m 8'9" × 9'2"



Discover more about this home





The Tetford

3 BEDROOM SEMI-DETACHED HOME, TOTAL 1,036 sq ft



GROUND FLOOR

Living

3.30m × 3.85m 10' 10" × 12' 8"

Kitchen/Dining

3.30m × 4.93m 10' 10" × 16' 2"



FIRST FLOOR

Bedroom 1

2.79m × 3.18m 9' 2" × 10' 5"

Bedroom 2

3.12m × 3.30m 10' 3" × 10' 10"

Bedroom 3

2.52m × 2.96m 8' 3" × 9' 9"



Discover more about this home





The Eynsford

3 BEDROOM SEMI-DETACHED HOME, TOTAL 987 sq ft



GROUND FLOOR

Living

4.17m × 3.43m 13' 8" × 11' 3"

Kitchen/Dining

5.07m × 3.80m 16' 8" × 12' 6"



FIRST FLOOR

Bedroom 1

4.03m × 3.01m 13' 3" × 9' 11"

Bedroom 2

2.15m × 4.37m 7' 1" × 11' 5"

Bedroom 3

2.83m × 2.92m 9' 4" × 9' 7"



Discover more about this home



View our current availability

*Plot specific windows. The floor plans depict a typical layout of this house type. For exact plot specification, details of external and internal finishes, dimensions and floor plan differences consult your sales executive. All dimensions are + or - 50mm and floor plans are not shown to scale. The kitchen layout and furniture positions are for indicative purposes only. The computer generated image is for illustrative purposes only and it is from an imaginary viewpoint within an open space area. Its purpose is to give a feel for the development, not an accurate description of each property. The illustration shows a typical Taylor Wimpey home of this type, but there are, however, variances from site to site. External materials, finishes, landscaping and the position of garages (where provided) may vary throughout the development. Properties may also be built handed (mirror image). Images may include optional upgrades at an additional cost. Please ask for further details. 77438_TWNE/December 2023.



The Brambleford

3 BEDROOM SEMI-DETACHED HOME, TOTAL 922 sq ft



GROUND FLOOR

Living

3.82m × 3.94m 9' 3" × 12' 11"

Kitchen/Dining

4.73m × 3.29m 15' 6" × 10' 11"



FIRST FLOOR

Bedroom 1

3.14m × 3.08m 10' 4" × 10' 1"

Bedroom 2

2.51m × 3.41m 8' 3" × 11' 3"

Bedroom 3

2.13m × 2.35m 7' 0" × 7' 9"



Discover more about this home





The Avonsford

2 BEDROOM SEMI-DETACHED HOME, TOTAL 705 sq ft



GROUND FLOOR

Living/Dining

3.61m × 4.47m 11' 10" × 14' 8"

Kitchen

1.85m × 4.34m 6' 1" × 14' 3"



FIRST FLOOR

Bedroom 1

11' 10" × 10' 5" 3.61m × 3.16m

Bedroom 2

3.61m × 2.23m 11' 10" × 7' 4"



Discover more about this home



Ways to buy

Everyone knows buying a new home is an exciting time. But it can be a stressful one too, which is why our sales executives and customer relations managers are there to help every step of the way, from your initial enquiry right through to opening the front door of your new home for the first time.




First time buyer?

Here's how we can help

Existing home owner?

Here's how we can help



Take your next step



Find your dream home on our website.



Book an appointment to view our show homes.



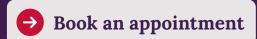
Take a virtual tour of our homes from the comfort of your sofa.



Have your questions answered by calling our sales executives on **0191 622 4358.**



Find out how we can get you moving with our buying schemes.











SEAHAM GARDEN VILLAGE South of the A182, Seaham, County Durham, SR7 8RN

CONTACT US ON 0191 622 4358

