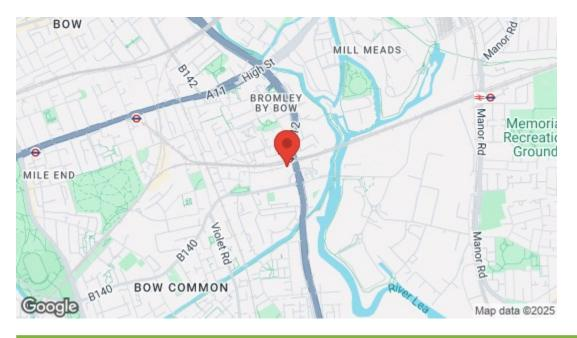





Jefferson Plaza, Hackney £2,500 Per Month 2 bed, Flat





EI7 Office
236 Hoe Street
E17 3AY
0203 397 9797
hello17@stowbrothers.com

>>> Ell Office

117a High Street
E11 2RL
0203 397 2222
hello11@stowbrothers.com

*** E4 Office

1 Bank Buildings,
The Avenue, E4 9LE
0203 369 6444
hello4@stowbrothers.com

stowbrothers.com

☐ ② У @stowbrothers






Features

- · Two Bed Apartment
- · Two Bathrooms
- · Incredible Skyline Views
- · 21st Floor
- · Balcony
- · Concierge · Residents Gym
- · Close To Bromely By Bow Station
- · Easy Access to The City

A two bedroom, two bathroom apartment with a private balcony, perched just below the pinnacle of landmark Marner Point. You're just a few steps from Bromley by Bow station and the River Lea, and a half hour stroll to the Thames.

From your splendidly elevated balcony you have striking, panoramic views all the way to the horizon and the classic City skyline.









WHAT ELSE?

- Mile End station is just two stops or twenty five minutes away, for the famously speedy Central and Elizabeth lines, opening up whole new swathes of the capital.
- Marner Point reception is as strikingly stylish as the rest of the development, with a welcoming atrium and 24 hour concierge. There's also a residents only gym.
- The comprehensive, varied nightlife of Stratford is around a half hour stroll away, along with the tremendous shopping and leisure giant of Westfield.



>>>> Request a viewing, E17: 0203 397 9797 / E11: 0203 397 2222 / E4: 0203 369 6444



>>> IF YOU LIVED HERE..

Your dual aspect, 220 square foot kitchen, lounge and diner is the undeniable heart of things. Not only do you have that glorious balcony, letting light pour in, but floor to ceiling windows along the other aspect frame similarly impressive views. Ash blonde engineered hardwood flows in from the hallway, while your kitchen's immaculately decked out in seamless glossy white cabinetry and smoky grey worktops, across from the balcony.

Elsewhere your principal bedroom sits resplendent in five star style, with floor to ceiling window opening up that incredible vista, soft pastel colour scheme and fitted wardrobes. There's an en suite here too, with walk in rainfall shower, oversized cream tilework and rich timber trim. Bedroom two's another double, your second bathroom is as smart as the first, and there's some handy extra storage in the hallway.

Bromley by Bow station is just moments from your new front gates. From here the District and Hammersmith & City tube lines will get you swiftly to the South Bank and Liverpool Street respectively. Your door to door City commute could easily be under a quarter of an hour. Riverside strolls along the Lea begin less than half a mile away, while the great green expanse of the Queen Elizabeth Olympic Park is just twenty minutes on foot.