



Owls Hoot Parkend Road

Bream, Lydney, GL15 6JX

£425,000













*** VIRTUAL TOUR AVAILABLE *** For sale is this individual and unusual chalet Bungalow with Annexe (created with accessible living in mind) effectively offering Two ground floor Bedrooms and Three first floor attic rooms currently being utilised as children's bedrooms.

The property benefits from landscaped gardens, chicken run, generous off road parking, car port & garaging, workshop & utility. Situated close to the village centre with its excellent range of amenities and nearby woodland walks.

The village of Bream benefits from a Post Office, Doctors surgery, Primary School, Public House, several shops, Library, Cricket Club and Rugby Club. Lydney town (approx. 3 miles away) offers a wide range of facilities including a variety of Shops, Banks, building societies and supermarkets, as well as a Sports Centre, Golf Course, Hospital, Doctors surgeries, Train Station, Primary and Secondary Schools.







Entrance Hallway:

Radiator, built-in store cupboard, exposed ceiling beams.

Inner Hallway:

Spiral stairs to first floor, exposed and sealed brick walling. The inner hall leads on through to the conservatory/dining room.

Lounge;

11'10" x 11'8" (3.63m x 3.58m)

UPVC double glazed window to front, feature fireplace, picture rails, brick chimney breast, exposed ceiling beams, radiator, open plan to:

Sitting Area;

11'10" x 10'5" (3.63m x 3.20m)

UPVC double glazed window to the side aspect, radiator, slate fireplace, exposed ceiling beams and wall panelling.

Bathroom;

11'10" x 11'5" (3.63m x 3.48m)

UPVC double glazed window to the side aspect, wooden floor, Jacuzzi bath with mixer shower, WC, wash hand basin, walk-in wet room with tiled floor and walling and electric shower, radiators, exposed ceiling timbers.

Utility Room;

11'10" x 7'5" (3.63m x 2.28m)

Doors to rear courtyard, storage area and garage.

Kitchen:

10'5" x 10'0" (3.20m x 3.07m)

Fitted with an extensive range of base and eye level units, gas cooker point, extractor hood, ceramic sink unit, radiator, power points, open plan to;

Conservatory/Dining Room;

15'5" x 12'9" (4.72m x 3.91m)

UPVC double glazed windows and patio doors to rear, double glazed roof, exposed brick walling, laminate flooring, power points.

Bedroom One (Off Entrance Hall);

11'10" x 11'8" (3.63m x 3.58m)

UPVC double glazed window to front, radiator, coved ceiling and access to:

En-Suite Shower Room;

8'6" x 3'10" (2.61m x 1.17m)

UPVC double glazed window to front, three piece suite, tiled splashbacks and flooring, shower cubicle with Triton electric shower, radiator.

Attic Rooms;

Spiral stairs to ATTIC ROOMS are located in the inner hall - Separated by stud partition walling so could easily be removed to create one large room or for the installation of a standard staircase.

Loft Room One;

11'6" x 10'2" (3.53m x 3.12m)

Access to rooms two and three, radiator.

Loft Room Two:

11'10" x 10'2" (3.63m x 3.12m)

Velux style roof light, WC, radiator.

Loft Room Three;

Toilet, sink and lighting.

Annexe:

(created with accessible living in mind)

Storm Porch;

Open plan to front patio area and covered pergola, door to side, patio doors to;

Open Plan Kitchen/Lounge/Dining Room;

23'0" x 13'9" (7.03m x 4.21m)

UPVC double glazed windows to front and side aspects, radiators, power points, Velux style roof lights, kitchen area fitted with modern base units, worktop space, tiled splashbacks, gas cooker point, door to;

Inner Lobby:

Built-in store cupboard, doors to Bedroom, Shower room and main residence.

Annexe Bedroom;

13'9" x 10'8" (4.21m x 3.27m)

UPVC double glazed window to rear, French doors to courtyard, built-in wardrobes, radiator.

Wet Room;

8'0" x 6'4" (2.44m x 1.95m)

WC, wash hand basin, shower, fully tiled, radiator, window to side.

Outside:

To the front aspect you'll find a beautiful landscaped fully enclosed by both hedging and walling. There is off road parking for numerous vehicles with gated access, resin pathway to the front entrances, patio area to the immediate front of the annexe kitchen area.

One will also find small outbuildings, a bird Avery, a UPVC double glazed door and porch area providing side access and a vast amount of privacy.

From the off-road parking area, one will find access to the right side

outbuildings which are vast. They comprise of a log store, sliding opening door, power and lighting, a workshop, utility area, access through to the rear courtyard having artificial grass and patio with gate into woodland.

Please refer to the aerial photographs to appreciate both the size of the gardens and location, access out onto the woodland area for thousands of acres of walking.









Consumer Notes: Dean Estate Agents Ltd have prepared the information within this website/brochure with care and co-operation from the seller. It is intended to be indicative rather than definitive, without a guarantee of accuracy. Before you act upon any information provided, we request that you satisfy yourself about the completeness, accuracy, reliability, suitability or availability with respect to the website or the information, products, services, or related graphics contained on the website for any purpose. Confirmation of the title, boundary plan, sellers situation must be confirmed with you before any expense is incurred.

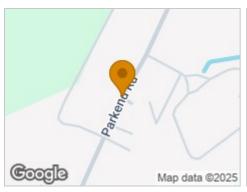
If there are any changes to the fixtures, fittings and relevant aspects of the property since the commencement of marketing, we have asked the vendor to notify us immediately. Please also confirm to your satisfaction the services connected to the property and any planning consents.

These details do not constitute any part of any Offer, Contract or Tenancy Agreement.

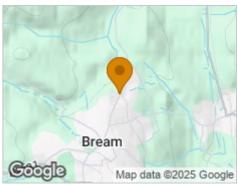
Photographs used for advertising purposes may not necessarily be the most recent photographs. Any reliance you place on such information is therefore strictly at your own risk. All photographic images are under the ownership of Dean Estate Agents Ltd and therefore Dean Estate Agents Ltd retain the copyright. You must obtain permission from the owner of the images to reproduce them.

Tenanted Property – we are not always able to show the most recent condition of a property due to tenants' privacy and we may choose to show the photographs of the property when it was last vacant to at least allow clients some idea of the internal condition. Therefore, we would of course, urge you to view the property before making any decisions to purchase or rent the property and before committing to any costs. An offer to purchase any property will be considered after a physical viewing has taken place.

Road Map Hybrid Map Terrain Map







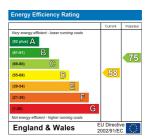
Floor Plan



Viewing

Please contact our Lydney Office on 01594 368202 if you wish to arrange a viewing appointment for this property or require further information.

Energy Efficiency Graph



These particulars, whilst believed to be accurate are set out as a general outline only for guidance and do not constitute any part of an offer or contract. Intending purchasers should not rely on them as statements of representation of fact, but must satisfy themselves by inspection or otherwise as to their accuracy. No person in this firms employment has the authority to make or give any representation or warranty in respect of the property.

