


A PLACE TO GROW





# YOUR CARE HAVE

The development at Martinshaw Meadow is named after Martinshaw Wood. Located between the villages of Ratby and Groby, Martinshaw Wood, combined with Pear Tree Wood and Burroughs Wood (also owned by The Woodland Trust), adds up to 390 acres (158 hectares) and is the largest continuous woodland area in Leicestershire and the National Forest. Perfect for scenic country walks, and exploring.



## **EXPERIENCE**










A highly sought-after area to live within Leicestershire, Ratby sits between the ancient forest of Charnwood and what was once Leicester Forest. With a history that stretches back to the Romans, Danes and Normans, annual community events that preserve and celebrate the past include Wakes Week, a Mummers Play and the Crow Pie Carnival.



The village has an excellent range of day-to-day amenities, with a new Co-op store, several hairdressers, a barber shop, a post office, three pubs and a primary school. Also, there is a village hall for local clubs, events and gatherings, and the Sports Club is home to the local football and cricket teams and a wide variety of recreational pursuits.

Neighbouring villages and market towns in the surrounding area include Hinckley, Market Bosworth, Ashby-de-la-Zouch, Coalville and Loughborough.

Photographs taken in and around the local area

#### **Thurcaston** Bradgate Park Markfield **Anstey** Mov Beaumont Leys Martinshaw Wood **Bradgate Heights** Groby Glenfield Kirby Muxloe Interchange **New Parks** cheston Newfoundpool Western Kirby Muxloe Interchange Park Kirby Frith Kirby Muxloe estern Park West End A47 Braunstone **lestcotes** Park Braunstone Astley Aylestor A426 Glen Parva Blaby

## KEEPING YOU CONNECTED

Ideally located for commuting by road or rail, Martinshaw Meadow is just one mile from Junction 21a & 22 of the M1 motorway and five miles from Leicester's city centre. Ratby also has a regular bus service to and from the city.

Other major road links include the A444 and A50, and the M1, M69 and M42 motorway networks are easily accessible for travel north, south and west, with East Midlands International Airport 13 miles away.

East Midlands Railway offers a fast service from Leicester to London St Pancras in 1 hour 13 mins and Birmingham New Street in 45 minutes.

Leicester train station	30 MIN
East Midlands Airport	19 MIN
Birmingham New Street	73 MIN
London St Pancras	149 MIN

BY CAR

Euston

Source: Google maps September 2022

141 MIN



## SITE PLAN

#### 2 BED



The Broadway Plots: 07,08,55,81,82

#### 3 BED



The Derry

Plots: 15,16,17,18,43,44,54,56,57



The Clara

Plots: 09,10,23,24,25,26,79,80,83,84



The Cullen

Plots: 05,06,21,22,47,66



The Emyvale

Plots: 03

#### 4 BED



The Greystones

Plots: 19,20,45,46,52,53



The Keel

Plots: 89,90



The Doyle



Plots: 14,50,51



The Howth

Plots: 02,12,13,73,74,77,78



The Kilberry Plots: 01,04

5 BED



The Kilmore

Plots: 11,75,76

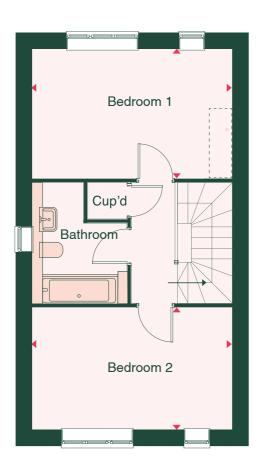


Affordable homes





#### FIRST FLOOR







PROPERTY DIMENSIONS	mm	Ft
KITCHEN	4,417 X 2,856MM	14'6" X 9' 4"
LIVING/DINING	3,190 X 5,447MM	10′ 6″ X 17′ 10″
BEDROOM 1	4,417 X 2,856MM	14'6" X 9' 4"
BEDROOM 2	4,417 X 2,699MM	14'6" X 8'10"



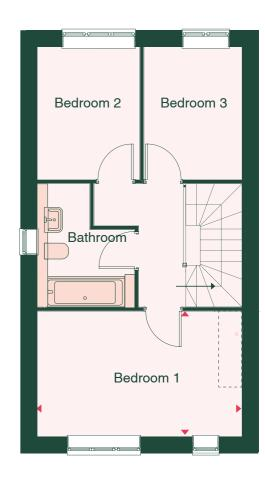
## THE DERRY



#### GROUND FLOOR

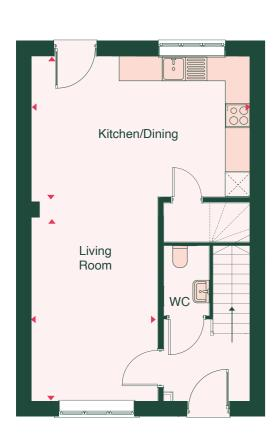


#### FIRST FLOOR

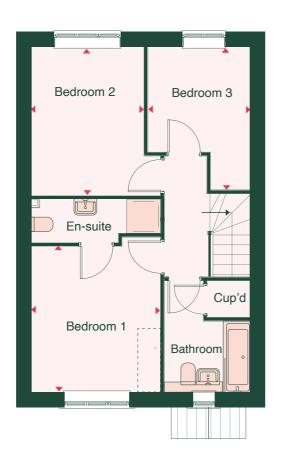




PROPERTY DIMENSIONS	mm	Ft
KITCHEN	4,417 X 2,856MM	14'6" X 9' 4"
LIVING/DINING	3,190 X 5,447MM	10′ 6″ X 17′ 10″
BEDROOM 1	4,417 X 2,699MM	14'6" X 8' 10"
BEDROOM 2	2,212 X 2,856MM	7′ 3″ X 9′ 4″
BEDROOM 3	2,112 X 2,856MM	6′ 11″ X 9′ 4″



#### FIRST FLOOR





PROPERTY DIMENSIONS	mm	Ft
KITCHEN/DINING	5,204 X 3,326MM	17'1" X 10'11"
LIVING	2,992 X 4,845MM	9′10″ X 15′11″
BEDROOM 1	3,058 X 3,447MM	10′0″ X 11′4″
BEDROOM 2	2,665 X 3,518MM	8′9″ X 11′7″
BEDROOM 3	2,446 X 2,490MM	8′0″ X 8′2″



## THE CULLEN

3 BEDROOM | 2 BATHROOM | SEMI-DETACHED | PLOTS: 05,06,21,22,47,66







PROPERTY DIMENSIONS	m m	Ft
KITCHEN/DINING	5,809 X 4,020MM	19'1" X 13'2"
LIVING	5,809 X 3,345MM	11′0″ X 19′1″
BEDROOM 1	4,516 X 3,028MM	14'10" X 9'11" (MAX)
BEDROOM 2	2,823 X 3,402MM	9′3″ X 11′2″
BEDROOM 3	2,893 X 3,195MM	9'6" X 10'6" (MAX)

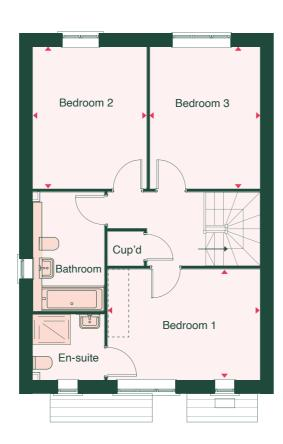
### THE EMYVALE

3 BEDROOM | 2 BATHROOM | DETACHED | PLOTS: 03

#### GROUND FLOOR

## Kitchen/Dining Living Room

#### FIRST FLOOR





PROPERTY DIMENSIONS	mm	Ft
KITCHEN/DINING	6,034 X 3,648MM	19′10″ X 12′0″
LIVING	4,192 X 5,048MM	13′ 9″ X 16′ 7″
BEDROOM 1	4,041 X 2,949MM	13′3″ X 9′ 8″
BEDROOM 2	2,919 X 3,763MM	9′ 7″ X 12′ 4″
BEDROOM 3	3,022 X 3,763MM	9′11″ X 12′ 4″



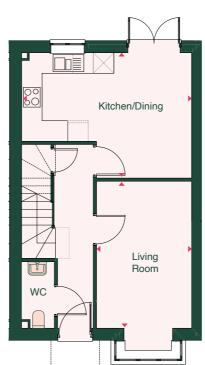
## THE GREYSTONES

4 BEDROOM | 1 BATHROOM | SEMI-DETACHED

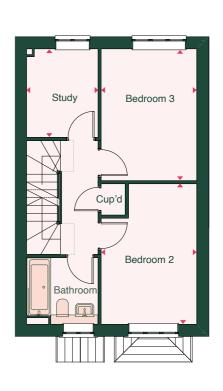
PLOTS: 19,20,45,46,52,53



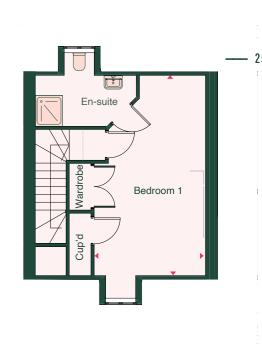




#### FIRST FLOOR



#### FIRST FLOOR



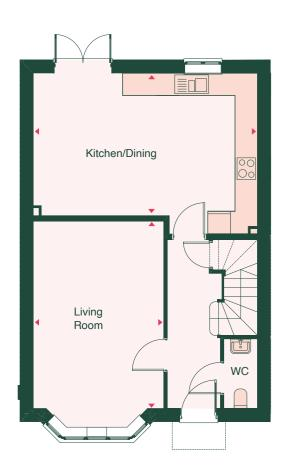


PROPERTY DIMENSIONS	m m	Ft
KITCHEN/DINING	4,979 X 3,666MM	14'4" X 12' 0" (MAX)
LIVING	4,300 X 2,788MM	14′ 1″ X 9′ 2″
BEDROOM 1	5,859 X 3,258MM	19' 3" X 10' 8" (MAX)
BEDROOM 2	4,111 X 2,798MM	13′ 6″ X 9′ 2″ (MAX)
BEDROOM 3	3,855 X 2,798MM	12′ 8″ X 9′ 2″
STUDY	2,088 X 2,590MM	6′11″ X 8′ 8″

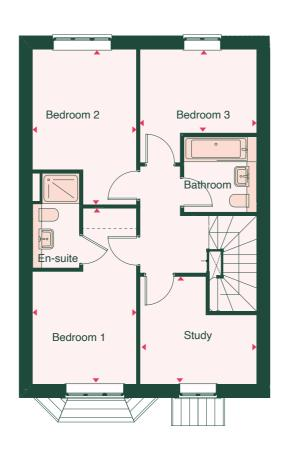
## THE KEEL

4 BEDROOM | 2 BATHROOM | SEMI-DETACHED | PLOTS: 89,90

#### GROUND FLOOR



#### FIRST FLOOR





PROPERTY DIMENSIONS	mm	Ft
KITCHEN/DINING	5,992 X 3,809MM	19′8″ X 12′6″
LIVING	5,000 X 3,486MM	16′5″ X 11′5″
BEDROOM 1	3,018 X 2,781MM	9'11" X 9'2" (MAX)
BEDROOM 2	4,159 X 2,781MM	13'8" X 9'2" (MAX)
BEDROOM 3	3,117 X 2,245MM	10′3″ X 7′4″
STUDY	3,117 X 2,883MM	10'3" X 9'6" (MAX)



## THE DOYLE

4 BEDROOM 2 BATHROOM DETACHED

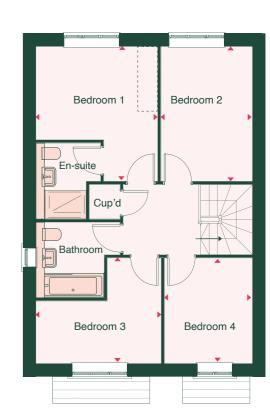
PLOTS: 14,50,51



#### GROUND FLOOR



#### FIRST FLOOR





PROPERTY DIMENSIONS	mm	Ft
KITCHEN/DINING	6,034 X 3,648MM	19'10" X 12'0"
LIVING	4,192 X 5,048MM	13′9″ X 16′7″
BEDROOM 1	3,391 X 3,763MM	11'2" X 12'4" (MAX)
BEDROOM 2	2,550 X 3,763MM	8'4" X 12'4"
BEDROOM 3	3,491 X 2,949MM	11'5" X 9'8" (MAX)
BEDROOM 4	2,450 X 2,949MM	8'0" X 9'8"

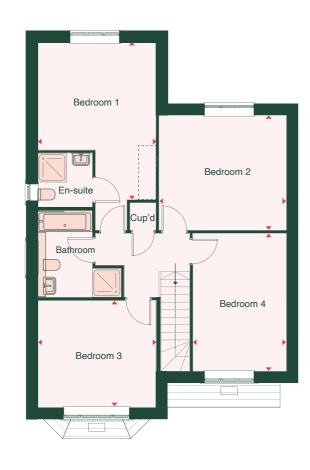
## THE HOWTH

4 BEDROOM | 2 BATHROOM | DETACHED | PLOTS: 02,12,13,73,74,77,78

#### GROUND FLOOR



#### FIRST FLOOR





PROPERTY DIMENSIONS	mm	Ft
KITCHEN/DINING	7,721 X 5,974MM	25'4" X 19'7" (MAX)
LIVING	3,671 X 5,197MM	12′1″ X 17′1″
UTILITY	1,722 X 2,257MM	5′8″ X 7′5″
BEDROOM 1	3,671 X 4,890MM	12'1" X 16'1" (MAX)
BEDROOM 2	3,957 X 3,574MM	13'0" X 11'9"
BEDROOM 3	3,671 X 3,328MM	12′1″ X 10′11″
BEDROOM 4	2,807 X 4,279MM	9'4" X 14'0"

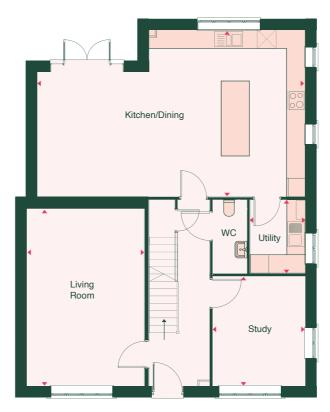


## THE KILBERRY

4 BEDROOM 3 BATHROOM DETACHED PLOTS: 01,04



#### GROUND FLOOR



#### FIRST FLOOR

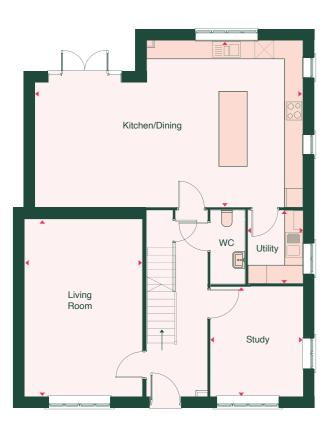




PROPERTY DIMENSIONS	mm	Ft
KITCHEN/DINING	8,621 X 5,359MM	28'3" X 17'7"
LIVING	3,787 X 5,696MM	12′5″ X 18′8″
STUDY	2,979 X 3,524MM	9′9″ X 11′7″
UTILITY	1,779 X 2,364MM	5′10″ X 7′9″
BEDROOM 1	5,021 X 4,412MM	16'6" X 14'6" (MAX)
BEDROOM 2	4,006 X 3,418MM	13'2" X 11'3" (MAX)
BEDROOM 3	3,866 X 3,481MM	12′8″ X 11′5″
BEDROOM 4	2,956 X 3,416MM	9′8″ X 11′3″

34 ----

THE KILMORE







PROPERTY DIMENSIONS	mm	Ft
KITCHEN/DINING	8,621 X 5,359MM	28′3″ X 17′7″
LIVING	3,787 X 5,696MM	12′5″ X 18′8″
STUDY	2,979 X 3,524MM	9'9" X 11'7"
UTILITY	1,779 X 2,364MM	5′10″ X 7′9″
BEDROOM 1	5,021 X 3,784MM	16'6" X 12'5" (MAX)
BEDROOM 2	3,866 X 3,053MM	12'8" X 10'0"
BEDROOM 3	4,006 X 3,405MM	13'2" X 11'2" (MAX)
BEDROOM 4	2,793 X 2,549MM	9'2" X 8'4"
BEDROOM 5	2,956 X 2,020MM	9′ 8″ X 6′ 8″




## LOCAL FOLICATION

Ratby and the surrounding area are ideal for families with an excellent choice of primary and secondary schools. In the village, Ratby Primary School has a 'Good' Ofsted rating, and the neighbouring Groby, which is just over one mile away and a 4-minute drive, has Elizabeth Woodville Primary School (Good), Lady Jane Grey Primary School (Outstanding) and Martinshaw Primary School (Good).

The choice of state secondary schools includes Bosworth Academy (Outstanding), Heath Lane Academy (Good), Brookvale Groby Learning Campus (Outstanding), and Dixie Grammar School, a popular independent school, in Market Bosworth.

Further education and vocational courses are available at Leicester College; De Montfort and Birmingham universities offer a wide range of foundation, undergraduate and postgraduate courses.







(12 mins/ 5 miles). Or for keen gardeners and a leisurely stroll, there is National Trust property, Stoneywell stately home and gardens (10 mins / 5 miles).

As you would expect, Leicester has many more options to discover and enjoy like the 360 indoor Play Centre, Leys Leisure Centre, Meridian Leisure Park for bowling and the latest blockbusters and an independent cinema and arts venue at the Phoenix Cinema & Arts Centre. Or for space enthusiasts, there is the National Space Centre.



DOOR

There is plenty to do, see and explore in Ratby and the local area. Starting with Martinshaw Wood on the edge of the village. Set across 103 hectares (254 acres), this vast and picturesque woodland is steeped in history and features a diverse range of habitats and wildlife. With links to the neighbouring woodlands and an extensive path network, it is a wonderful place to explore, go horse riding, walk or cycle.

For fun family days out, there is Twycross Zoo, a 28-minute drive away, or Tropical Birdland, a 10-minute drive and for more active days out, Treetop Adventure Golf (15 mins drive / 6.1 miles), Wacky Warehouse (28 mins / 12 miles) and Gorse Hill City Farm



## SUSTAINABLE ENVIRONMENT

As an established residential developer, sustainability is the greatest challenge facing our industry today and at Lagan Homes we recognise that everything we do has an impact on both people and the environment. We take pride in fulfilling our duty to operate as a responsible business and aim to continuously reduce our environmental impact, which is reflected in the way we design and build our homes leading to a reduction in our carbon footprint every year.

Increasingly, we employ green construction methods by reducing, recycling and reusing waste, to optimise resources and minimise disruption. Our building materials are responsibly sourced and we aim to ensure that our homes and communities are built in a way that is respectful of the plants and wildlife in the surrounding area.

Our new homes are designed with energy efficiency as a key consideration, using the latest technologies, methods and materials to help cut down carbon emissions. Such as;





High-efficiency
heating systems



Low energy lighting



Quality construction on-site



Energy efficient boilers

In turn these measures help to improve the quality of life for our customers by significantly reducing the cost it takes to run a new home in one of our newly created communities.

Every effort is made to combine the character of our exteriors with that of their locations. When buying a new-build home with Lagan Homes you can be certain that alongside the thoughtful design and high-quality specification, your home has been created to maximise energy efficiency. 100% of all our homes built in 2022 were rated EPC B or above, and by buying a new build home this will help reduce carbon emissions by more than 2.2 tonnes a year. On average this could mean as a new home owner you could save £3,100 on energy bills a year compared to an older house, keeping you warm in winter and saving you money for the more enjoyable things in life.

Disclaimer: Energy saving figures quoted are provided by the Home Builders Federation (HBF) Energy Report "Watt a Save" updated February 2023 based on the Government's Energy Price Guarantee (EPG) cap increase on 1 April 2023

## WHY CHOOSE LAGAN HOMES

Lagan Homes is a family company with over 40 years of experience building well-designed homes to the highest standards. We are committed to creating sustainable communities and environments for generations to come.

#### **Customer Care**

Our passion for customer care ensures we deliver a prompt and friendly customer experience, which includes our emergency call service.

#### Environmental

Our new homes are built with the latest energy-efficient technology and environmental considerations.

#### Safety & Security

Double glazing, window locks\*, multipoint locking system to main doors, smoke, heat and carbon monoxide detectors to current electrical appliances throughout, giving homeowners peace of mind. (\*excluding emergency escape windows).

#### New Home Warranty

All homes at Martinshaw Meadow come with a 10-year NHBC warranty.

#### Two Year Warranty

Every new Lagan Home comes with a two-year customer care warranty subject to NHBC guidelines.

#### Your New Home

Homeowners have the satisfaction of knowing that Martinshaw Meadow represents a team effort involving the dedication, commitment and expertise of our finest architects and craftsmen. Please see our detailed specification.

#### 5 Star Home Builder

Our commitment to excellent customer service and aftercare alongside our high level of expertise and dedication to build quality homes has been recognised for customer satisfaction with the Home Builders federation.









Markfield Road, Ratby, Leicester, LE6 OLS Head office: 01295 201050 www.lagan-homes.com







