

56 Summerlin Drive Milton Keynes, MK17 8FT



"Home Office"

Built in 2019 by Taylor Wimpey this well-presented semi-detached home is as good as new, boasting a beautiful interior, featuring an attractive position with double bedrooms and off-road parking for

Situated within the popular Woburn Sands, the property is conveniently located within walking distance to local schools, and the town centre.

Entrance is gained through a composite front door into a welcoming entrance hall boasting stairs rising to the first floor.

Beautifully appointed living room boasting an abundance of natural light, with a door leading into the kitchen/dining room.

Guest WC comprising a wash hand basin and a low-level WC.

Well-presented kitchen/dining room featuring wood effect flooring, space for a dining table and chairs and French doors to the rear garden.

The kitchen comprises a host of eye and base level units, a rolltop work-surface with attractive tiled splashback, a stainless steel sink with a mixer tap and draining board, an AEG double oven, a gas hob with a chimney hood extractor, a integrated dishwasher and washing machine.

Stairs rise to a naturally light first floor landing with a window to the side elevation.

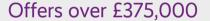
Impressive main bedroom boasting a generous window to the front elevation with space for wardrobes and an ensuite shower room.

Ensuite shower room comprises three-piece suite to include a shower cubicle, a wash hand basin and a low-level WC.

Bedrooms two also benefits from being double in size with space for large bed and a wardrobe.

Bedroom three boasting a generous window to the rear elevation.

Modern family bathroom comprises a three-piece suite incorporates a panel enclosed bath, a pedestal wash hand basin and a low-level WC.















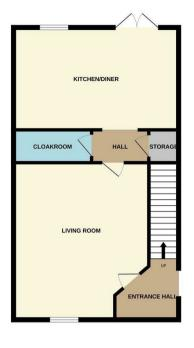








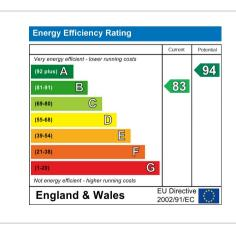
GROUND FLOOR 1ST FLOOR





Whilst every attempt has been made to ensure the accuracy of the floor plan contained here, measurement of doors, windows, norms and any other items are approximate and no responsibility is taken for any error, emission, or mis-statement. The plan is copyright to Simpson and Patriners and is for illustrative purposes and should only be used as such by any prospective purchaser. The services, systems and appliances shown have not be tested and on pastartice as to their operability can be given.







You may download, store and use the material for your own personal use and research. You may not republish, retransmit, redistribute or otherwise make the material available to any party or make the same available on any website, online service or bulletin board of your own or of any other party or make the same available in hard copy or in any other media without the website owner's express prior written consent. The website owner's copyright must remain on all reproductions of material taken from this website.

