

30 Cruickshank Grove Milton Keynes, MK8 0ED



"A Plot and Garden to Impress"

Set back from the road and positioned within a popular residential location, this fantastic semi-detached, property is sure to impress boasting a fantastic garden, two bedrooms, a garage and off-road parking!

Located within the popular area of Crownhill the property is within a stone's throw of the local schools, shops and amenities. Milton Keynes and Bletchley are just a short drive away with excellent commuter rail links to London.

Entrance is gained through a composite front door into an entrance hall with attractive vinyl flooring, space for coat and shoe storage and a door leads into the living room and stairs rising to the first floor.

Beautifully appointed living/dining room in excellent decorative order featuring high quality laminate flooring, a window to the front elevation and a door leading into the kitchen.

The kitchen boasts continued laminate flooring, space for a dining table and chairs and a door to the rear garden.

The kitchen comprises a host of eye and base level units, a roll top work-surface, ceramic wall tiles, a butler sink with a mixer tap, an electric oven, a four-ring gas hob, and space for a washing machine, and an integrated fridge freezer.

The main bedroom benefits from being double in size with built-in wardrobes and an en-suite shower room.

En-suite comprising a three-piece suite with a shower cubical, wash hand basin and low level wc.

The second bedroom offers a generous single bedroom or study, perfect for those working from home.

Bathroom comprising a heated towel rail and a white three-piece suite to include a panel bath with a shower over, wash hand basin and a low-level WC.

The rear garden is larger than you'd expect and has been well maintained by the current owners. The garden features a paved area with ample space for a garden table and chairs, perfect for outdoor entertaining, a generous lawn and a timber gate leading to the front.











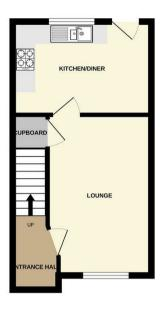


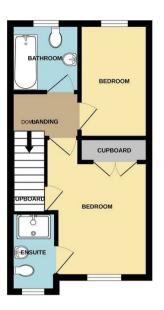






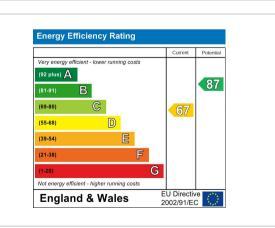
GROUND FLOOR 1ST FLOOR





Whist every attempt has been made to ensure the accuracy of the floor gian contained here, measureme of doors, windows, norms and any other items are approximate and no responsibility is taken for any error, omission, or mis-statement. The plan is copyright to Simpson and Partners and is for illustrative purposes and should only be used as such by any prospective purchaser. The services, systems and appliances shown have not be tested and no guarantee as to their operatible; can be given







You may download, store and use the material for your own personal use and research. You may not republish, retransmit, redistribute or otherwise make the material available to any party or make the same available on any website, online service or bulletin board of your own or of any other party or make the same available in hard copy or in any other media without the website owner's express prior written consent. The website owner's copyright must remain on all reproductions of material taken from this website.

