


The Kingshill

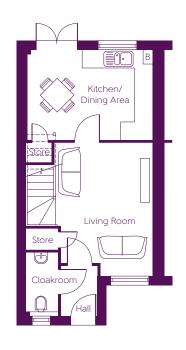
2 BEDROOM HOME

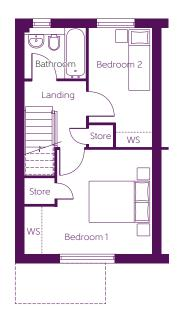




The Kingshill

2 BEDROOM HOME





Ground Floor

Kitchen/Dining Area Living Room 4.16m x 3.00m 4.44m x 3.27m (max)

13'8" × 9'10" 14'7" × 10'9" (max) (max) First Floor

Bedroom 1

Bedroom 2

4.26m x 3.47m (max)

3.98m x 2.12m

14′0″ × 11′5″

13'1" x 6'11"

WS - Optional fitted wardrobe space B - Boiler ---- - Reduced head height

The items shown in this key may be subject to change, and positions could vary from those indicated on this floorplan. Please refer to Sales Advisor for details of your selected plot. Computer generated image shown overleaf. External finishes, landscaping and configuration may vary from plot to plot. Please refer to Sales Advisor for further details. All dimensions are approximate and should not be used for carpet sizes, appliance spaces or furniture. We operate a policy of continuous improvement and individual features such as kitchen and bathroom layouts, doors, windows, garages and elevational treatments may vary from time to time. Consequently these particulars should be treated as general guidance only and do not constitute a contract, part of a contract or a warranty.