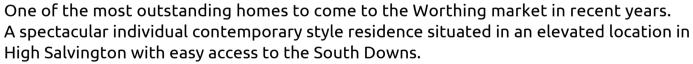


Celandine Honeysuckle Lane, Worthing, BN13 3BT Offers In Excess Of £1,250,000







The house itself is situated on a delightful secluded plot with the gardens having a bright South/West aspect. Offering deceptively spacious and versatile accommodation INTERNAL VIEWING A MUST







- Beautiful Gardens
- Luxury Contemporary Home
- Favoured High Salvington
- Versatile accommadation
- Four double bedrooms
- Three reception rooms
- Annexe/ Studio/Cinema Room
- Double garage





















Property Overview

Built in 2012 this stunning contemporary bespoke built home offers versatile accommodation with many unique design features.

The accommodation briefly comprises, entrance porch, living room and kitchen, utility room, study, cloakroom and guest bedroom with ensuite, Wc and a feature decked veranda. Oak stairs lead down from the living area to a 'showcase' family room with vaulted ceiling and mezzanine feature.

The first floor boasts a split level galleried landing with vaulted ceiling which overlooks the family room, there are three bedrooms with two having en-suite facilities and a family bathroom. Externally there is a self contained annexe/studio with an en-suite which is currently used as a cinema room, private driveway with ample parking facilities leading to a detached double garage. The gardens are beautifully arranged and offer a great degree of seclusion.

Just some of the features include, gas fired central heating with under floor heating to the ground floor and radiators to the first, aluminium smart system double glazed windows and bi-fold doors, natural oak Karndean flooring to the entire ground floor and a residential sprinkler system throughout.

Entrance Porch

With double glazed door and inner hall leading to a stunning open plan living/kitchen area.

Stunning Living Room and Luxury Kitchen

14.20 x 6.50 (46'7" x 21'4")

Central double sided 12kw Firebelly 2 log burner, natural oak Karndean floor to entire ground floor. TV point. Storage cupboard. Double glazed door opening out onto patio.

Luxury Dove Grey second nature kitchen comprising: 2 fitted ovens and integrated oven/microwave. Integrated full height fridge, integrated full height freezer. Integrated dishwasher. 1 and ½ bowl black Franke sink. Grey silestone worktop. Breakfast bar island with induction hob and stainless steel extractor above. TV point. Telephone point. Under floor heating controller. Doble glazed windows and Bi-fold doors opening onto patio.

Utility Room

2.59 x 2.01 (8'6" x 6'7")

Matching Dove grey second nature units. Grey siliestone work top. Inset 1 and ½ stainless steel sink. Cupboards with hanger space. Space for washing machine and tumble dryer. Boiler. Consumer unit. Sprinkler control panel. 'Worcester' gas fired boiler.

Study

2.79 x 1.98 (9'2" x 6'6") Double glazed window.

Spectacular Family Room

6.10 x 4.29 (20'0" x 14'1")

Accessed from oak stairs from the living room. Vaulted ceiling with mezzanine. Double glazed windows and dual aspect bi-fold doors. Under floor heating control. TV point. Storage cupboard. Opens out onto veranda.

Guest Bedroom

4.19 x 3.71 max (13'9" x 12'2" max)

Double fitted cupboard. TV point. Under floor heating control. Double glazed French doors leading out to decked veranda.

En-suite

Fully tiled. Walk in shower. Chrome heated towel rail. Close coupled wc. Vanity unit with wash hand basin and cupboard under. Double glazed window.

Ground Floor Wc

Fully tiled. Modern suite comprising: Close coupled wc. Vanity unit with wash hand basin and cupboard under. Chrome heated towel rail. Double alazed window.

First Floor

Stairs from living area rising to:

Split Level Galleried Landing

With vaulted ceiling and feature double glazed window. Storage cupboards with one housing 300L Megaflow tank and laundry space.

Master Bedroom

4.70 x 4.50 (15'5" x 14'9")

Double glazed french doors with Juliette balcony and integrated window blinds. Built in wardrobes. Small recess with kitchenette area having inset sink unit.

En-Suite

Panelled bath. Shower. Close coupled wc. Vanity unit with sink and storage cupboard. Heated chrome towel rail. Radiator. Two Velux windows

Bedroom Two

4.50 x 4.19 (14'9" x 13'9")

Double gazed french doors leading out Juliette balcony. Integrated window blinds. Radiator.

Bedroom Three

3.81 x 3.71 (12'6" x 12'2")

Built in wardrobe cupboard. Radiator. Double glazed window. Integrated window blinds.

En-Suite

Fully tiled. Walk in shower. Low level wc. Vanity unit with sink and storage cupboard. Two Velux windows. Chrome heated towel rail.

Bathroom

Fully tiled. Two Velux windows. Close coupled wc. Tiled panelled bath. Vanity unit with sink and cupboard under. Chrome heated towel rail.

Stunning South/West Gardens

Secluded with feature Hardwood Balau decking. Covered area with built in seating. Majority laid to lawn with mature trees and shrub borders. Pergola. Log store.

Secluded Rear Courtyard

Composite decking with gravelled area. Garden shed.

Private Gated Driveway

Blocked paved providing parking for several vehicles and leading to:

Double Garage

5.79m x 6.10m (19'0" x 20'0")

Giving two times 19ft X10ft garage bays with electrically operated Hormann sectional garage doors. Both with LED down lighters and electric. Personal door to garden.

Annexe, Studio, Cinema Room.

4.50 x 4.32 (14'9" x 14'2")

Presently used as a state of the art home theatre. Insulated timber framed building with pitched and slated roof. Fitted storage units. Electric radiator. EN-SUITE. Fully tiled shower room/wc. Walk in shower with independent 'Mira' shower unit. Close coupled wc. Vanity unit with wash hand basin and cupboard.


Required Information

Council tax band: G

Draft version: 1

Note: These details have been provided by the vendor. Any potential purchaser should instruct their conveyancer to confirm the accuracy.











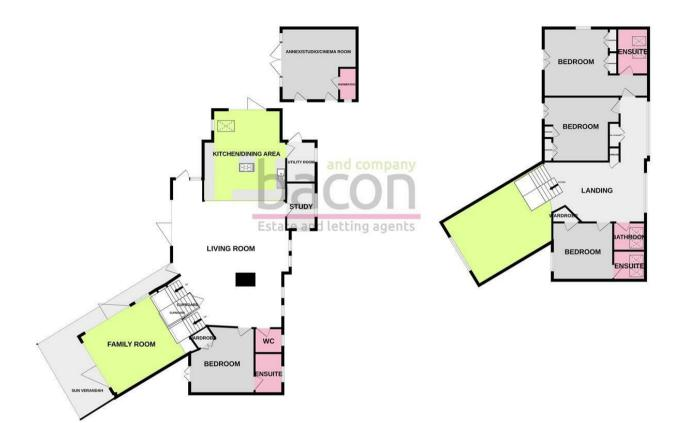






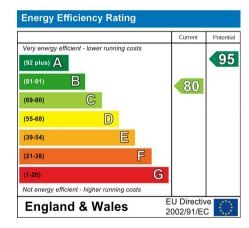


GROUND FLOOR 1ST FLOOR



Whilst every attempt has been made to ensure the accuracy of the floorpian contained here, measurements of dones, wendow; cross and any other items are approximate and responsibility is taken for any enror, omission or mis-statement. This plan is for illustrative purposes only and should be used as such by any prospective purchaser. The splan is for illustrative purposes only and should be used as such by any prospective purchaser. The splan is for illustrative purposes only and should be used as such by any prospective purchaser. The splan is for illustrative purposes only and should be used to such as the splan in the s





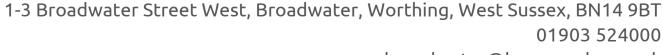
These particulars are believed to be correct, but their accuracy is not guaranteed. They do not form part of any contract. The services at this property, ie gas, electricity, plumbing, heating, sanitary and drainage and any other appliances included within these details have not been tested and therefore we are unable to confirm their condition or working order.







baconandco.co.uk



01903 524000