

ST. MARGARETS

ST. MARGARETS VILLAGE, ROSSLYNLEE, MIDLOTHIAN, EH25 9QF





ST. MARGARETS HOME TO MORE

There's something rather special about a Robertson home. Each one is unmistakable. With more of the things that matter, like space, light, clever layouts and thoughtful features you won't believe we've even thought of. Create lively family places, spaces for catching up and quiet hideaways made for working from home. However you live in yours, it's home to more.



SPACE YOU CAN LOSE YOURSELF IN

Welcome to rooms that are large and beautifully proportioned, with ceilings that are higher than you'd expect. It's not just a feeling of space, it is space. From cinema rooms to garden rooms, from utility rooms to dressing rooms, there's a place for everything here.

Kitchens are big, bright and open plan with breakfast bars, and extra room for sofas to relax and socialise. Most of our bedrooms are double sized with plenty of storage, many with en-suites or Jack and Jill bathrooms.

Whichever space you're in, you'll find the same quality of design and finish right down to the smallest details.





THERE'S LIGHT. THEN THERE'S MAKING THE MOST OF EVERY RAY

Even on the dullest days, natural light floods through a Robertson home. It's all thanks to the beautiful arrangement and placement of the windows in every room, especially the one in the Garden Room. Each one has a statement Cathedral-style window — one of Robertson Homes' signature features. Its size and impeccable design is in perfect unison with the scale of the room and height of the ceiling.

It also gives you a beautiful view of the great outdoors, whether this is over your private garden or offering a tantalising glimpse of the natural surroundings beyond the home. Letting the outdoors in by encouraging a flow of natural daylight, not only makes your home look even more spacious but it can help support feelings of well-being all year round.









QUALITY IN EVERY DELICIOUS DETAIL

You can see the quality in our kitchens on every surface and around every corner. Not just the finish, but the millimetre-perfect fitting and the choice of modern appliances. Beautifully designed and equipped, you can choose from a selection of colours and styles. And if you're looking for something even more special, there's a luxury upgrade option in both the kitchen and utility room.

Crafted units have soft-close doors and drawers with the option to add an integrated wine cooler. Appliances such as ovens, microwaves, 4 or 5 zone induction hobs by AEG and integrated dishwashers and fridge-freezers from Zanussi are included as standard. As is a 1.5 bowl stainless steel sink with drainer and chrome mixer tap.

Everything is stylishly and softly lit by slimline LED lighting and downlighters, controlled from satin chrome switch plates.











STYLE THAT'S MADE WITH SUBSTANCE

From pampering nights to getting the family ready for bed, it's all done in sumptuous style here. We've chosen contemporary sanitary ware by top international brand Laufen, complemented by stylish chrome taps and fittings by Hansgrohe. There's a choice of wall tiling* from the Porcelanosa range, with half-height tiling around the bath, plus full-height tiling around showers.

Each bathroom, en-suite and cloakroom features elegant design and superior specification. En-suites have thermostatic showers, with low-profile trays and quality glass and chrome doors, cabinets and fittings. Family bathrooms and primary en-suites have heated towel rails and modern downlighters.

*Subject to construction stage





EVERYTHING YOU WOULDN'T EXPECT

There's no such thing as everyday here. Instead get more from living every day in rooms designed with real purpose, function and joy. Cinema rooms turn film nights into family adventures, utility rooms take the drama out of dirty boots and mucky paws, and studies can transform your workspace into a virtual sanctuary. From dressing rooms to garden rooms, from wine coolers to warming drawers, whatever you enjoy doing, you'll find your perfect space here.





THERE'S LOCATION. THEN THERE'S BEING IN JUST THE RIGHT PLACE

If you're searching for an idyllic countryside lifestyle that's also close to the city, look no further. Set within picturesque parkland, with scenic woodland walks on your doorstep and a new playpark within walking distance, St. Margarets is a new village that's centred around the stunning conversion of the historic Grade C hospital designed by Scottish Architect, William Lambie Moffatt.

Locations like this really are very special indeed.

Time to enjoy breathtaking views, with easy access to the rich array of activities the area has to offer.

Marvel at the world famous Rosslyn Chapel and its ornate carvings, explore William Wallace's hideout at Wallace's Cave and lose track of time as you amble through Roslin Glen Country Park.

Roslin village is close by and home to everyday essentials like convenience stores, eateries, a post office and medical centre. You'll find an even bigger

range of shops and restaurants at nearby Straiton and Penicuik, including Next and M&S Food.

You're also within easy reach of schools and further education options including two local primary and two secondary schools, the University of Edinburgh, Heriot-Watt University, Edinburgh Napier University, Queen Margaret University, Edinburgh College and the independent art college, Leith School of Art.

St. Margarets is just seven miles south of Edinburgh so you're perfectly placed to commute to the city. Travel by village bus, via Eskbank railway station or go by car. The City of Edinburgh Bypass takes you to Edinburgh Airport, and the M8 and M9 motorways link you to Central Scotland.



ST. MARGARETS DEVELOPMENT PLAN



GUIMARD

EVERETT GARDEN ROOM

JACOBSON GARDEN ROOM

LAWRIE GARDEN ROOM

LEONARDO GARDEN ROOM

MACKINTOSH GARDEN ROOM

EVERETT GRAND

MITCHELL GARDEN ROOM

LAWRIE GRAND

LEONARDO GRAND

MURRAY GARDEN ROOM

NASMYTH GARDEN ROOM

NEWMAN GARDEN ROOM

STEWART GARDEN ROOM

DENOTES OPPOSITE HANDING

* DENOTES GABLE WINDOWS











A HOME THAT KEEPS

surfaces, tiling and door choices."

Ryan Thomson,

Finishing Touches Manager

"Every Robertson home comes with superior specification included as standard, but because we understand that you may want to make your home unique to you, we've developed a wide range of finishing touches for you to choose from including upgraded appliances like a larger hob, warming drawer or wine cooler, luxury work

ON GIVING



	✓ INCLUDED - NOT APPLICABLE ◆ OPTIONAL EXTRA* ■ CUSTOMER CHOICE*	ELLIOT GARDEN ROOM	GUIMARD	EVERETT GARDEN ROOM	JACOBSON GARDEN ROOM	LAWRIE GARDEN ROOM	LEONARDO GARDEN ROOM	MACKINTOSH GARDEN ROOM	EVERETT	MITCHELL GARDEN ROOM	LAWRIE GRAND	LEONARDO GRAND	MURRAY GARDEN ROOM	NASMYTH GARDEN ROOM	NEWMAN GARDEN ROOM	STEWART GARDEN ROOM
	Stainless Steel 1.5 bowl sink with chrome mixer tap	✓	1	1	✓	/	✓	1	1	/	/	/	/	/	/	/
	Stainless Steel single oven by AEG and stainless steel Microwave in tall unit by AEG	1	/	/	1	/	1	1	1	/	1	1	1	/	1	/
	Fully integrated Fridge/Freezer by ZANUSSI	1	/	/	1	/	/	/	1	/	1	1	1	/	1	/
	Induction hob – 4 Zone by AEG with extractor by Electrolux	1	/	/	1	/	_	-	_	-	_	-	_	_	-	-
	Induction hob – 5 Zone by AEG with stainless steel extractor by Electrolux	•	•	•	•	•	/	/	1	/	1	/	1	1	1	/
neu	Induction hob – 800mm wide 4 zone venting hob by Miro	_	_	_	_	_	_	_	_	_	_	_	/	_	-	/
Kitchen	Fully integrated Dishwasher by ZANUSSI	1	/	/	1	1	/	/	1	1	/	/	/	1	/	/
	All switchplates and sockets to kitchens to be satin chrome with white inserts	1	1	/	1	/	1	/	1	/	/	/	/	/	/	/
	Choice of worktops from a selection of Composites and upstand to match*	-	-			-	-		-			-		-		
	Worktop upstand to match main worktop*	1	1	/	1	1	1	1	1	/	1	/	1	1	/	/
	Stainless Steel single bowl sink with drainer and chrome mixer tap in utility	1	1	_	1	/	1	/	_	/	/	/	/	/	/	/
	Downlighters [†]	1	1	/	1	/	1	1	1	/	1	/	/	/	/	/
	LAUFEN VAL slimline basin with HANSGROHE mixer tap, push-open waste	1	/	/	1	1	/	/	1	1	/	/	/	1	/	/
S	LAUFEN under-basin vanity unit to Primary bedroom en-suite	-	-			-	-		-	-		-		-		
-suite	LAUFEN PRO back to wall pan with slimline soft close seat and dual flush reef plate	1	/	/	1	1	/	/	1	1	/	/	/	1	/	/
& en	Thermostatic bath shower mixer HANSGROHE Ecostat to family bathroom	1	/	/	1	1	/	/	1	1	/	/	/	1	/	/
Moc	Thermostatic shower HANSGROHE to en-suites	1	/	/	1	1	/	/	1	1	/	/	/	1	/	/
Bathroom & en-suites	PORCELANOSA Half-height tiling to 3 walls around bath and tiled bulkhead with chrome tile edging, full height tiling to shower			٠	•						•		•	•	•	
	Waterproof downlighters in main bathroom and en-suite 1	✓	✓	/	✓	1	✓	/	1	1	✓	/	✓	1	✓	/
sec	Wardrobe to Primary Bedroom to be solid or glazed doors and to include internal pack*	_	_		-	-	_	-	-	_	-	_	-	_	-	-
Wardrobes	Walk-in-wardrobe	✓	1	-	✓	_	1	_	1	/	1	_	_	/	/	/
×a	Wardrobe to bedroom 2 to be solid or glazed doors and to include internal pack	-	-			-	-	-	-	-	-	-	-	-		
	High performance entrance door and security light to rear door	✓	1	1	✓	1	✓	1	1	1	1	1	✓	1	✓	/
<u></u>	Alarm	✓	1	1	✓	1	1	1	1	1	1	1	/	1	✓	/
xtern	Turfed front garden	1	1	1	1	1	1	1	1	1	1	1	1	/	1	/
Security & external	Fencing with gate	1	1	1	1	/	1	1	1	1	1	1	1	1	1	/
urity	Monoblock driveway	1	1	1	1	1	1	1	1	1	1	/	1	1	1	1
Sec	External tap	•	•	•	•	•	•	•	•	•	•	•	•	•	•	•
	Slabbing / Patio to rear of house	1	/	/	1	1	/	/	/	1	/	/	/	1	/	1

*Subject to construction stage †Downlighters not to utility

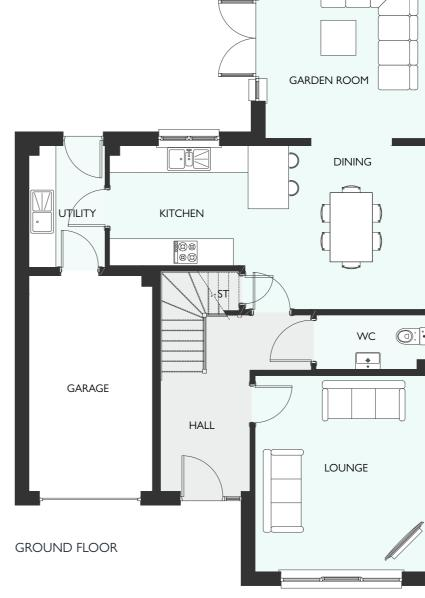
ELLIOT GARDEN ROOM

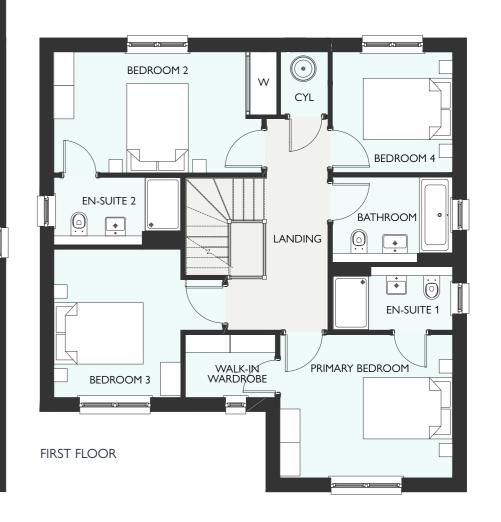


GROUND FLOOR	METRIC	IMPERIAL
FIRST FLOOR	METRIC	IMPERIAL
FIRST FLOOR	PIETRIC	IMPERIAL
Primary Bedroom	3865 × 3207	12' 8" × 10' 6"

Ill dimensions are shown as maximum. Often taken to oorways, bedrooms include wardrobes where applicable. Vet rooms include showers and baths. Kitchens, where pen plan, are taken to breakfast bars/worktops. The argest measurement is noted first whether this be ength or width. All sizes are deemed to be +/-50mm construction industry tolerance).







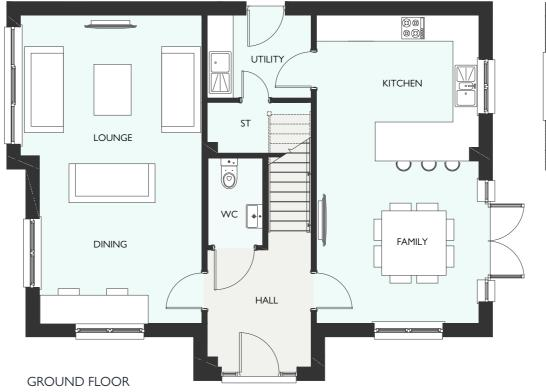
GUIMARD

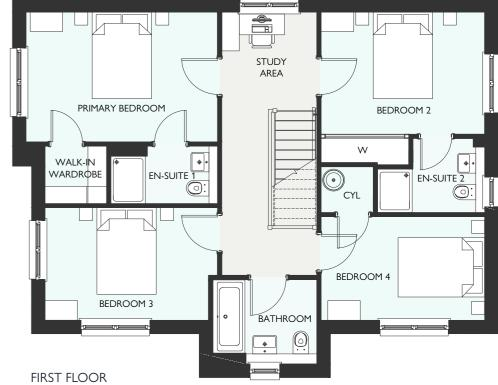


GROUND FLOOR	METRIC	IMPERIAL
FIRST FLOOR	METRIC	IMPERIAL

All dimensions are shown as maximum. Often taken to doorways, bedrooms include wardrobes where applicable Wet rooms include showers and baths. Kitchens, where open plan, are taken to breakfast bars/worktops. The largest measurement is noted first whether this be length or width. All sizes are deemed to be +/-50mm (construction industry tolerance).

FOUR BEDROOM DETACHED HOME
WITH DETACHED GARAGE
1641 SQUARE FEET





EVERETT GARDEN ROOM



GROUND FLOOR	METRIC	IMPERIAL
FIRST FLOOR	METRIC	IMPERIAL
Primary Bedroom	METRIC 5332 x 4354	IMPERIAL 17' 6" × 14' 3"

All dimensions are shown as maximum. Often taken to loorways, bedrooms include wardrobes where applicable. Wet rooms include showers and baths. Kitchens, where upen plan, are taken to breakfast bars/worktops. The argest measurement is noted first whether this be ength or width. All sizes are deemed to be +/-50mm construction industry tolerance).



FOUR BEDROOM DETACHED HOME
WITH INTEGRATED GARAGE
1671 SQUARE FEET



FIRST FLOOR

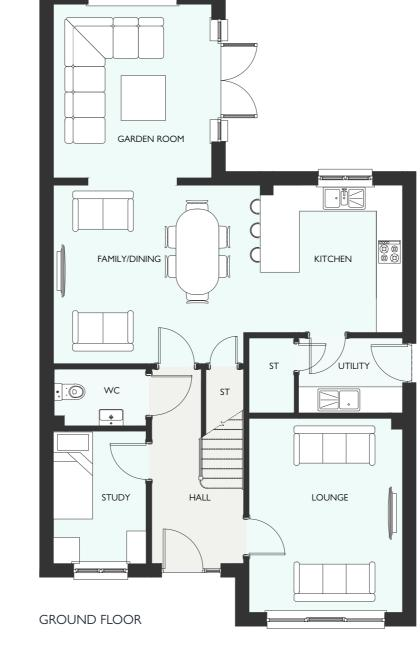
GROUND FLOOR

JACOBSON GARDEN ROOM

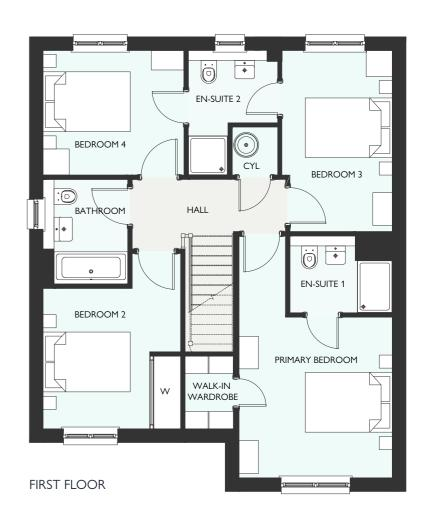


GROUND FLOOR	METRIC	IMPERIAL
FIRST FLOOR	METRIC	IMPERIAL
FIRST FLOOR Primary Bedroom	METRIC 5560 × 3526	18' 3" × 11' 7"

All dimensions are shown as maximum. Often taken to doorways, bedrooms include wardrobes where applicable Wet rooms include showers and baths. Kitchens, where open plan, are taken to breakfast bars/worktops. The largest measurement is noted first whether this be length or width. All sizes are deemed to be +/-50mm (construction industry tolerance).



FOUR BEDROOM DETACHED HOME
WITH DETACHED GARAGE
1751 SQUARE FEET

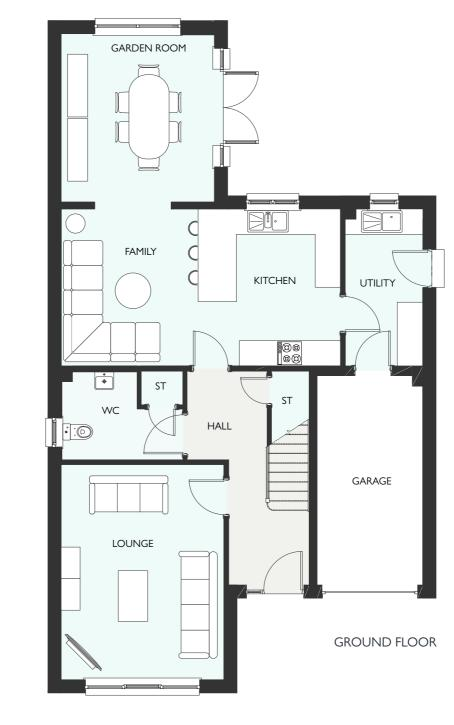


LAWRIE GARDEN ROOM

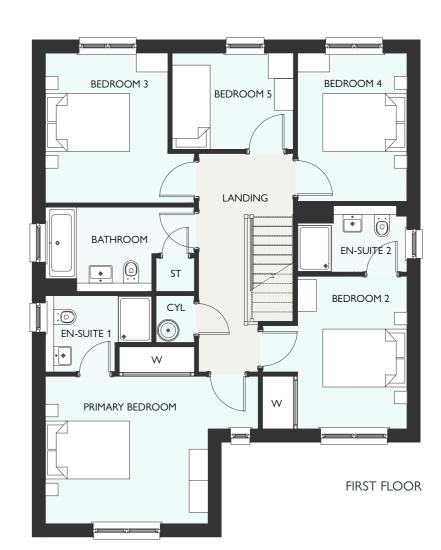


GROUND FLOOR	METRIC	IMPERIAL
FIRST FLOOR	METRIC	IMPERIAL
Primary Bedroom	3864 × 3501	12' 8" × 11' 6"

All dimensions are shown as maximum. Often taken to doorways, bedrooms include wardrobes where applicable Wet rooms include showers and baths. Kitchens, where open plan, are taken to breakfast bars/worktops. The largest measurement is noted first whether this be length or width. All sizes are deemed to be +/-50mm (construction industry tolerance)



FIVE BEDROOM DETACHED HOME
WITH INTEGRATED GARAGE
1850 SQUARE FEET

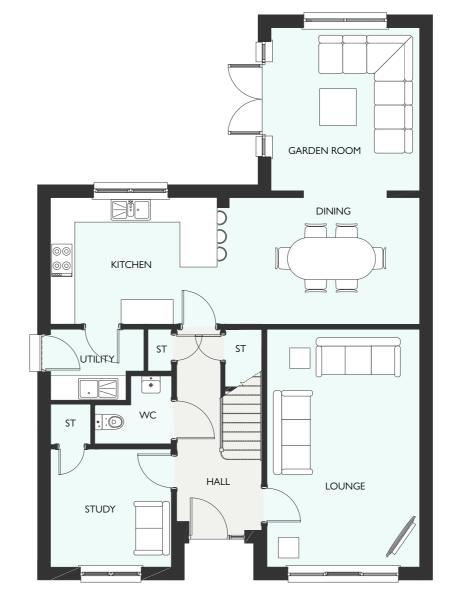


LEONARDO GARDEN ROOM



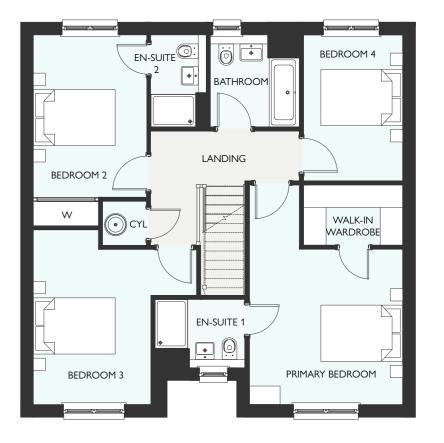
GROUND FLOOR	METRIC	IMPERIAL
FIRST FLOOR	METRIC	IMPERIAL
FIRST FLOOR Primary Bedroom	METRIC 5374 × 3749	IMPERIAL 17' 8" × 12' 4"

All dimensions are shown as maximum. Often taken to doorways, bedrooms include wardrobes where applicable. Wet rooms include showers and baths. Kitchens, where upen plan, are taken to breakfast bars/worktops. The argest measurement is noted first whether this be ength or width. All sizes are deemed to be +/-50mm construction industry tolerance).



GROUND FLOOR

FOUR BEDROOM DETACHED HOME
WITH DETACHED DOUBLE GARAGE
1878 SQUARE FEET



LOOR FIRST FLOOR

MACKINTOSH GARDEN ROOM



GROUND FLOOR	METRIC	IMPERIAL
FIRST FLOOR	METRIC	IMPERIAL
Primary Bedroom	5161 × 3414*	16' 11" × 11' 2"*

1ax

All dimensions are shown as maximum. Often taken to doorways, bedrooms include wardrobes where applicab Wet rooms include showers and baths. Kitchens, where open plan, are taken to breakfast bars/worktops. The largest measurement is noted first whether this be length or width. All sizes are deemed to be +/-50mm (construction industry tolerance).



FIVE BEDROOM DETACHED HOME WITH INTEGRATED DOUBLE GARAGE 1980 SQUARE FEET



EVERETT GRAND

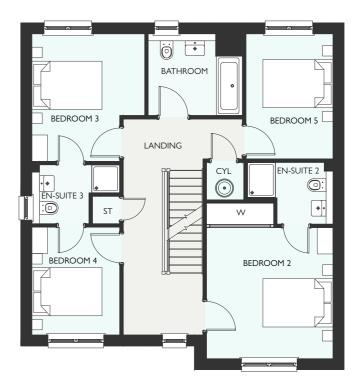


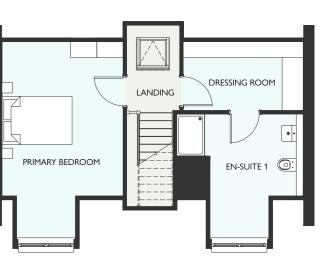
GROUND FLOOR	METRIC	IMPERIAL
FIRST FLOOR	METRIC	IMPERIAL
SECOND FLOOR	METRIC	IMPERIAL

All dimensions are shown as maximum. Often taken to doorways, bedrooms include wardrobes where applicabl Wet rooms include showers and baths. Kitchens, where open plan, are taken to breakfast bars/worktops. The largest measurement is noted first whether this be length or width. All sizes are deemed to be +/-50mm (construction industry tolerance).

FIVE BEDROOM DETACHED HOME
WITH INTEGRATED GARAGE
2118 SQUARE FEET







GROUND FLOOR FIRST FLOOR SECOND FLOOR

MITCHELL GARDEN ROOM

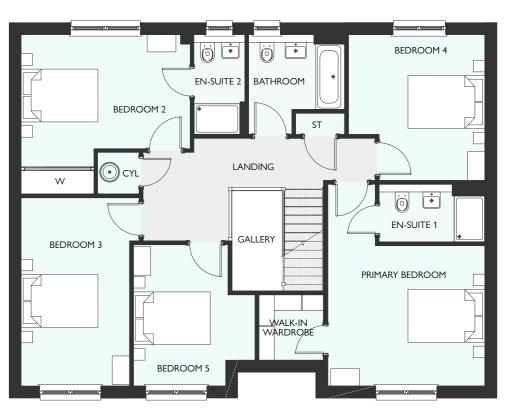


GROUND FLOOR	METRIC	IMPERIAL
FIRST FLOOR	METRIC	IMPERIAL

All dimensions are shown as maximum. Often taken to loorways, bedrooms include wardrobes where applicable. Wet rooms include showers and baths. Kitchens, where upen plan, are taken to breakfast bars/worktops. The largest measurement is noted first whether this be length or width. All sizes are deemed to be +/-50mm construction industry tolerance).

FIVE BEDROOM DETACHED HOME
WITH INTEGRATED DOUBLE GARAGE
2193 SQUARE FEET





LAWRIE GRAND



GROUND FLOOR	METRIC	IMPERIAL
FIRST FLOOR	METRIC	IMPERIAL
SECOND FLOOR	METRIC	IMPERIAL

SIX BEDROOM DETACHED HOME WITH INTEGRATED GARAGE 2282 SQUARE FEET



SECOND FLOOR

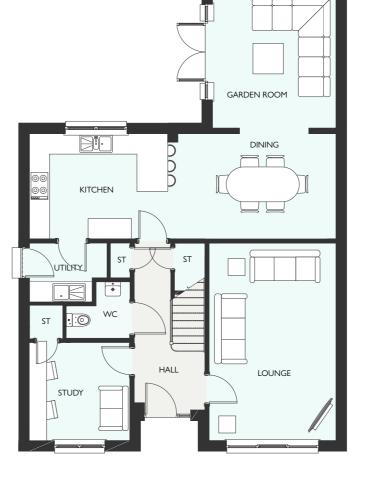
LEONARDO GRAND

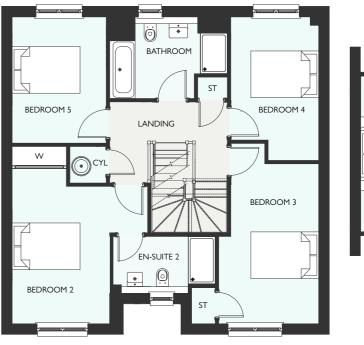


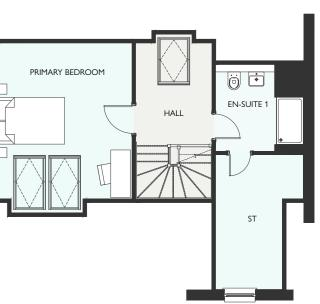
GROUND FLOOR	METRIC	IMPERIAL
FIRST FLOOR	METRIC	IMPERIAL
SECOND FLOOR	METRIC	IMPERIAL

All dimensions are shown as maximum. Often taken to loorways, bedrooms include wardrobes where applicable. Wet rooms include showers and baths. Kitchens, where upen plan, are taken to breakfast bars/worktops. The largest measurement is noted first whether this be length or width. All sizes are deemed to be +/-50mm construction industry tolerance).

FIVE BEDROOM DETACHED HOME WITH DETACHED DOUBLE GARAGE 2372 SQUARE FEET







GROUND FLOOR FIRST FLOOR SECOND FLOOR

MURRAY GARDEN ROOM

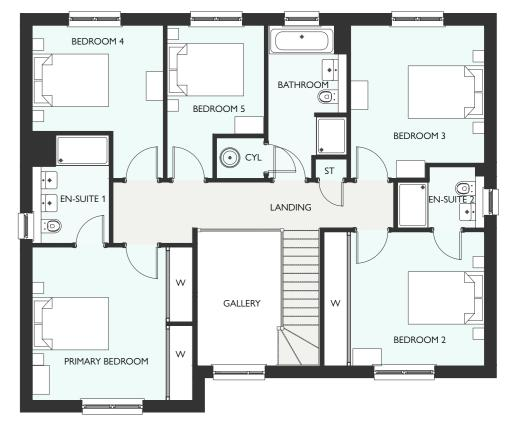


GROUND FLOOR	METRIC	IMPERIAL
FIRST FLOOR	METRIC	IMPERIAL
FIRST FLOOR Primary Bedroom	METRIC 4202 × 4014	13' 9" × 13' 2"

All dimensions are shown as maximum. Often taken to doorways, bedrooms include wardrobes where applicable Wet rooms include showers and baths. Kitchens, where open plan, are taken to breakfast bars/worktops. The largest measurement is noted first whether this be length or width. All sizes are deemed to be +/-50mm (construction industry tolerance).

FIVE BEDROOM DETACHED HOME WITH DETACHED DOUBLE GARAGE 2437 SQUARE FEET





NASMYTH GARDEN ROOM



GROUND FLOOR	METRIC	IMPERIAL
FIRST FLOOR	METRIC	IMPERIAL

All dimensions are shown as maximum. Often taken to doorways, bedrooms include wardrobes where applicable Wet rooms include showers and baths. Kitchens, where open plan, are taken to breakfast bars/worktops. The largest measurement is noted first whether this be length or width. All sizes are deemed to be +/-50mm (construction industry tolerance).

FIVE BEDROOM DETACHED HOME WITH INTEGRATED DOUBLE GARAGE 2458 SQUARE FEET





NEWMAN GARDEN ROOM



GROUND FLOOR	METRIC	IMPERIAL
FIRST FLOOR	METRIC	IMPERIAL
Primary Bedroom	5187 × 3901	17' 0" × 12' 10"

All dimensions are shown as maximum. Often taken to loorways, bedrooms include wardrobes where applicable. Wet rooms include showers and baths. Kitchens, where upen plan, are taken to breakfast bars/worktops. The argest measurement is noted first whether this be ength or width. All sizes are deemed to be +/-50mm construction industry tolerance).



FIVE BEDROOM DETACHED HOME
WITH INTEGRATED DOUBLE GARAGE
2518 SQUARE FEET



STEWART GARDEN ROOM

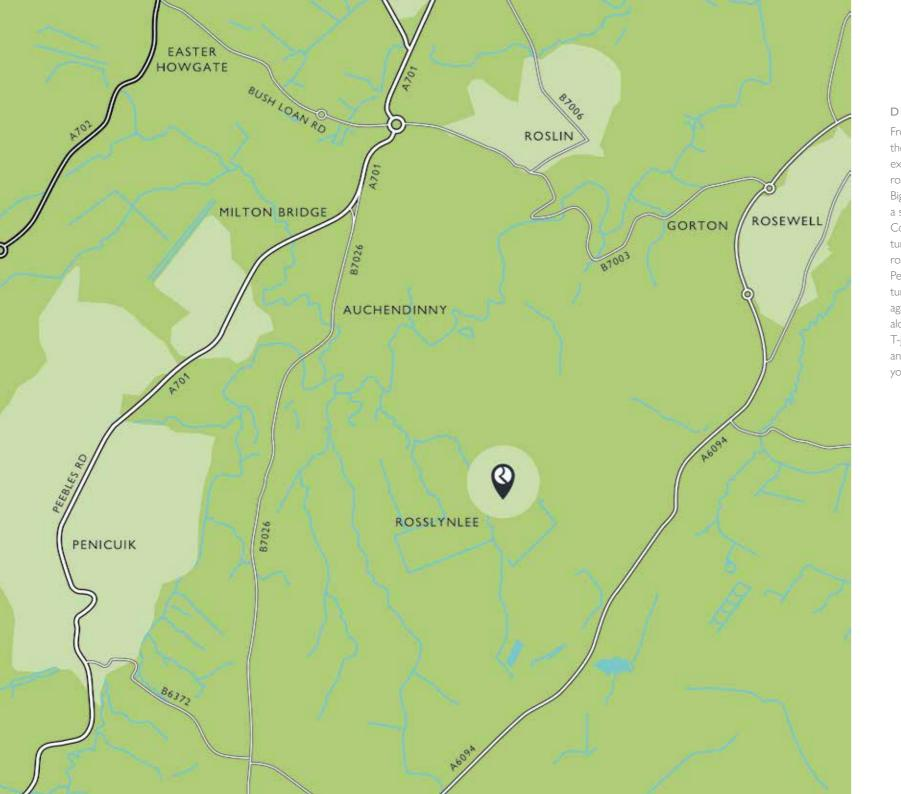


GROUND FLOOR	METRIC	IMPERIAL
FIRST FLOOR	METRIC	IMPERIAL

All dimensions are shown as maximum. Often taken to doorways, bedrooms include wardrobes where applicable Wet rooms include showers and baths. Kitchens, where open plan, are taken to breakfast bars/worktops. The largest measurement is noted first whether this be length or width. All sizes are deemed to be +/-50mm (construction industry tolerance).

SIX BEDROOM DETACHED HOME WITH INTEGRATED DOUBLE GARAGE 2933 SQUARE FEET





DIRECTIONS

From the City of Edinburgh Bypass at the Lothianburn Junction take the A702 exit towards City Centre/Carlisle, at the roundabout follow signs for Penicuik/ Biggar/Carlisle. After 0.5 miles take a slight left onto the A703. Continue for almost 2 miles then turn right onto the A701. At the next roundabout take the 1st exit onto Penicuik Road/B7003. After 0.7 miles turn right onto the B7003. Turn right again after another 0.7 miles. Continue along this road until you reach the T-junction, turn right, then sharp left and continue along this road until you reach St. Margarets.





THE 10 PRINCIPLES OF THE NEW HOMES QUALITY CODE

We are a registered developer of the New Homes Quality Board (NHQB) and adhere to the New Homes Quality Code (NHQC). Below is a nationally recognised code of standards and principles which we must always adhere to during your buying process.

1. FAIRNESS

Customers must be treated fairly throughout the home buying and after-sales process.

2. SAFETY

Works must be carried out and completed in accordance with all requisite Building Regulations and Requirements, as may be set out by a Building Safety Regulator or local authority, as applicable.

3. OUALITY

All works must be completed to a good quality standard in accordance with all applicable building and other standards and regulations as well as to the specification for the New Home and ensure that Legal Completion only takes place when a New Home is complete (as defined in section 2 of the Code).

4. SERVICE

Systems, processes and training of staff must be in place to meet the Customer Service Requirements of the New Homes Quality Code and not use high-pressure selling techniques to influence a Customer's decision to buy a New Home.

5. RESPONSIVENESS

Be clear, responsive and timely in responding to Customer issues by having in place a robust after-sales Service and effective Complaints process as required by the Code.

6. TRANSPARENCY

Provide clear and accurate information about the purchase of the New Home, including tenure and potential future committed costs such as those relating to Leasehold or Management Services.

7. INDEPENDENCE

Make sure that Customers are aware that they should appoint independent legal advisers when buying a New Home and that they have the right, as set out in the Code, to an independent Pre Completion Inspection before Legal Completion takes place.

8. INCLUSIVITY

Take steps to identify and provide appropriate support to Vulnerable Customers as well as to make the Code available to all Customers, including in appropriately accessible formats and languages.

9. SECURITY

Ensure that there are reasonable financial arrangements in place, through insurance or otherwise, to meet all obligations under the Code, including timely repayment of financial deposits when due and any financial awards made by a New Homes Ombudsman Service.

10. COMPLIANCE

Be subject to, co-operate and comply with the Requirements of the New Homes Quality Board and a New Homes Ombudsman Service.



COMPLAINTS PROCEDURE

Our committed teams work hard to ensure the each step of your journey with us delivers the

Our aim is to deliver a quality of service that lives up to your expectations. Should you have any questions or concerns about Robertson Homes, or wish to make a complaint, please contact us straight away.

Our Complaints Procedure is designed to identi and resolve any issue you may have, efficiently and effectively.

HOW TO MAKE A COMPLAINT:

For our complete complaints process please visit: robertsonhomes.co.uk/complaints-procedure/

Using the Robertson Homes complaints procedure does not affect your statutory rights.



WHAT HAPPENS NEXT?

We're more than happy to help at every stage of your home buying journey. From making a reservation to personalising your home, here are the answers to some of your most frequently asked questions. Anything else you'd like to know, please just ask.

HOW WILL I KNOW WHEN NEW HOMES ARE RELEASED?

We'll email the release dates and prices to everyone who's registered their interest before it appears on the website.

HOW DO I RESERVE A HOME?

Before you can reserve a Robertson home, make an appointment with our sales team to go over any important information and confirm you're in a position to conclude missives within 42 days from the day you make a reservation (this includes a 14-day cooling off period). With this in mind, it's a good idea to speak to a solicitor and mortgage lender (or financial advisor) first and make them aware of these timings. We're happy to give you a list of recommended contacts.

Our dedicated sales team can guide you through the reservation paperwork and process fee. We'll need to see valid proof of your identity such as a current passport or photo driving licence and recent utility bill (within 3 months). If it's a joint purchase, this applies to you both.

CAN I RESERVE A HOME BEFORE LAUNCH?

We want everyone to have a fair opportunity to reserve their chosen home. We can note your interest in a specific plot, with a potential opt-in to secure an Early Bird reservation (please see heading Early Birds). If you register your interest online and opt-in to receive email alerts, you'll receive information about release dates and how to reserve at the same time as everyone else who's registered. You can also confirm your interest with our Sales Executive.

CAN YOU HELP ME SELL MY CURRENT HOME?

Please speak to your sales team and they will happily discuss any potential assisted move schemes that may be available. Please note these would be plot and development specific.

WHAT IS AN EARLY BIRD RESERVATION?

An Early Bird Reservation allows you to pre-reserve your home before the price and date of entry have been released. It's only available on specific plots and developments, so your Sales Executive can advise you if your chosen plot or development qualifies.

If you qualify and meet our criteria, we'll ask you to pay a £150 deposit to secure your preferred home and have first option to buy when it's released for sale. This deposit is fully refundable should you decide not to proceed to full reservation once the property is released for sale.



The Consumer Protection from Unfair Trading Regulations 2008. Robertson Homes operate a policy of continual product development and the specifications outlined in this brochure are indicative only. Any alterations to the specifications will be of equal or greater value and Robertson Homes reserves the right to implement changes to the specifications without warning. Whilst these particulars are prepared with all due care for the convenience of intending purchasers, the information is intended as a preliminary guide only and should not be relied upon as describing any of the Specified Matters referred to in the Regulations made under the above Act. As with photographs/illustrations in this brochure, the display material in our customer reception is a guide, indicating a typical style of a property. As with photographs do not necessarily represent the actual finishings/elevation or treatments, furnishings and fittings at this development. Room measurements are approximate only. Floor plans, dimensions and specifications are correct at the time of print. The illustrated location map is a general guide only. For specific particulars, please speak to the Development Sales Consultant for the most up-to-date information. Nothing contained in this brochure shall constitute or form part of any contract. Information contained in this brochure is accurate at the time of going to press February 2024.



ST. MARGARETS

ST. MARGARETS VILLAGE, ROSSLYNLEE, MIDLOTHIAN, EH25 9QF

CALL 0333 321 4856 SALES.STMARGARETS@ROBERTSON.CO.UK ROBERTSONHOMES.CO.UK

HEAD OFFICE: ROBERTSON HOMES, BREMNER HOUSE, CASTLE BUSINESS PARK, STIRLING FK9 4TZ