



Lansdown Crescent, Lansdown, Cheltenham, GL50 £180,000










- One Double Bedroom
- Views of Leckhampton Hill
- Walking Distance To The Town Centre
- Permit Parking

- Top Floor Apartment
- Regency Grade Two Listed Building
- No Onward Chain
- · Communal Gardens








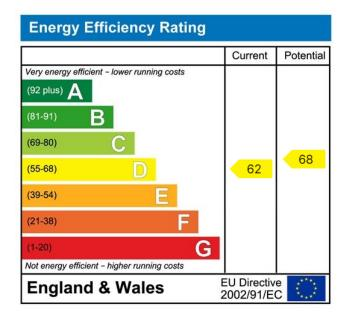


This beautifully presented top floor regency is located in a beautiful regency building in the Lansdown area of Cheltenham with impressive views across the Town and Leckhampton Hill. Offered to the market with no onward chain the property comprises of: entrance hall leading to modern kitchen with integrated appliances and breakfast bar, good sized living room, shower room and generous double bedroom. The property has sash windows throughout allowing plenty of natural light. Further benefiting from on road parking, & a communal garden.



TOTAL FLOOR AREA: 384 sight (35.7 sig m) approx.
White every amongs has been nade to ensure the accuracy of the finospins contained here, resourcement of doors, reviews, review and only other learns are approximate and no respectively in salem her any ever critical and on the salement. This point is far thinkable purposes any and should be seed as a bush by any proportion pursuine. This point is far thinkable purposes any and should be seed as touch by any proportion pursuine. This point is far thinkable purposes any particular them have not been seeded and no place.







2010 Sales

101 Promenade, Cheltenham GL50 1NW

01242 321091

www.elliotoliver.co.uk

