

AN EPICENTRE FOR THE INDUSTRIOUS

eastmanedge.com

11 new premium warehouse units in the heart of West London

Harrow - HA1 4WL



cheeks.snaps.photo



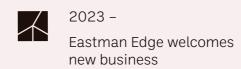
Eastman Edge rests on the edge of history, a storied patch of Harrow once home to the famous Kodak processing plant. As one chapter comes to a close, another is ready to carry its legacy.



1891 – Eastman Kodak opens its doors



Available now, a new hub for trade, logistics and modern enterprise. Sitting on a focal point of a bygone era the site will offer 11 high-spec units in a sought-after West London location.







11 flexible units in a strategic West London location with a focus on efficiency and connectivity. Eastman Edge is an ideal space for all things industrious — from logistic services to online retailers.







Located within a 10 minute walk to Harrow & Wealdstone station enabling quick commuter links to Central London. Easy access to the A40, A401 and Heathrow Airport. Eastman Edge is situated outside the ULEZ – the ultra low emission zone.

Airtight units with fully heated office space, generous eaves height and wellness features.

Part of a comprehensive mixed use regeneration project of the Kodak site.

















WELLNESS FEATURES

- + Wellness Corner where building users can sit outside and enjoy a landscaped environment
- + Green Links throughout the estate for fitness activities
- + Maximum sunlight to office space
- + Plenty of cycle storage space







50 kN/m² Floor Loading



24/7 Access



PV panels on all units



Shower Facilities



Electric Charging Ports



principles have informed designs for the enhanced health, wellbeing, and productivity of occupants. Units are designed to be low maintenance with low running costs while the overall scheme also exceeds Building Regulations requirements for thermal performance and energy usage.

Eastman Edge combines grade-A industrial units and office

space with green space, with a focus on people. Underlying

PLANS

SPECIFICATION

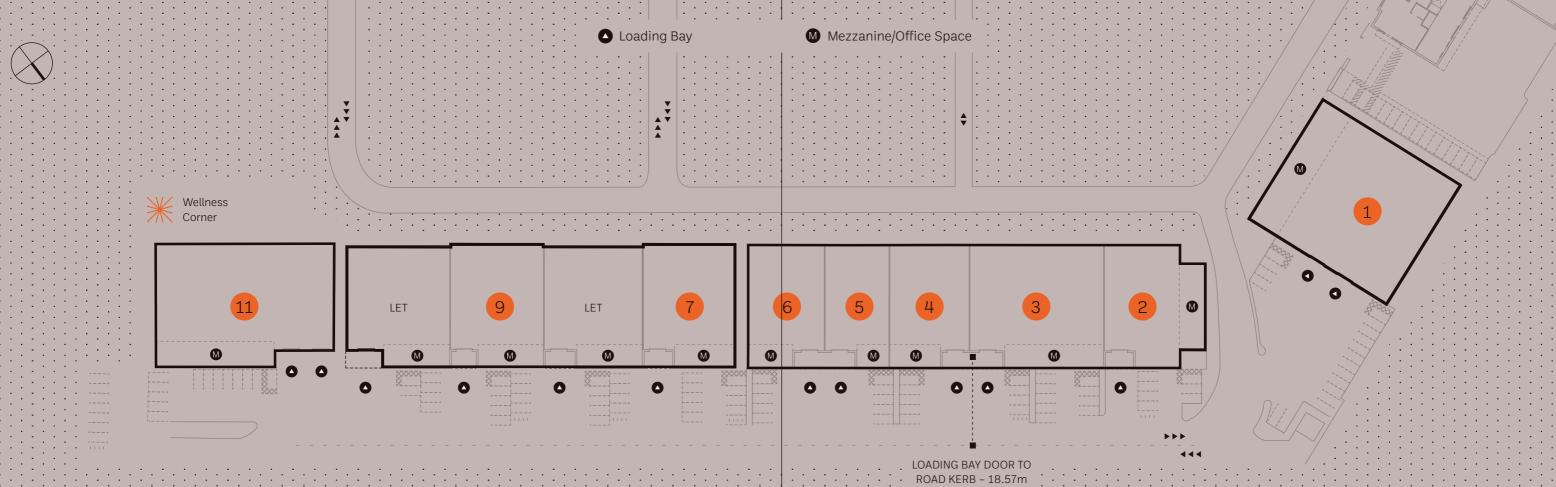
- + Natural light
- + 24/7 access
- + Motorised loading doors
- + DDA compliant
- + Yard depths for HGVs
- + Loading bay door to road kerb 18.57m
- + Flexibility to install mezzanines
- + Shower facilities
- + Suitable for classes B1(c), B2, B8
- + EPC of A targeted

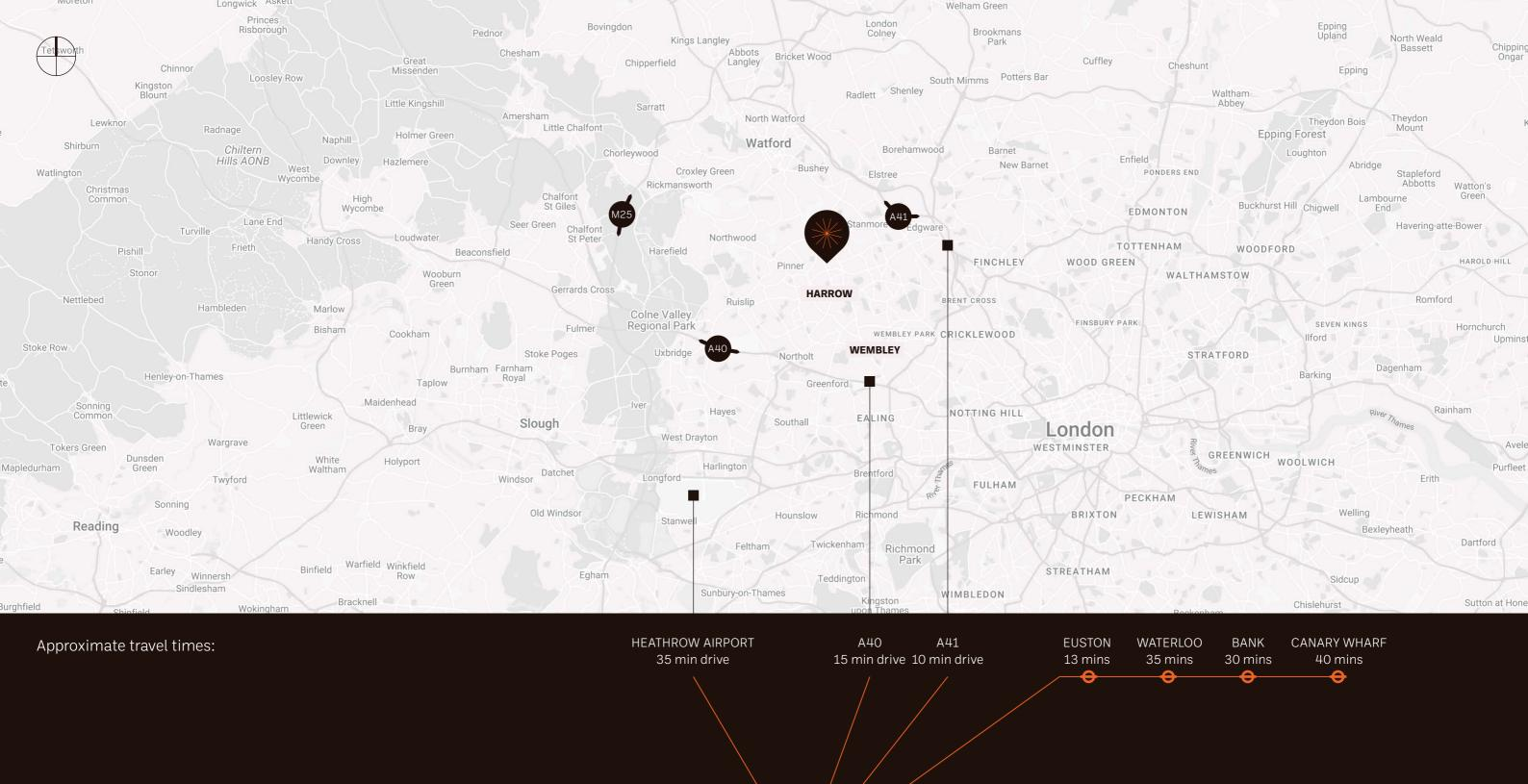
OFFICE SPACE

- + Fully heated and cooled
- + Solar controlled double glazing
- + Raised floor
- + Low energy LED lighting

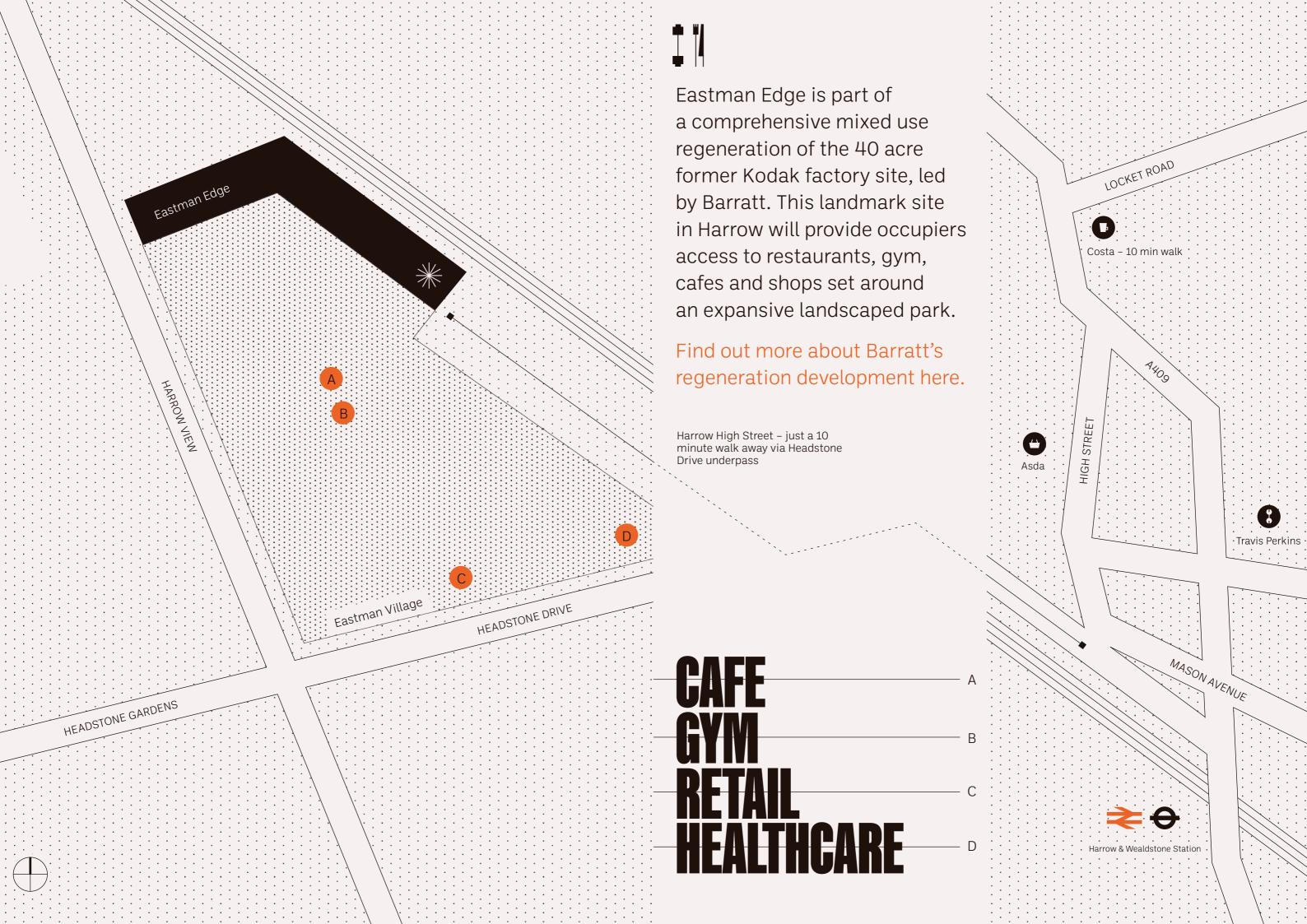


UNIT	GROUND FLOOR	FIRST FLOOR	TOTAL (GEA)	CAR PARKING SPACES
1	14,908 sq ft	2,802 sq ft	17,710 sq ft	18
2	7,567 sq ft	1,618 sq ft	9,185 sq ft	7
3	10,863 sq ft	2,761 sq ft	13,624 sq ft	12
4	6,450 sq ft	1,638 sq ft	8,088 sq ft	5
5	5,239 sq ft	1,331 sq ft	6,570 sq ft	5
6	6,241 sq ft	1,595 sq ft	7,836 sq ft	5
7	7,494 sq ft	1,848 sq ft	9,342 sq ft	8
8	LET			
9	7,547 sq ft	1,866 sq ft	9,413 sq ft	9
10	LET			
11	13,833 sq ft	2,568 sq ft	16,451 sq ft	12





With Harrow-on-the-Hill right on your doorstep, Harrow & Wealdstone station a 10-minute walk away and London Airports under one hour's drive away, your business is guaranteed to stay connected.





TERMS

Units are available by way of new full repairing and insuring leases.
Please contact the sole letting agents for further details.

ENQUIRIES



GEORGIA PIRBHAI

T: +44 20 7344 6510

M: +44 7599 533 143

F: georgia pirbhai@colliers co

ISA NAEEM

M: +44 7889 432 972

F: isa.naeem@colliers.com

AKHTAR ALIBHAI

T: +44 20 7344 6583 M: +44 7909 684 801 E: akhtar.alibhai@colliers.co



JAMES MILLER


T: +44 20 7087 5764 M: +44 7702 975 222 E: james.miller@jll.com

KATY KENEALY

T: +44 20 7399 5160 M: +44 7892 704 393 E: katy.kenealy@jll.com

FOR MORE INFORMATION, FLOOR PLANS, CURRENT AVAILABILITY, AND LATEST DRONE FOOTAGE VISIT:

eastmanedge.com



MISREPRESENTATION ACT