The Ryder Apartments

ONE AND TWO BEDROOM APARTMENTS

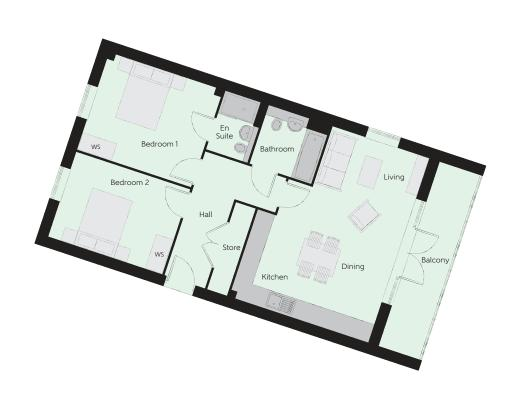












Ryder 1 - Plots 88 & 90

Total area	70.9 sq. m.	764 sq. ft.
Bedroom 2	3.94m x 2.93m	12′11" x 9′8"
Bedroom 1	3.94m x 3.37m	12'11" × 11'1"
Kitchen/Living/Dining	6.38m x 4.83m	20'11" x 15'10'





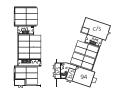
Third Floor



Second Floor



First Floor



Ground Floor

WS - Wardrobe Space (suggestion only, wardrobe not included)

Furniture arrangements are for illustrative purposes only. Items are not included, nor to scale.

Floorplans





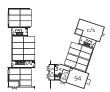
Third Floor



Second Floor



First Floor



Ground Floor



Ryder 2 – Plots 89, 91, 93, 105(h), 107(h) & 109(h)

Total area	70.7 sq. m.	762 sq. ft.
Bedroom 2	4.97m x 3.49m	16′4″ x 11′6″
Bedroom 1	5.32m x 3.55m	17'6" × 11'8"
Kitchen/Living/Dining	6.50m x 3.69m	21'4" x 12'1"

WS - Wardrobe Space (suggestion only, wardrobe not included) (h) Handed plots

Furniture arrangements are for illustrative purposes only. Items are not included, nor to scale.





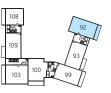


Ryder 4 – Plot 94

 Kitchen/Living/Dining
 6.50m x 3.69m
 21'4" x 12'1"

 Bedroom
 4.24m x 3.00m
 13'11" x 9'10"

 Total area
 50.0 sq. m.
 538 sq. ft.



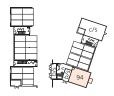
Third Floor



Second Floor



First Floor



Ground Floor

Ryder 3 – Plot 92

 Kitchen/Living/Dining
 $6.38m \times 5.59m$ $20'11'' \times 18'4''$

 Bedroom
 $6.38m \times 3.94m$ $20'11'' \times 12'11''$

 Total area
 70.9 sq. m.
 764 sq. ft.

WS - Wardrobe Space (suggestion only, wardrobe not included)

Furniture arrangements are for illustrative purposes only. Items are not included, nor to scale.

Floorplans





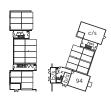
Third Floor



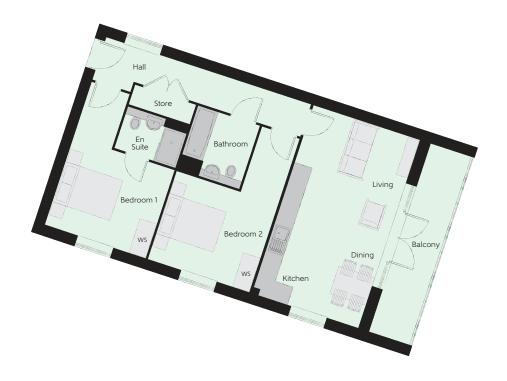
Second Floor



First Floor



Ground Floor



Ryder 5 - Plots 95, 97 & 99

Total area	70.7 sq. m.	762 sq. ft.
Bedroom 2	5.32m x 3.52m	17'6" x 11'7"
Bedroom 1	4.97m x 3.49m	16′4″ x 11′6″
Kitchen/Living/Dining	6.50m x 3.69m	21'4" x 12'1"

WS - Wardrobe Space (suggestion only, wardrobe not included)

Furniture arrangements are for illustrative purposes only. Items are not included, nor to scale.





Variation to Plot 100

Ryder 6 - Plots 96, 98 & 100

Total area	72.4 sq. m.	780 sq. ft.
Bedroom 2	3.67m x 3.16m	12'0" x 10'5"
Bedroom 1	3.67m x 3.37m	12′0″ x 11′1″
Kitchen/Living/Dining	7.67m x 4.28m	25'2" x 14'1"





Third Floor



Second Floor



First Floor



Ground Floor

WS - Wardrobe Space (suggestion only, wardrobe not included)

Furniture arrangements are for illustrative purposes only. Items are not included, nor to scale.

Floorplans





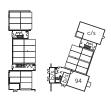
Third Floor



Second Floor



First Floor



Ground Floor



Ryder 7 - Plots 101, 102 & 103

Total area	78.3 sq. m.	843 sq. ft.
Bedroom 2	4.16m x 2.90m	13'8" x 9'6"
Bedroom 1	5.87m x 2.80m	19′3″ x 9′3″
Kitchen/Living/Dining	6.60m x 5.12m	21'8" x 16'10'

WS - Wardrobe Space (suggestion only, wardrobe not included)

Furniture arrangements are for illustrative purposes only. Items are not included, nor to scale.



Ryder 8 - Plots 104, 106 & 108

Total area	50.9 sg. m.	549 sa. ft.
Bedroom	4.56m x 3.42m	15′0″ x 11′3″
Kitchen/Living/Dining	6.78m x 3.82m	22′3″ x 12′7″





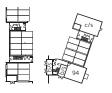
Third Floor



Second Floor



First Floor



Ground Floor

WS - Wardrobe Space (suggestion only, wardrobe not included)

Furniture arrangements are for illustrative purposes only. Items are not included, nor to scale.

Apartment Specification

	FINISHES		
Entrance Doors	Apartment Entrance Door Appartment States States Research Consultation (Consultation Consultation Consultatio	•	•
Ceilings	Crown White Matt Emulsion	•	•
Walls	Crown White Matt Emulsion	•	•
Window Cills	White Gloss MDF White Gloss MDF	•	•
Skirting	White Gloss 94x14 MDF Grooved & Chamfered	•	•
Architrave	White Gloss 69x18 MDF Groovled & Chamfered	•	•
Internal Doors	White Pre Finished Vertical Fanel Internal Doors	•	•
Ironmongery	Chrome SR100 Door Furniture	•	•

	KITCHEN		
Carcass	Premium Grade 18mm thk Colour Matched Carcass Premium Grade 18mm thk Colour Matched Carcass	•	•
Frontals	Bellway Band B options ‡‡	•	•
Units	Frontal Matching Table Ends Frontal Matching Table Ends	•	•
Worktops	40mm Square Edge Worktops with upstand 40mm Square Edge Worktops with upstand	•	•
Kitchen Sink	Leisure Eaton Bowl & Half SS Sink & Aquamono Tap (inc Sink Liner) Leisure Eaton Bowl & Half SS Sink & Aquamono Tap (inc Sink Liner)	•	•
Appliances Ove	n Zanussi Single Oven ZOHHE2X2 Zanussi Single Oven ZOHHE2X2	•	•
Appliances Hob	Zanussi 4 Burner Gas Hob ZGNN640X & SS Splashback Zanussi 4 Burner Gas Hob ZGNN640X & SS Splashback	•	•
Appliances Extr	actor Cooker Hood Extractor LFC316X Cooker Hood Extractor LFC316X	•	•
Appliances Frid	ge Freezer Zanussi 70/30 Fridge Freezer ZNLN18FS1 Zanussi 70/30 Fridge Freezer ZNLN18FS1	•	•
Appliance Dish	<u> </u>	•	•
Appliance Wash	Washing Machine Space within A/C (inc Feed & Waste)	•	•

W	/ET ROOMS		
Bathroom - Storage	Recessed Storage Shelving	•	•
Recessed Storage : Bathroom - WC	Roca DEBBA WC with Concealed Cistern & PL1 Flush Plate †††	•	•
Roca DEBBA WC v Bathroom - Basin	with Concealed Cistem & PL1 Flush Plate 111 Roca Debba 520 Semi Recessed WHB no Pedestal M4(2)	•	•
Bathroom - Bath	emi Recessed WHB no Pedestal M4(L) Roca OSLO Acrylic Bath & Rigid Bath Panel	•	•
Roca OSLO Acrylic Bathroom - Brassware	: Bath & Rigid Bath Panel Bristan PISA Chrome Bath & Basin Mixer Taps	•	•
Bathroom - Shower	ne Bath & Basin Mixer Taps Over Bath Mira MINIMAL Single Thermostatic Shower ††	•	
· ·	NIMAL Single Thermostatic Shower . †† 1/2 Height Tilling (Band 2) to Wet Walls with Flat Edged Chrome Trim * †	•	•
En-Suite - WC 1/2 Height Tiling (B	and 2) to Wet Walls with Flat Edged Chrome Trim * † Roca DEBBA WC with Concealed Cistern & PL1 Flush Plate †††		•
En-Suite - Basin Roca DEBBA WC v	vith Concealed Cistern & PL1 Flush Plate Roca Debba 520 Semi Recessed WHB no Pedestal M4(2)		•
En-Suite - Brassware	emi Recessed WHB no Pedestal M4(2) Bristan HSA Chrome Basin Mixer Taps		•
En-Suite - Shower Tray PISA Chron	ne Basin Mixer Tapf Low Shower Tray with Mira ELEVATE Enclosure ***		•
En-Suite - Shower Mira FLIGHT Low S	Shower Tima With IMIAR SILEY/ATTE ENGLISHING SHOWER NC		•
En-Suite - Tiling Mira MINIMAL Sing	gle Thernnortalign Emany (នៃនិកd 2) to Wet Walls with Flat Edged Chrome Trim †		•

1/2 Height Tiling (Band 2) to Wet Walls with Flat Edged Chrome Trim †

ELE	OTRI	CS

_			
Home Working	Dedicated Power, USB & Data Points	•	•
Communications - Access	Video Entry System	•	•
Safety - Heat	Heat Alarm DET ###	•	•
Safety - Fire	Optical Smoke Detector LD3 D2 DET	•	•
Safety - Carbon	Fireblitz FHCO-BH Carbon Monoxide Detector	•	•
Consumer Unit	Wylex Consumer Unit	•	•
Sockets & Switches	Electrium CASA White Fittings	•	•
USB Locations	Kitchen, Living Room & Bedroom 1 ONLY	•	•
Shaver / Toothbrush Point	Bathroom ONLY	•	•
Lighting	Pendant Fitting to Habitable Rooms	•	•
Lighting - Kitchen	White Recessed Spot Lights	•	•
Lighting - Kitchen Under Unit	High Output Tri-Light	•	•
Lighting - Bathroom & En-Suites	White Recessed Spot Lights	•	•
Communications - TV	TV Point to Living Room & Bedroom 1	•	•
Communications - Voice	Telephone Point to Living Room	•	•
Communications - Data	Cat 6 Network Point to Living Room & Bedroom 1	•	•
Communications - Satellite	Dual Connection Satellite Points to Living Room	•	•
Broadband	Ultrafast Fibre Connectivity Openreach	•	•

EXTERNALS & MISC

Shared Parking Areas	Block Paviours ‡	•	•
Balcony	Balcony ‡‡‡	•	•

^{*} full height around bath where shower provided as standard

Information correct at time of going to print. In the event of product discontinuation or issues with stock availability Bellway will always fit a suitable alternative.



^{**} at build stage

^{***} housetype dependent

[†] full height to shower enclosure

^{††} inc MIRA bath screen 1.1863.004

^{†††} inc soft close mechanism seat on 4 & 5 Bedroom Homes ONLY

[‡] plot dependent

^{‡‡} soft close mechanism to doors & drawers

^{‡‡‡} where shown on layouts

Make your new home as individual as you are with Additions

Every Bellway home comes with high quality fittings as standard, but to add that personal touch you can also choose to upgrade from our range of options to make sure your new home feels distinctly different.

Most important of all, because we recognise that you want your new home to reflect your personal taste from day one, we will make sure that all your Additions choices are expertly fitted and finished by the time you move in.

Choose from our range of Additions options covering:

Kitchens

- Integrated or freestanding washer/dryer
- Integrated or freestanding dishwasher
- Integrated or freestanding washing machine
- Upgrade to composite worktops
- Double oven
- Upgrade hob
- Integrated microwave

Flooring

• Choose from carpets or Amtico

Tiling

- Full and half height tiling
- Comprehensive upgrade options
- Floor tiling

Plumbing

• Heated towel rail

Electrical

- Additional sockets
- Chrome sockets
- Chrome switches
- Shaver socket

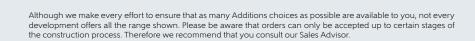
Miscellaneous

Wardrobes



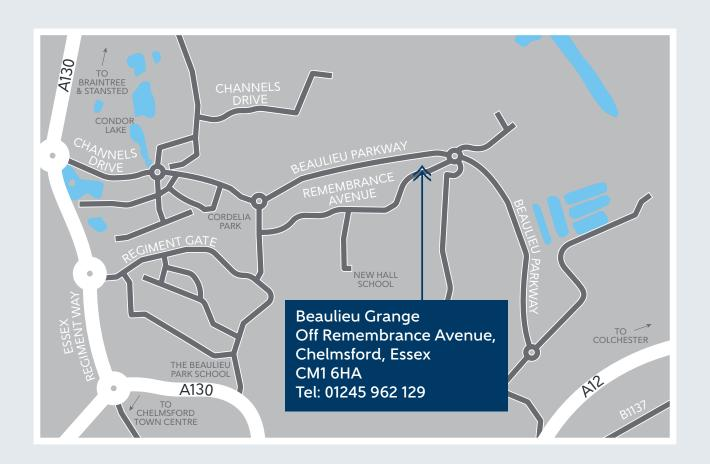








How to find us



Bellway Homes Limited (Essex Division) Bellway House, 1 Cunard Square, Townfield Street, Chelmsford, Essex CM1 1AQ

Telephone: 01245 259989 bellway.co.uk

