# CEAF Estate Agents

- \* £450,000- £475,000 \* ALL DOUBLE BEDROOMS \* TWO BATHROOMS \* TWO RECEPTION ROOMS \* A gorgeous modern built family home that has a fully fitted kitchen breakfast room, a large lounge and a separate dining room. There is also a conservatory, a downstairs WC and a generous master bedroom with en-suite. Externally, the house has the advantages of a driveway for several vehicles, an attached garage and a delightful rear garden. Located on the popular '60 Acres' Estate, this property is walking distance to Canvey High Street, Waterside Leisure Centre and Benfleet Station.
- Detached family home
- Huge bay fronted lounge
- Separate dining room
- Downstairs WC
- off Island

- Attached garage and driveway
- Kitchen breakfast room
- Large master bedroom with ensuite shower room
- Popular '60 Acres' Estate
- Easy access on and Canvey High Street walking distance

# Papenburg Road

Canvey Island £450,000

Guide Price









# Papenburg Road









UPVC entrance door to front, carpeted stairs to first floor, understairs storage, radiator, carpet.

**Lounge** 25'5" x 12'11" maximum

Coved ceiling, feature fireplace with wooden surround, double glazed bay windows to front, radiators, carpet.

# Dining Room

Coved ceiling, double glazed patio doors to rear, radiator, carpet.

# Kitchen Breakfast Room

Coved ceiling, double glazed windows to rear overlooking garden, UPVC double glazed door to side leading to garden, wall and base level units with roll edge laminate worktops, breakfast bar area, space for fridge freezer, space for washing machine, space for dishwasher, integrated oven, four ring electric hob with extractor fan above, 1.5 stainless steel sink and drainer with mixer tap, tiled splashbacks, wall mounted boiler, vinyl flooring.

Obscured double glazed window to side, low level WC, wall hung wash basin, part tiled walls, radiator, vinyl flooring.

# **Open First Floor Landing**

Coved ceiling, double glazed window to side, coved ceiling, airing cupboard, door to all rooms, carpet.

# **Bedroom One**

Coved ceiling, fitted wardrobes and drawers, radiator, carpet, door to:

# En-Suite Shower Room 10'4" x 3'8"

Double glazed window to side, low level WC, pedestal wash basin, walk in shower, part tiled walls, vinyl flooring.

# **Bedroom Two**

Coved ceiling, double glazed window to rear overlooking garden, radiator, carpet.

Coved ceiling, double glazed window to front, radiator, carpet.

# **Bedroom Four**

Coved ceiling, double glazed window to rear, radiator, carpet.

# Family Bathroom

Double glazed window to side, panelled bath with shower over, pedestal wash basin, low level WC, part tiled walls, vinyl flooring.

# Attached Garage

Power and light.

Commences with patio area, remainder laid to lawn, further patio area to rear, garden shed, rear access to garage, side access to front, outside tap, outside lighting.


# Conservatory

windows to sides and rear, door to garden.






















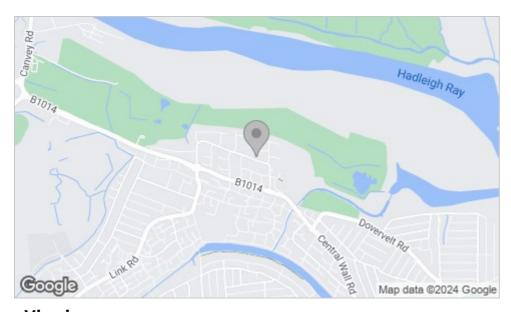
# Floor Plan







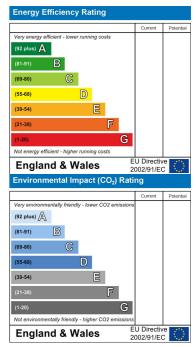
# **Area Map**



# Viewing

Please contact our Southend-on-Sea Office on 01702 811211 if you wish to arrange a viewing appointment for this property or require further information.

# **Energy Efficiency Graph**



These particulars, whilst believed to be accurate are set out as a general outline only for guidance and do not constitute any part of an offer or contract. Intending purchasers should not rely on them as statements of representation of fact, but must satisfy themselves by inspection or otherwise as to their accuracy. No person in this firms employment has the authority to make or give any representation or warranty in respect of the property.