

Better. All Round.

BYRE 3M
3 BEDROOM HOME

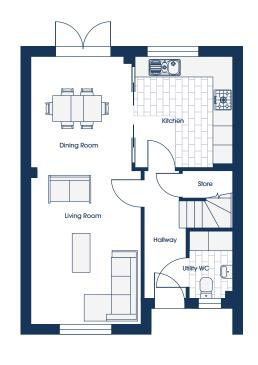




GROUND FLOOR

OPTIONS









Kitchen/Dining 6.21m x 3.35m 20'4" x 11'0" Living Room 3.39m x 4.72m 11'1" x 15'6" Utility/WC 1.34m x 2.11m 4'5" x 6'11"



Kitchen	3.04m x 3.42m	10'0" x 11'3"
Dining	3.08m x 3.42m	10'1" x 11'3"
Living Room	3.39m x 4.79m	11'2" x 15'9"
Utility/WC	1.34m x 2.11m	4'5" x 6'11"



ENTERTAIN

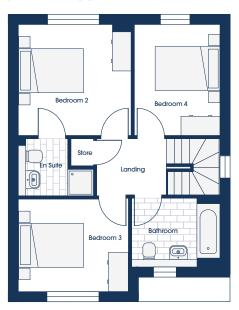
Kitchen/Dining/Living 6.21m*x 8.22m* 20'4"* x 27'0"* Utility/WC 1.34m x 2.11m 4'5" x 6'11"

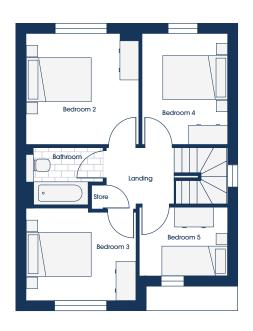
^{*} maximum dimensions

FIRST FLOOR

OPTIONS

STANDARD FLOORPLAN



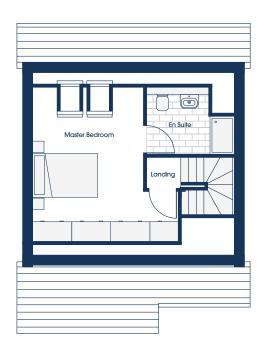


SLEEP LUX		4 1 2
Bedroom 2	3.47m x 3.42m	11'5" x 11'2"
En Suite	2.32m x 1.74m	7'7" x 5'8"
Bedroom 3	3.39m x 2.90m	11'1" x 9'6"
Bedroom 4	2.65m x 3.40m	8'8" x 11'2"
Bathroom	2.74m x 2.11m	9'0" x 6'11"

1 SLEEP		5 1
Bedroom 2	3.47m x 3.42m	11'5" x 11'2"
Bedroom 3	3.39m x 2.90m	11'1" x 9'6"
Bedroom 4	2.65m x 3.40m	8'8" x 11'2"
Bedroom 5	2.74m x 2.11m	9'0" x 6'11"
Bathroom	2.38m x 1.74m	7'10" x 5'8"

SECOND FLOOR

OPTION





Master Bedroom 4.49m* x 4.72m 14'9"* x 15'6" En Suite 2.71m* x 2.08m 8'11"* x 6'10"



They say you can't put a round peg in a square hole. We get that.

Which is why we give every Kingswood Home buyer a unique opportunity to shape their home from the very start.

You'll see a key of shapes on every floorplan in our Farmstead flex collection. These show you just how flexible the floorspace is.

Whether you need office space, more room for the kids to play, space to entertain or that extra bathroom to avoid the morning rush, with Kingswood the possibilities are almost endless.

It's simple really.

01254 492182 • kingswoodhomes.uk.com