

# 



## 

AN EXCLUSIVE COLLECTION OF FOUR LUXURY FIVE BEDROOM HOMES



## MATFORD

HOMES

### WELCOME TO FIELD VIEW

### Minsterworth, Gloucestershire

Nestled amongst the rolling hills of the Cotswold countryside, a unique and exclusive development of four new dwellings is brought to the market within the desirable village of Minsterworth. As one of the most desirable locations in Gloucestershire, Field View offers a taste

of interior space, with each home detailing five bedrooms, luxurious ensuites and custom designed kitchens as standard. On the ground floors, open plan living extends through the impressive bi-folds to the landscaped gardens and stunning field views beyond – an organic

of rural life within a quaint community that is immersed in history, whilst being in close proximity to the city of Gloucester and Cheltenham town, where upmarket and contemporary amenities await.

Designed thoughtfully to accommodate modern day living and family values, the properties offer an extraordinary wealth and peaceful setting for even the busiest of households.

Each house will have a bespoke and individual finish which is a superb canvas for you to create your dream home.

Discover your new home within this unique collection today.

#### Field View is the quintessence of modern family living.







## A beautiful development that offers luxurious living, bespoke interiors and a spectacular outlook.

With family and village life at its core, the development is set back with private access through electric gates – an entry that surely mirrors the exclusivity of the homes inside. Individual paved driveways lead up to each one of the four properties

With just four luxurious properties available, each one individually designed and beautifully crafted, the site offers a rare and desirable balance between countryside and cosmopolitan living.







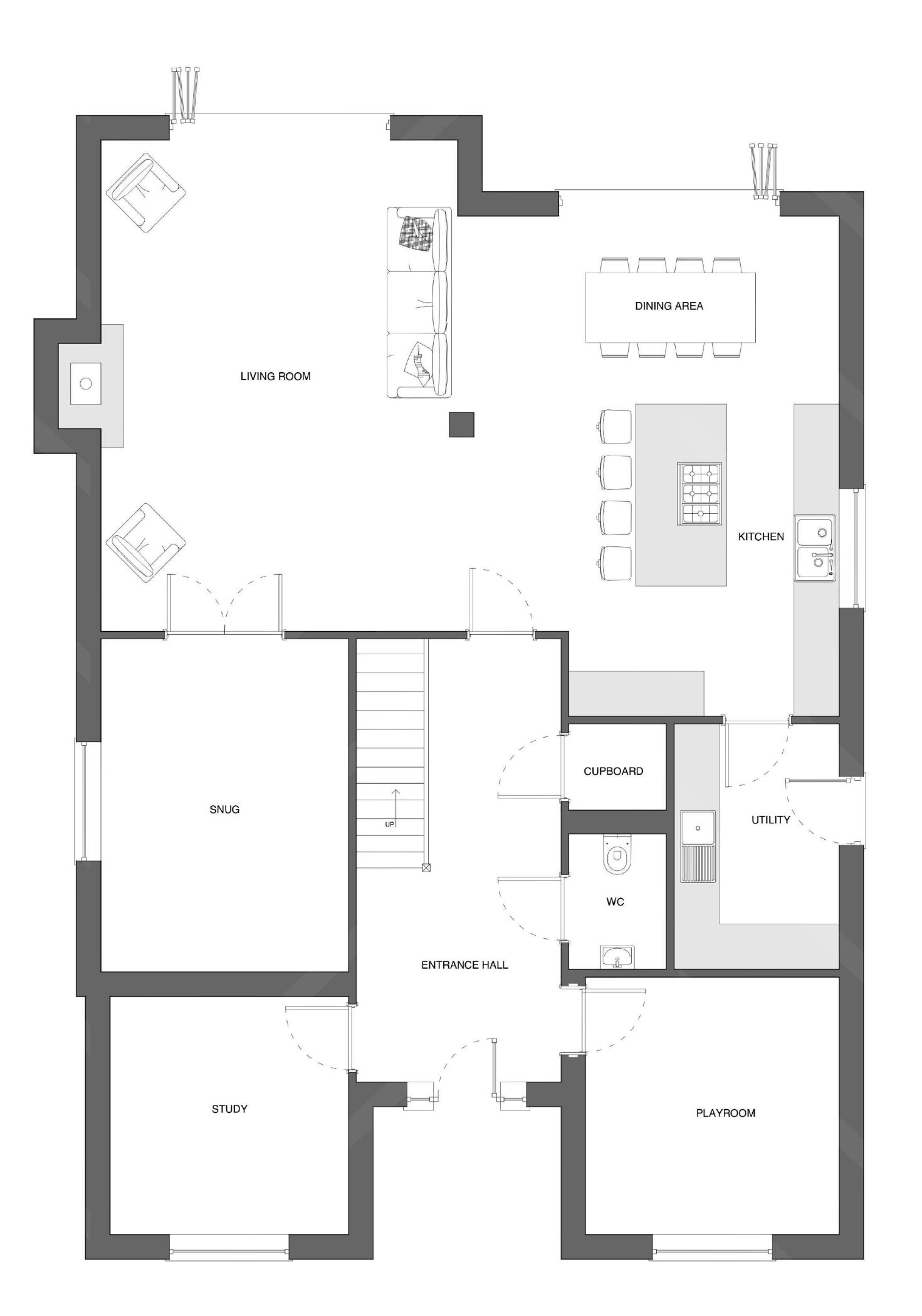


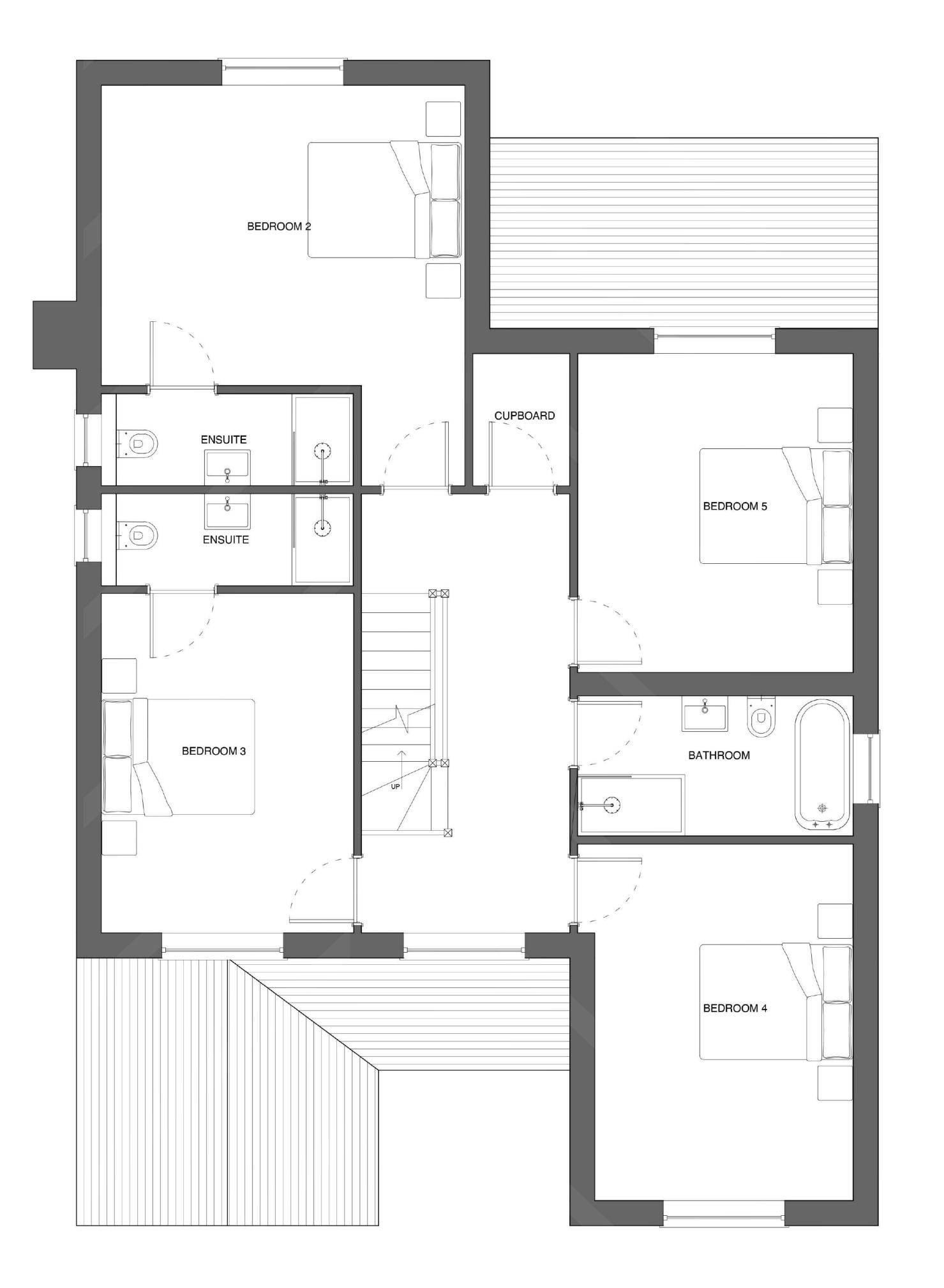


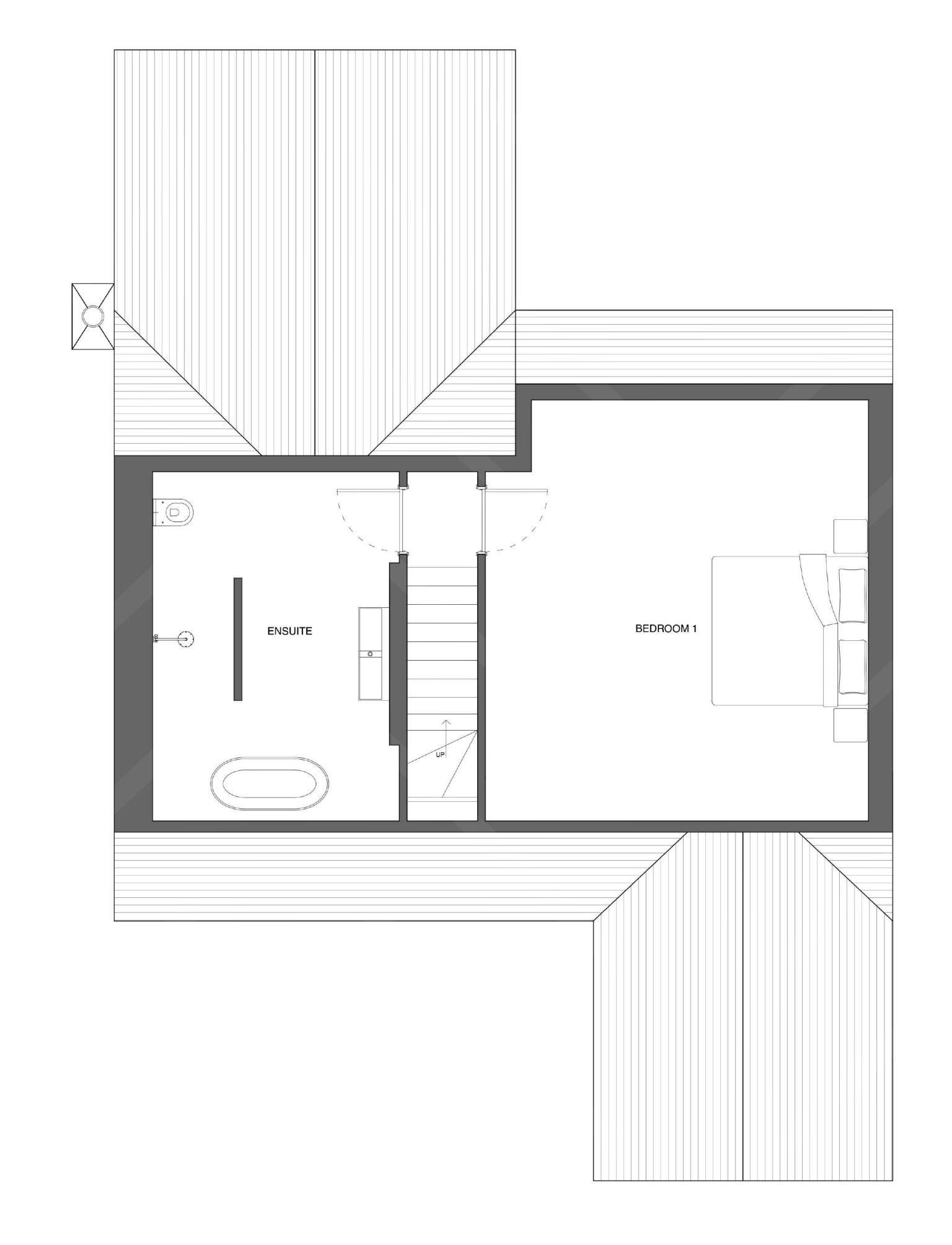
### HOUSE TYPE 1

## Montfort House &

## Malvern View







#### Total Area: 283.5m2

**Ground Floor** Total Area: 130m2

Kitchen/Dining/Living: 9.8m x 6.55m

**First Floor** Total Area: 104m2

Bedroom 2: Bedroom 3: Bedroom 4: Bedroom 5: Bathroom: Ensuite:

4.74m x 3.9m

**Second Floor** Total Area: 49.5m2

5.66m x 5.14m

Snug: WC: Utility: Playroom: Office: 3.29m x 4.4m 1.8m x 1.3m 3.26m x 2.19m 3.37m x 3.42m 3.17m x 3.17m 4.42m x 3.29m 4.65 x 3.37m 4.16m x 3.59m 3.6m x 2.0m 3.1m x 1.2m Bedroom 1:

Ensuite:

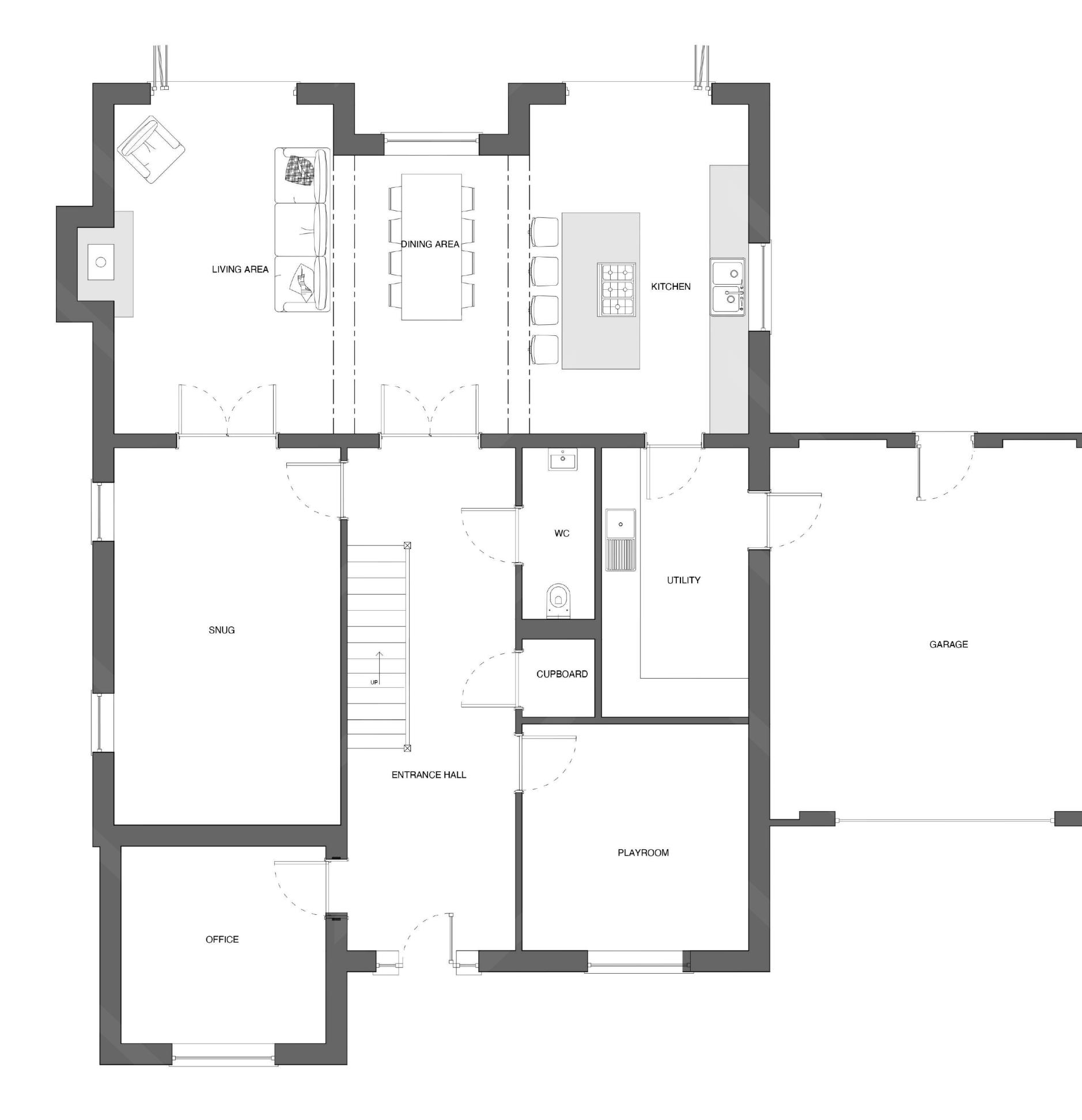
4.67m x 3.31m

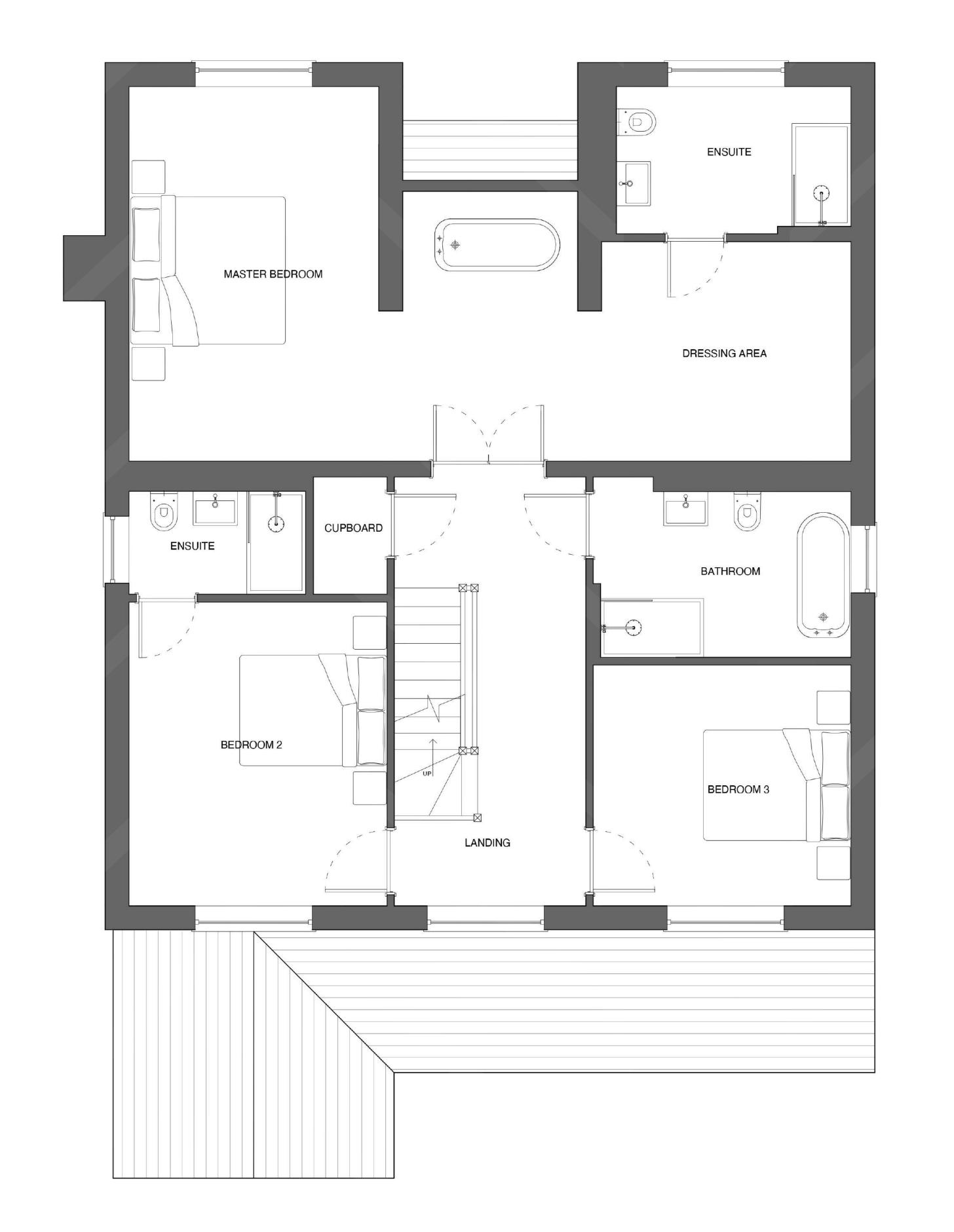


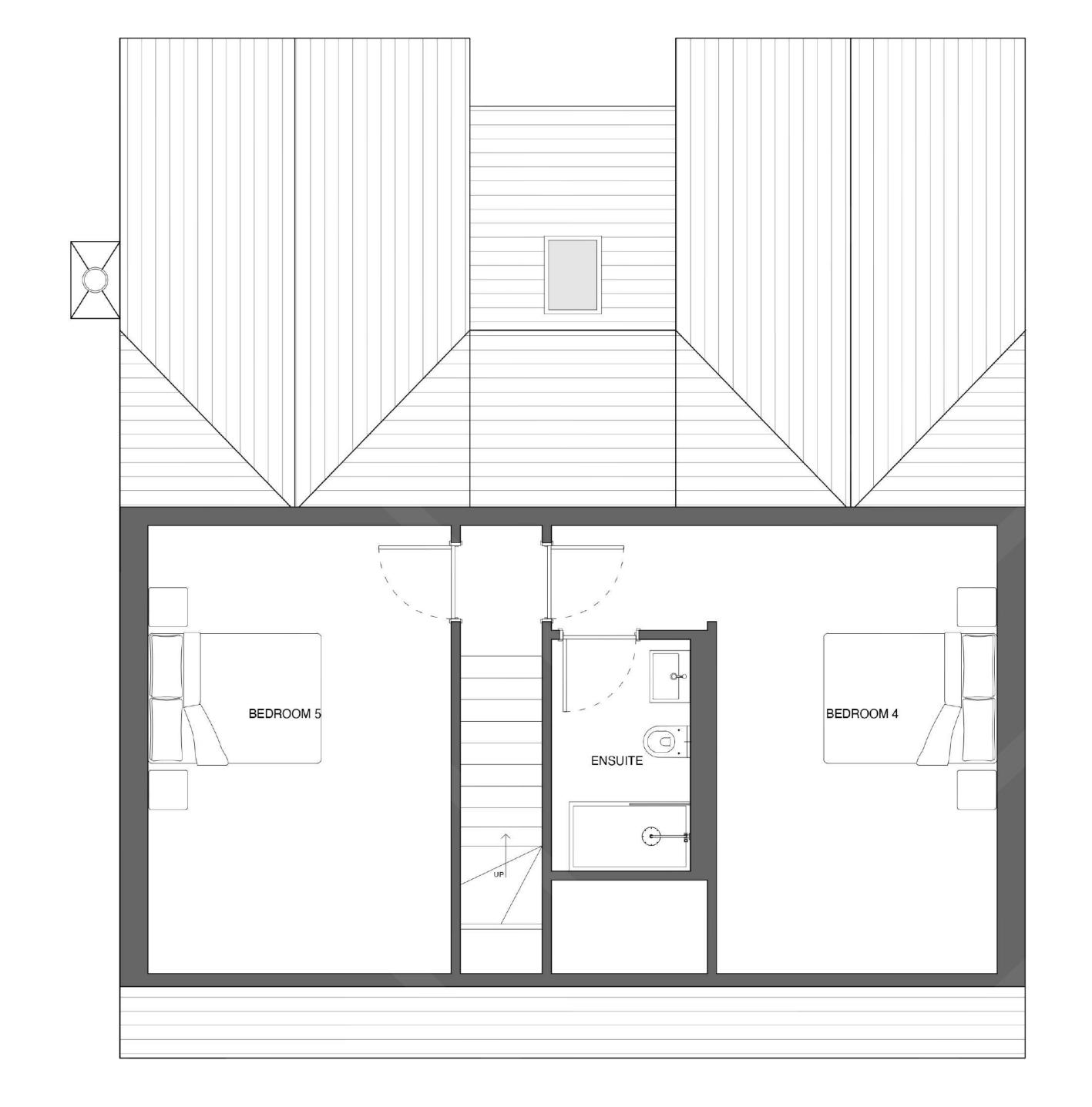
### HOUSE TYPE 2

## Calcott House &

## Severn House







#### Total Area: 314m2

**Ground Floor** Total Area: 160m2

#### First Floor

Total Area: 104m2

Second Floor Total Area: 50m2

Snug: WC: Utility: Playroom: Office: Garage:

Kitchen/Dining/Living: 9.8m x 5.1m 5.82m x 3.5m 2.65m x 1.12m 4.16m x 2.27m 3.5m x 3.5m 3.16m x 3.17m 5.87m x 5.3m

Master Bedroom: Dressing Area: Ensuite: Bedroom 2: Ensuite: Bedroom 3: Bathroom:

5.1m x 3.4m 3.4m x 3.0m 3.4m x 2.0m 3.5m x 4.12m 2.4m x 1.6m 4.5m x 3.29m 3.6m x 2.0m

Bedroom 4: Ensuite: Bedroom 5: 5.1m x 3.2m 2.7m x 1.6m 5.1m x 3.4m



### Field View is the next chapter in

Minsterworth's journey to combining

the area's rich and rural history with

the latest thriving cosmopolitan

offerings.

Steeped in a wealth of history and natural beauty, Minsterworth's latest development is nestled between stunning countryside views, highly accelaided independant amenities The village itself remains a quaint and peaceful image on the surface whilst providing a variety of unique and in-demand delights including the phenomenal Severn and Wye

### and the metropolitan city of

Gloucester.

## Smokery and Restaurant, a local water ski club and much more.

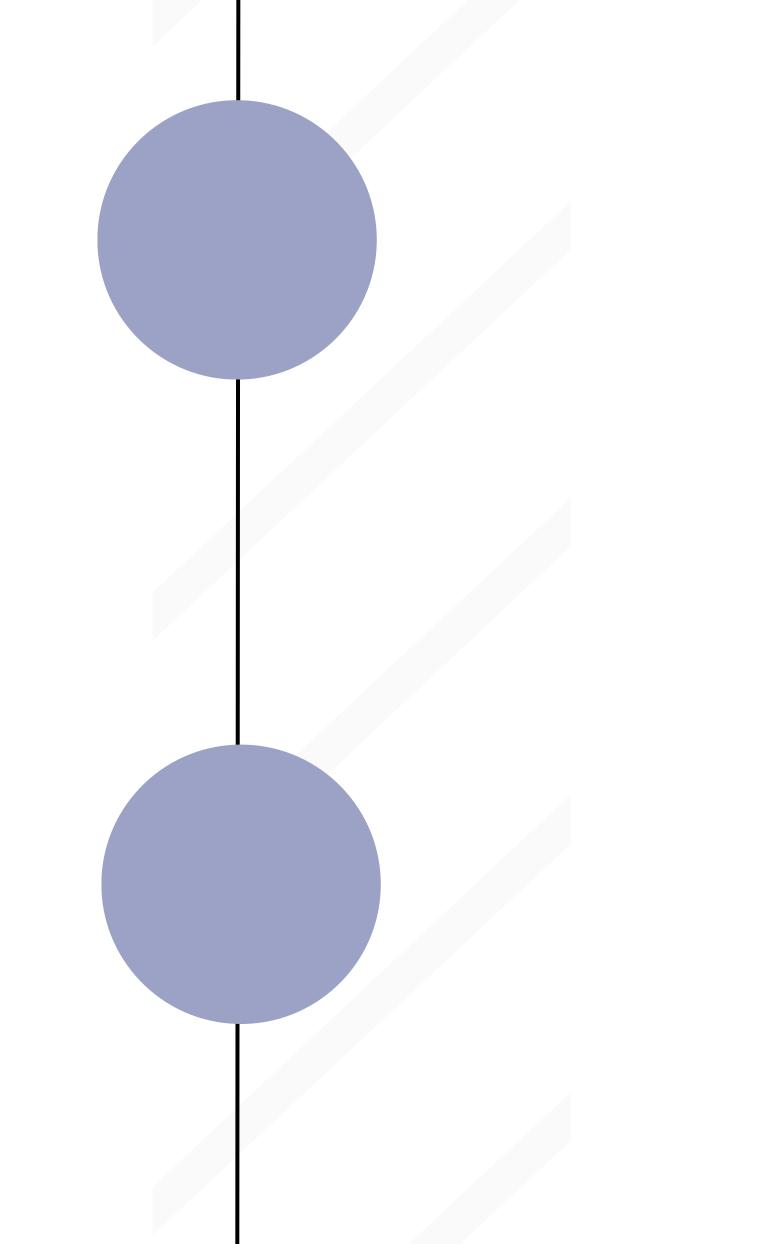


## Well Connected



## GLOUCESTER

5 miles



### CHELTENHAM 12 miles

BRISTOL 38 miles

## LONDON PADDINGTON 104 miles

### Direct trains from Gloucester 2hrs 15mins



## CONTACT OUR AGENTS SARAH MCKINNON AND KATY REYNOLDS

### FOR MORE INFORMATION





### 01242 246963

### cheltenhamnewhomes@knightfrank.com



## MATFORD

HOMES