







TODAY WE EMBARK ON A JOURNEY.
A JOURNEY TO CREATE A NEW,
BETTER, BRIGHTER AND INSPIRING
ENVIRONMENT FOR INDUSTRIAL
& LOGISTICS BUSINESS.

Introducing SEGRO Logistics Park Northampton (SLPN), strategically located adjacent to the M1 Junction 15. Totalling over 5 million sq ft, with design and build units available up to 1.2 million sq ft and a new strategic rail freight interchange onsite, welcome to the UK's premier destination for logistics and distribution.

Join us in a space that's:

Made for advancement.

Made for the environment.

Made for improvement.

MADE FOR MOVEMENT.

### INTRODUCTION

## ENDLESS OPPORTUNITIES

Design and build units available from 50,000 sq ft to 1.2 million sq ft with flexible eaves heights




### MADE TO MOVE FASTER

Establishing a new strategic rail freight interchange for the Midlands with intermodal solutions supporting a sustainable future for logistics




### THE EPICENTRE OF LOGISTICS

Immediately adjacent to the M1
Junction 15 with 90% of the
mainland UK population reached
in approximately 4 hours or less



### LIMITLESS LABOUR

Only 4 miles from Northampton town centre with a local working population of over 500,000 people within 30 minutes



### ADVANCE TO GO

Infrastructure commenced
Q1 2021 with building plots
available for immediate
development



### POWER UP

32MVA onsite from day one, supporting tomorrow's businesses



### A MOVE TOWARDS TOMORROW

Best-in-class infrastructure, security and design to the highest specification, with units targeting BREEAM 'Excellent'



### WELLBEING

An environment with amenities to meet the wants and needs of today's modern workforce



# MOVEMENT IN THE MAKING

SLPN sits just 4 miles from Northampton, immediately adjacent to the M1 Junction 15 in what is regarded as a prime location for logistics property.

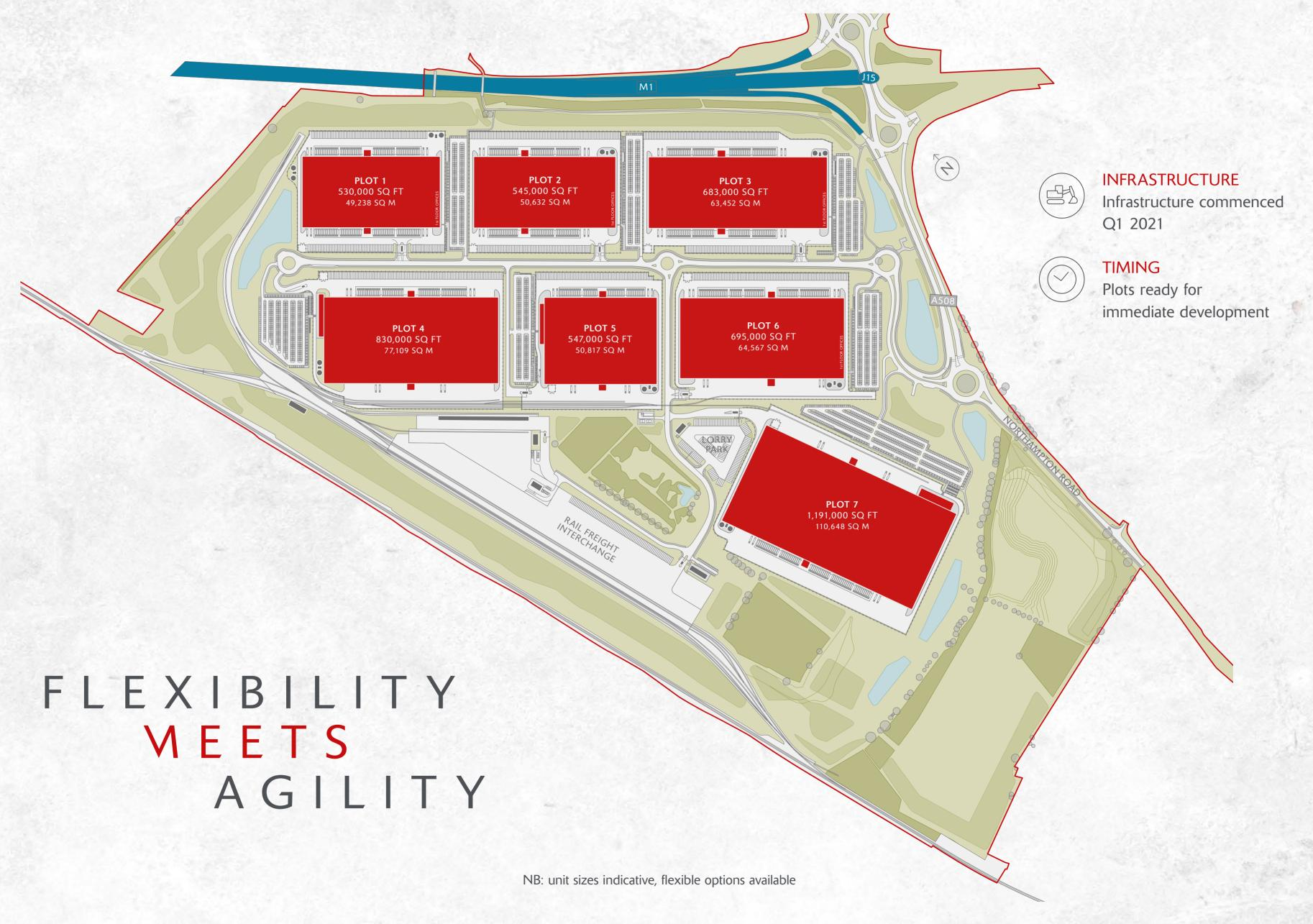
This undoubtedly provides a clear competitive advantage with its easy access to the major motorways, ports, railways, and airports.

### STRATEGIC RAIL FREIGHT INTERCHANGE

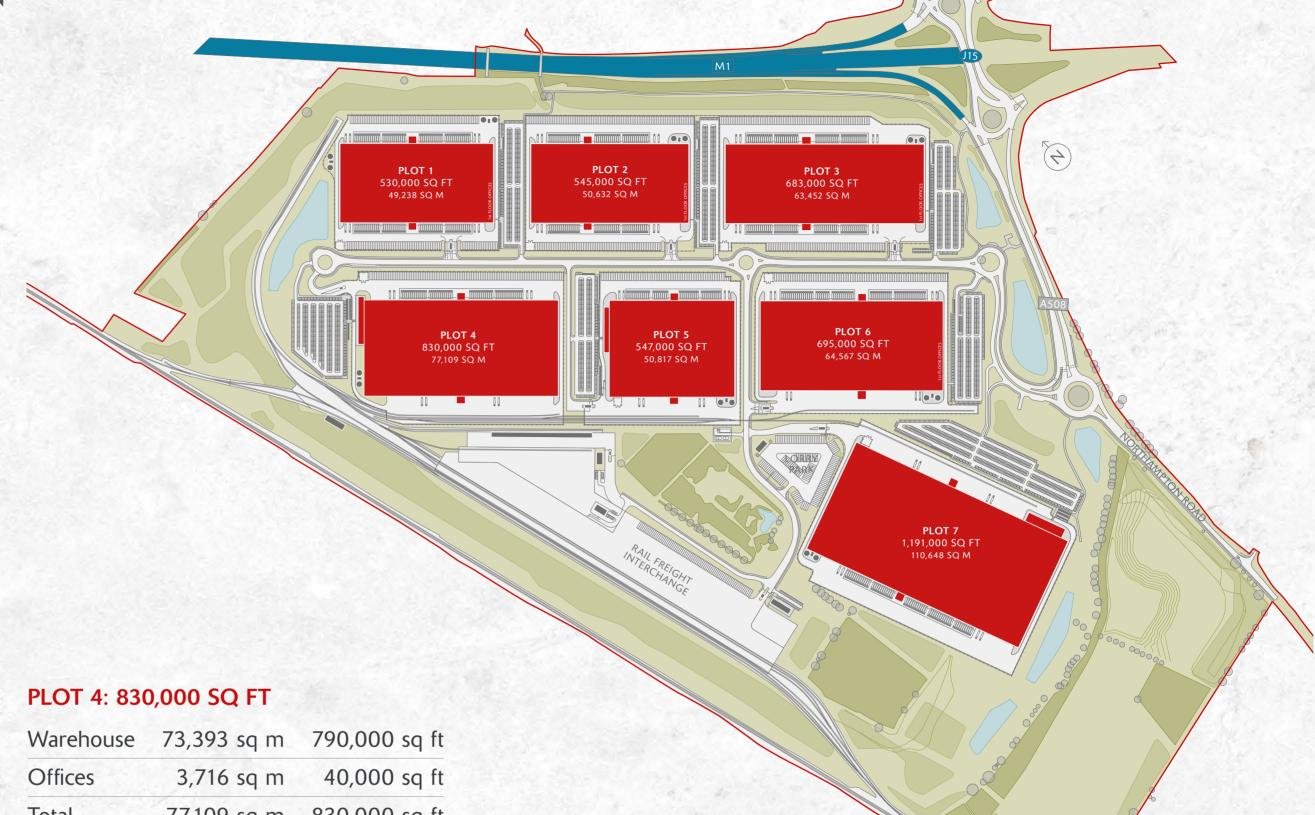
The new strategic rail freight interchange connects the site to West Coast Main Line via the Northampton loop, providing direct access to the major UK ports, the Channel Tunnel and other UK freight interchanges.



### SITEPLAN & SPECIFICATION



### SITEPLAN & SPECIFICATION



### SCHEDULE OF AREAS

### PLOT 1: 530,000 SQ FT

Warehouse	46,452 sq m	500,000 sq ft
Offices	2,787 sq m	30,000 sq ft
Total	49,238 sq m	530,000 sq ft

### PLOT 2: 545,000 SQ FT

Warehouse	47,845 sq m	515,000 sq ft
Offices	2,787 sq m	30,000 sq ft
Total	50,632 sq m	545,000 sq ft

### PLOT 3: 683,000 SQ FT

Warehouse	60,666 sq m	653,000 sq ft
Offices	2,787 sq m	30,000 sq ft
Total	63,452 sq m	683,000 sq ft

Warehouse	73,393 sq m	790,000 sq ft
Offices	3,716 sq m	40,000 sq ft
Total	77,109 sq m	830,000 sq ft

### PLOT 5: 547,000 SQ FT

Warehouse	47,381 sq m	510,000 sq ft
Offices	3,437 sq m	37,000 sq ft
Total	50,817 sq m	547,000 sq ft

### PLOT 6: 695,000 SQ FT

Warehouse	61,316 sq m	660,000 sq ft
Offices	3,252 sq m	35,000 sq ft
Total	64,567 sq m	695,000 sq ft

### PLOT 7: 1,191,000 SQ FT

Warehouse	106,838	sq m	1,150,000	sq ft
Offices	3,809	sq m	41,000	sq ft
Total	110,648	sq m	1,191,000	sq ft

### SITEPLAN & SPECIFICATION

### TYPICAL SPECIFICATION

SEGRO works in partnership with customers to ensure building specifications are tailored to meet individual occupational requirements.



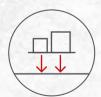
MINIMUM 50M YARDS



MIX OF DOCK LOADING DOORS AND LEVEL ACCESS DOORS



AIR TIGHTNESS TO 2.5M³/HR/M²



50KN/M<sup>2</sup> WAREHOUSE FLOOR LOADING



COMFORT COOLING TO OFFICES



FLEXIBLE EAVES HEIGHTS



LOW ENERGY
HIGH FREQUENCY
LIGHTING TO OFFICES



INTELLIGENT LIGHTING CONTROLS TO OFFICES



TARGETING BREEAM 'EXCELLENT'



CARBON NEUTRAL BUILD OPTIONS AVAILABLE

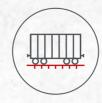


**PLOT 1** 530,000 SQ FT 49,238 SQ M

> RAINWATER HARVESTING



SOLAR THERMAL HEATING



ON SITE STRATEGIC RAIL FREIGHT INTERCHANGE

**PLOT 2** 545,000 SQ FT 50,632 SQ M

> **PLOT 7** 1,191,000 SQ FT 110,648 SQ M

SEGRO LOGISTICS PARK NORTHAMPTON

SITE PLAN & SPECIFICATION

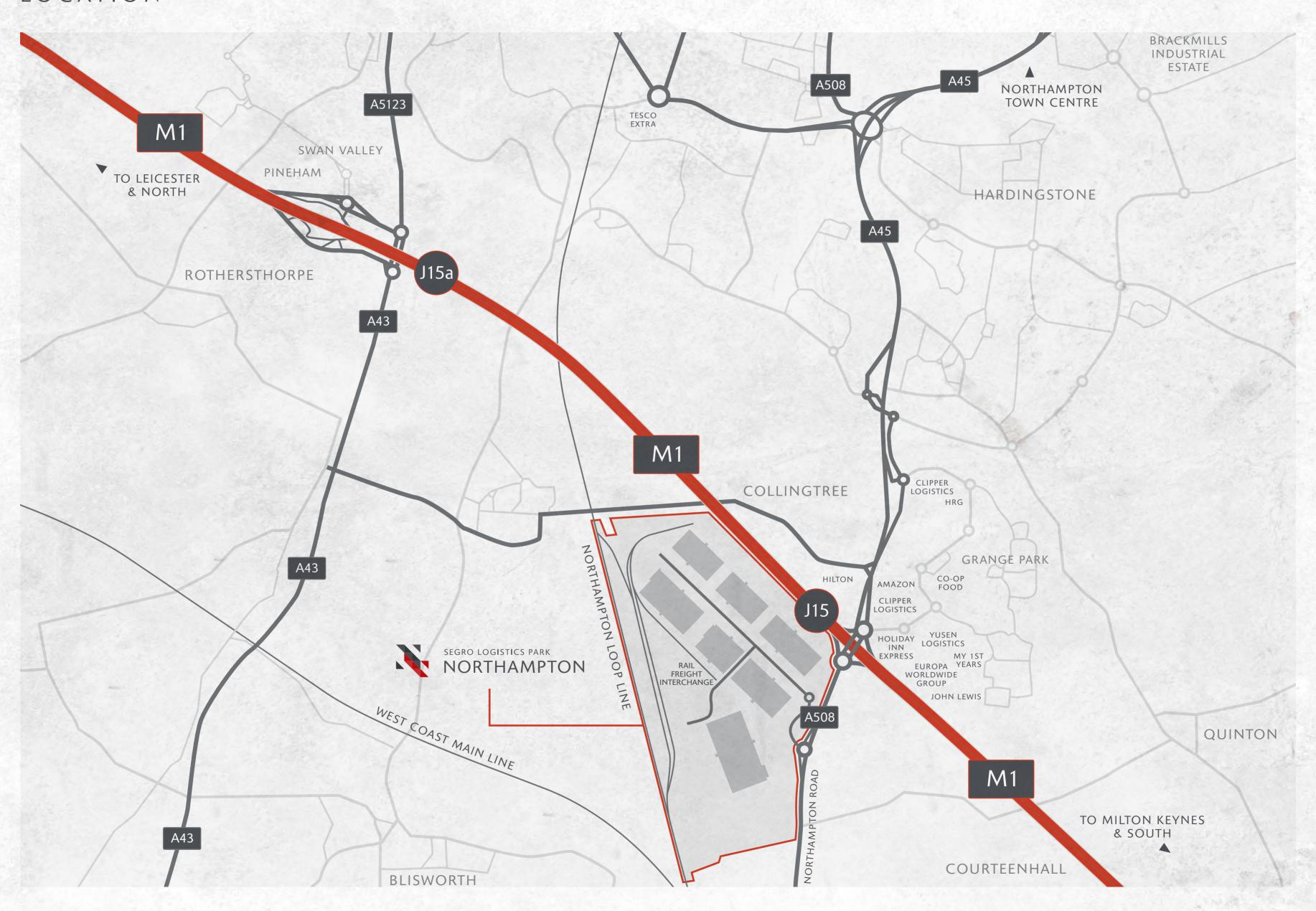


SLPN is strategically located in one of the UK's most sought-after locations for industrial and logistics. Sitting immediately adjacent to the M1 Junction 15 gives the site superiority in terms of connectivity to the national motorway network, and the ability to reach 90% of the UK population within approximately 4 hours' drive time.

# MOVE ON MOVE UP

MOVE FORWARD

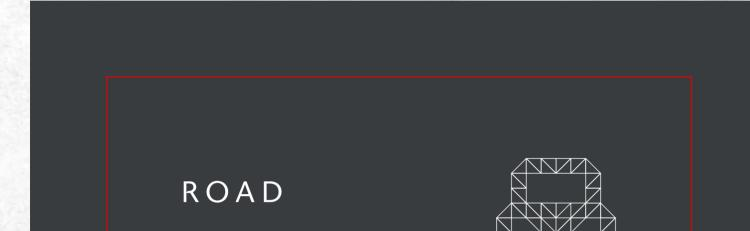
### LOCATION



1 hour drive time

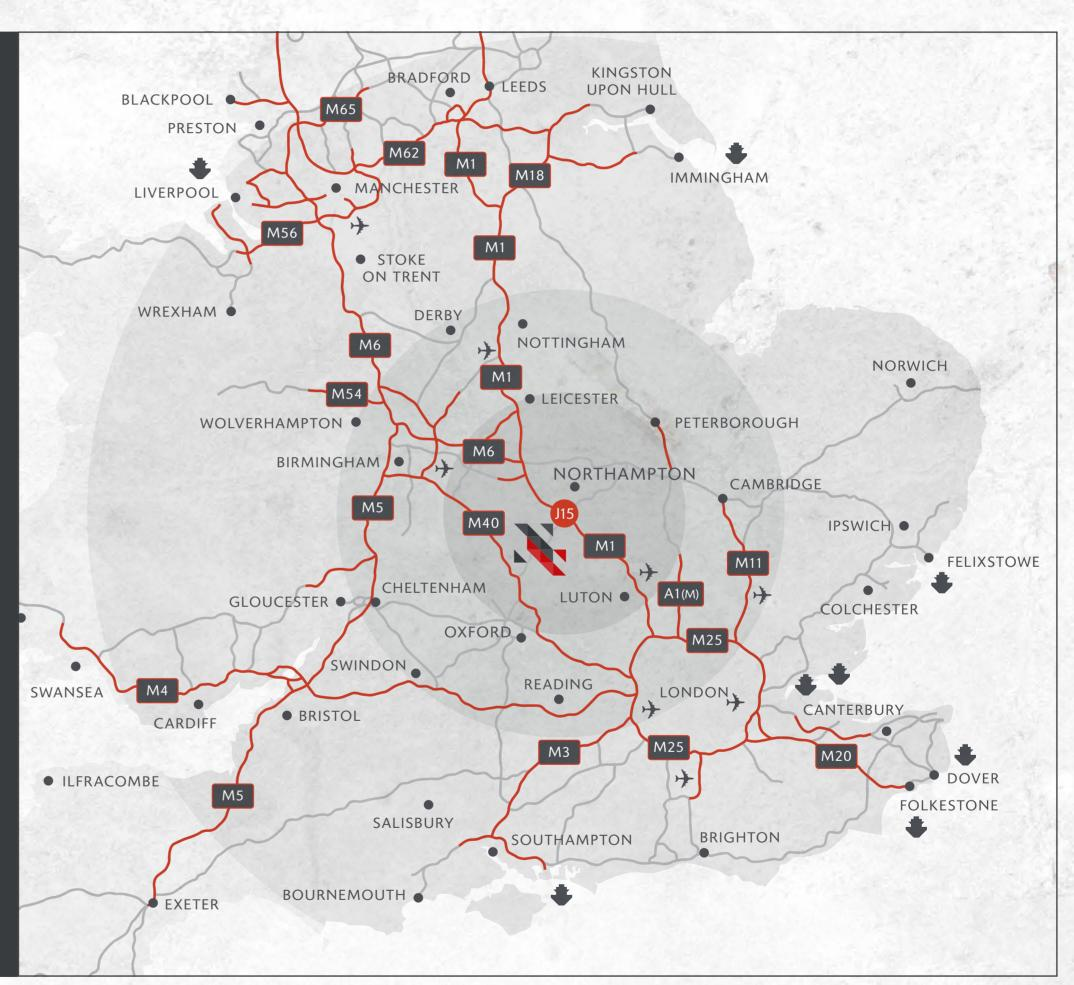
2 hour drive time

3 hour drive time



SLPN is situated immediately adjacent to the M1 Junction 15, providing rapid access to the national motorway network.


M1 J15	0.1 mile
Northampton	4 miles
M6 J1 / A14	24 miles
M25 J21 / M1	42 miles
Birmingham	55 miles
London	64 miles
Leeds	134 miles
Manchester	143 miles
Distances by Google Maps	



1 hour drive time

2 hour drive time

3 hour drive time



SLPN's new strategic rail freight interchange provides national freight services via the West Coast Main Line with direct access to major UK and European destinations.

The new Northampton Railway Station is within 4 miles and benefits from a £20m development project.

50 mins London Euston Birmingham New Street 1 hr 1 mins

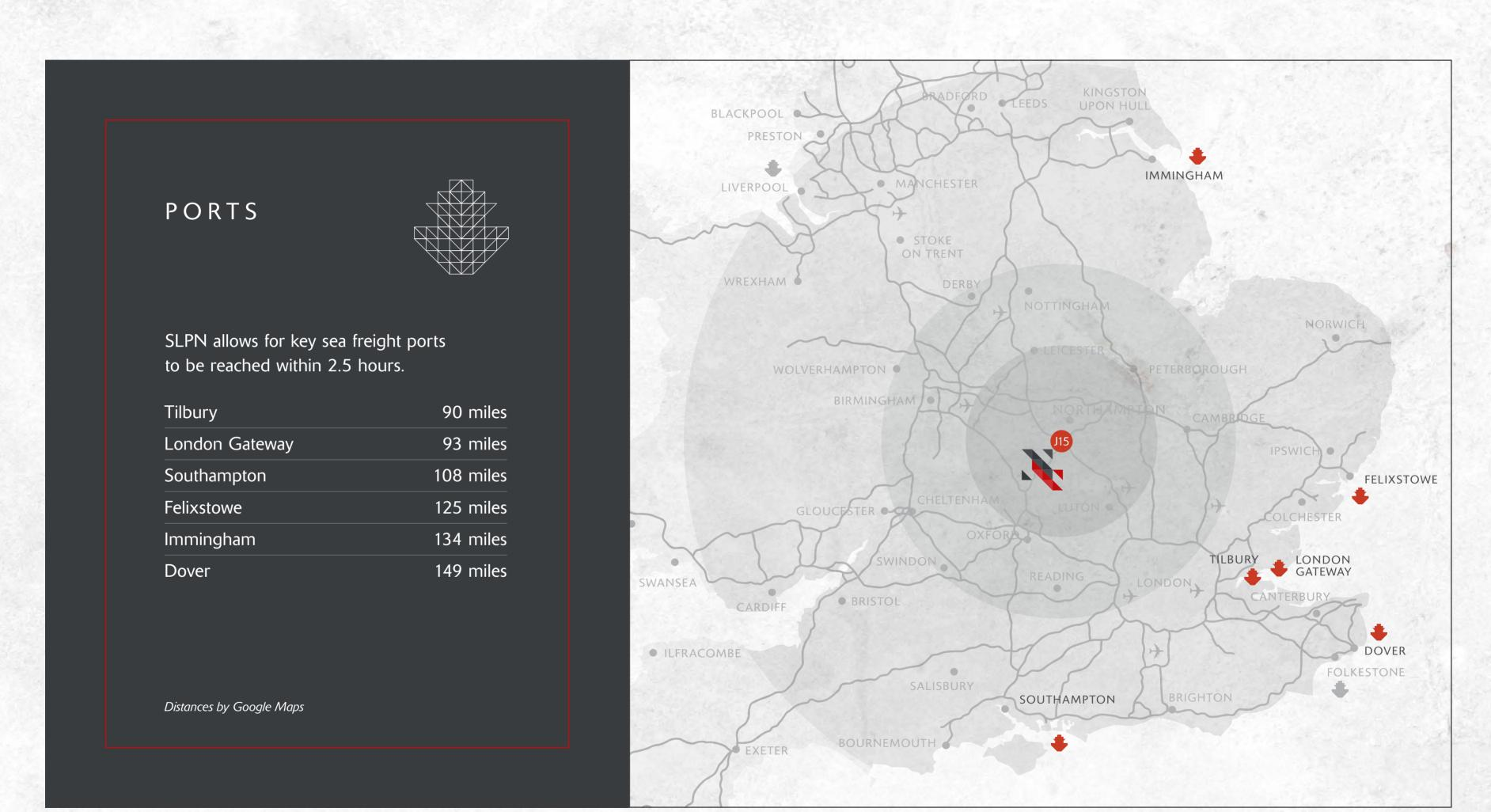
Rail times by londonmidland.com



1 hour drive time

2 hour drive time

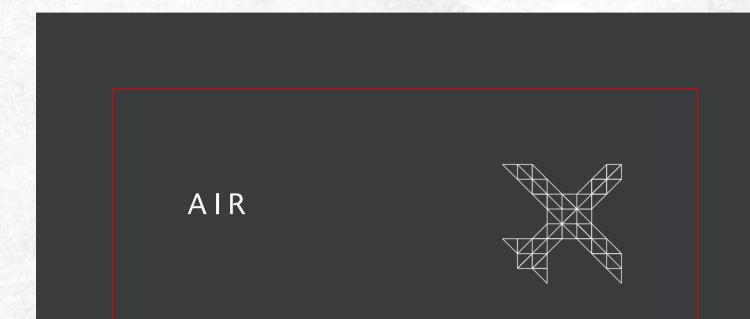
3 hour drive time



1 hour drive time

2 hour drive time

3 hour drive time



SLPN provides easy access to numerous airport connections for both cost effective business flights and freight services.

Luton Airport	35 miles
Birmingham Airport	49 miles
East Midlands Airport	54 miles
London Heathrow Airport	67 miles
London City Airport	76 miles
Stansted Airport	83 miles
London Gatwick Airport	101 miles
Manchester Airport	131 miles
Distances by Google Maps	



# ALL CHANGE FORTHE FUTURE

WE ADVANCE BY MOVING FORWARD.
WE PROGRESS BY THINKING FORWARD.



SLPN has intermodal transport at its heart. As part of the development SEGRO is investing into infrastructure, including the new strategic rail freight interchange (SRFI), and significant improvements to the surrounding road network. With its new SRFI connecting to the West Coast Main Line via the Northampton loop line – and immediate access to the M1

Junction 15, this is the definition of progress in industrial and logistics, and it's happening now.

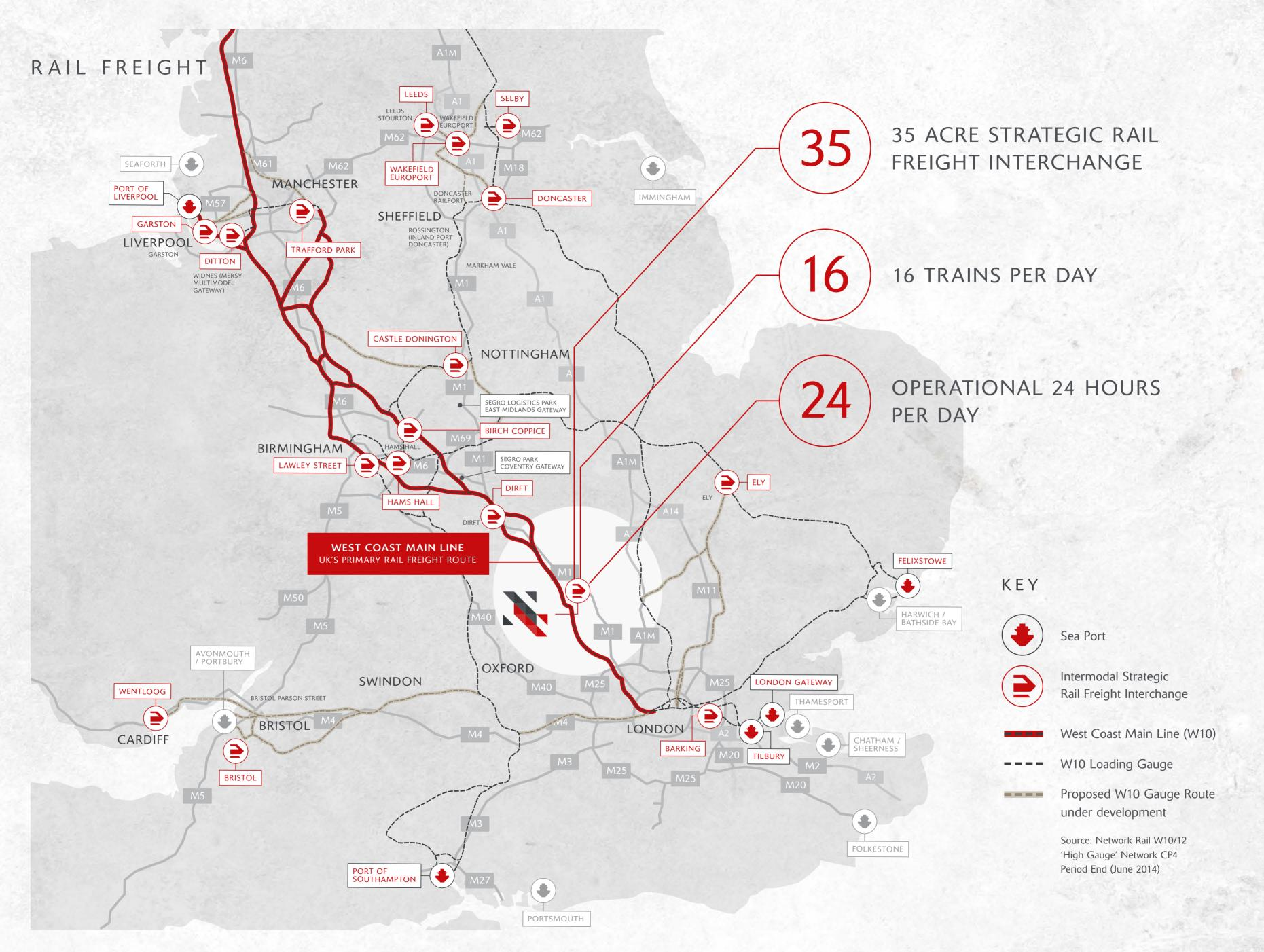
As a result, the scheme will enable customers to benefit from more resilient and sustainable logistics operations, attracting some of the biggest brands operating in the UK.

### RAIL FREIGHT



Image: CGI of SLPN strategic rail freight interchange

SEGRO LOGISTICS PARK NORTHAMPTON



SEGRO LOGISTICS PARK NORTHAMPTON RAIL FREIGHT 17



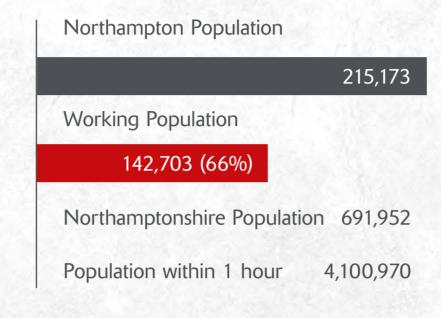
The development of SEGRO Logistics Park
Northampton is expected to create approximately
7,500 direct jobs, with around 120 created during the
infrastructure construction phase. SEGRO is working
alongside local council and community partners to
deliver an employment and skills programme that will
provide training and employment opportunities for
members of the local community.

# THE POPULATION OF NORTHAMPTON HAS RISEN BY 10% IN THE LAST 15 YEARS,

compared to a national increase of 9%, and the resident labour force is currently 142,703. 87% of this workforce are already working in the services sector and within this 29% are in the area of retail and wholesale distribution, ensuring that the local labour pool is ideally suited to working within a distribution environment. A sustainable bus route will connect SLPN to the town centre and local neighbourhoods to the south.



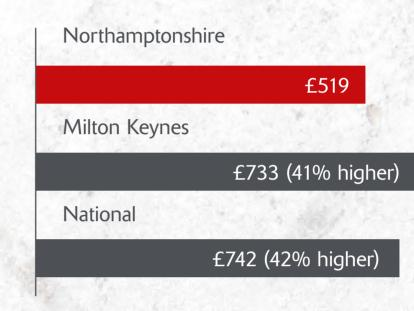
### **POPULATION**





#### COST EFFECTIVE LABOUR

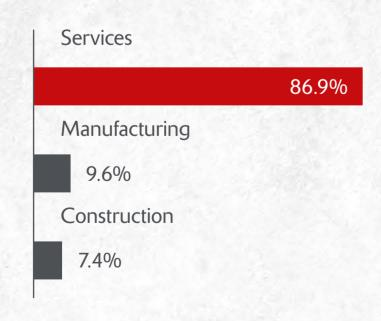
Average weekly pay





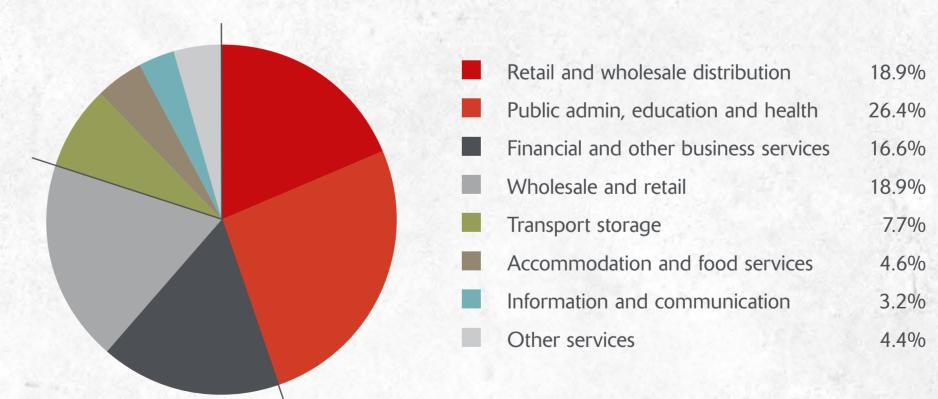
### **WORKFORCE SKILLS**

87% of the total workforce are in the services sector, higher than the national average of 79.3%.





### WORKFORCE SECTOR BREAKDOWN



Sources: nomisweb.co.uk (based on 2011 Census), drivetimemaps.co.uk, ons.gov.uk

SEGRO LOGISTICS PARK NORTHAMPTON LABOUR



Over 80 acres of parkland and amenity grassland will feature as part of the SLPN development. This includes 18km of footpaths, 20km of hedgerows and the planting of 60,000 new trees, creating a welcoming environment for employees and local wildlife alike.

In order to retain a number of species local to the area, hedges and soils are being carefully translocated, whilst supplementary trees are being planted, and wildflower seeds being sown.



### RESPONSIBLE SEGRO

Our Responsible SEGRO framework introduces three long-term priorities to which we can make the greatest business, environmental and social contribution.

We believe that working towards and achieving the goals within the Responsible SEGRO framework will ensure we remain a business fit for the future, one that helps our customers grow, our communities flourish and our people thrive.

In short, we will continue to create the space which allows extraordinary things to happen for many years to come.

For more information, visit SEGRO.com/RepsonsibleSEGRO

# INVESTING IN OUR LOCAL COMMUNITIES AND ENVIRONMENTS

SEGRO is an integral part of the communities in which it operates, and we are committed to contributing to their long-term vitality.

We will create and implement Community Investment Plans for every key market in our portfolio by 2025.

RESPONSIBLE SEGRO

### NURTURING TALENT

SEGRO's people are vital to and inseparable from its success, and we are committed to attracting, enhancing and retaining a diverse range of talented individuals in our business.

We will increase the overall diversity of our own workforce throughout the organisation.

#### CHAMPIONING LOW-CARBON GROWTH

SEGRO recognises that our planet is facing a climate emergency, and we are committed to playing our part in tackling climate change.

Our priority is to eliminate as far as possible the carbon emissions from the development of new buildings and the operation of existing buildings, and we will then ensure that any residual carbon is offset or absorbed meaningfully and effectively.

We will be net-zero carbon by 2030.



### ABOUT SEGRO

SEGRO is a UK Real Estate Investment
Trust (REIT), listed on the London Stock
Exchange and Euronext Paris, and is a leading
owner, manager and developer of modern
warehouses and industrial property. It owns
or manages 10.3 million square metres of space
(110 million square feet) valued at £21.0 billion
serving customers from a wide range of industry
sectors. Its properties are located in and around
major cities and at key transportation hubs in
the UK and in seven other European countries.

See SEGRO.com for further information.

### CONTACT



Peter Monks: 0121 369 0595 Hannah Stainforth: 020 3151 2820 Luke Thacker: 0121 369 0672



Simon Norton:0121 369 0416Georgia Pirbhai:020 3151 4209Tim Harding:020 3151 4228Sam Robinson:0121 369 0138



