

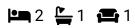
enfields

Enfields Eastleigh 1E Leigh Road, Eastleigh, Southampton, Hampshire, SO50 9FG

T 023 8061 3646 E sales-eastleigh@enfields.co.uk

## Drum Road, Eastleigh, SO50 5ST

Offers Over £175,000











No Forward Chain

· Two Double Bedrooms

• En-Suite To Master Bedroom • Allocated Parking Space

Visitor Parking Available

• Top Floor (Second Floor)


• Open Planned Living/Kitchen • Juliet Balcony Area

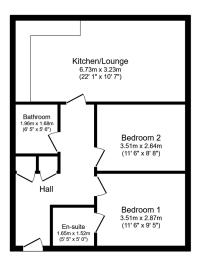
Walking Distance To Town
132 Year Lease Remaining Center












TOTAL: 60.2 m2 (647 sq.ft.)

This floor plan is for illustrative purposes only. It is not drawn to scale. Any measurements, floor areas (including any total floor area), openings and orientations are approximate. No details are guaranteed, they cannot be relied upon for any purpose and do not form any part of any agreement. No liability is taken for any error, omission of

GUIDE PRICE £190,000 - Available with no forward chain is this top floor apartment with two double bedrooms including ensuite to main bedroom and one allocated parking space.



## www.enfields-southampton.co.uk











