

£379,950 Fitzwilliam Close, London N20




2A Church Hill Road, East Barnet, EN4 8TB | office@mantlestates.com



£379,950 Fitzwilliam Close, London N20





Mantlestates are Please to offer this well presented TWO DOUBLE BEDROOM 2nd FLOOR FLAT in GATED DEVELOPMENT with EN-SUITE & BALCONY. Fully fitted kitchen with integrated appliances, Lounge & Dining Area. Fully Double Glazed, under-ground allocated parking, residence gymnasium & communal gardens. 138 YEAR LEASE REMAINING & Offered CHAIN FREE.

2A Church Hill Road, East Barnet, EN4 8TB | office@mantlestates.com

Mantlestates are Please to offer this well presented TWO DOUBLE BEDROOM 2nd FLOOR FLAT in GATED DEVELOPMENT with EN-SUITE & BALCONY. Fully fitted kitchen with integrated appliances, Lounge & Dining Area. Fully double-glazed, under-ground allocated parking, residence gymnasium & communal gardens. 138-YEAR LEASE REMAINING & Offered CHAIN FREE.

ENTRANCE HALL:

Wood floor, video entry phone, storage cupboard, electric heater.

LOUNGE AREA: 3.38m x 3.06m (11.09ft x 10.04ft) 2 double glazed windows to the front aspect, carpet.

DINING AREA: 2.76m x 2.76m (9.06ft x 9.06ft) Double glazed window to the front aspect, carpet, electric heater, double glazed door to the balcony.

KITCHEN: *1.83m x 2.47m (6.00ft x 8.10ft)* Spotlights, fitted fridge/ freezer, electric oven, electric hob, extractor, fitted washing machine, part tiled walls.

BATHROOM: 3.05m x 1.83m (10.01ft x 6.00ft)

Double glazed window to the side aspect, electrically heated towel rail, spotlights, wash hand basin with mixer tap, low-level flush w/c, panel bath with mixer tap, tiled floor, storage cupboard housing hot water cylinder, extractor fan.

BEDROOM 1: 4.90m x 3.05m (16.08ft x 10.01ft) 16.09 > 10.08 X 10.02 Double glazed window to the rear aspect, carpet, electric heater.

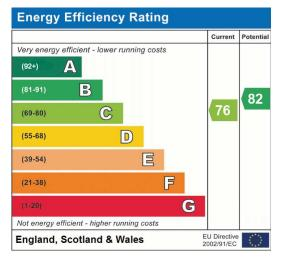
EN-SUITE: 1.85m x 1.54m (6.07ft x 5.05ft)

Double glazed window to the side aspect, walk-in shower cubicle, wash hand basin with mixer tap in vanity unit, low-level flush w/c, tiled floor, part tiled walls, spotlights, extractor, heated towel rail.

BEDROOM 2: 10.04ft x 13.00ft (120' 6" x 156' 0")

10.03 x 13.00 > 10.03 Double glazed window to the rear aspect, electric heater, carpet.

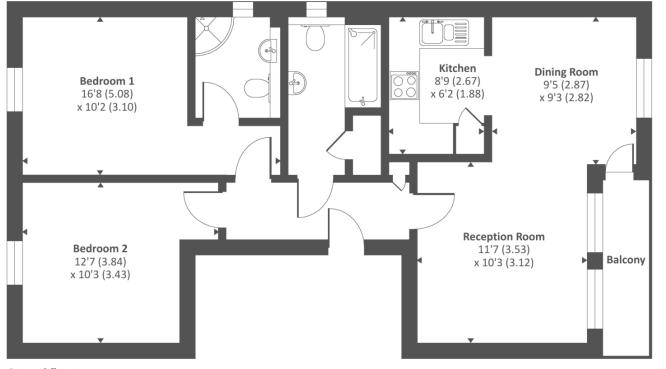




Address: Fitzwilliam Close, London N20



Approximate Area = 694 sq ft / 64.4 sq m For identification only - Not to scale



Second floor

mantlestates