

Portside Village Middlesbrough

millerhomes

the place to be<sup>®</sup>

- 02 Living in Middlesbrough
- 06 Welcome Home
- 10 Plot Information
- 12 Floorplans
- 48 The Miller Difference
- 52 Useful Contacts
- 54 How to Find Us

A new home. The start of a whole new chapter for you and your family. And for us, the part of our job where bricks and mortar becomes a place filled with activity and dreams and fun and love. We put a huge amount of care into the houses we build, but the story's not finished until we match them up with the right people. So, once you've chosen a Miller home, we'll do everything we can to make the rest of the process easy, even enjoyable. From the moment you make your decision until you've settled happily in, we'll be there to help.





12 Portside Village 0.

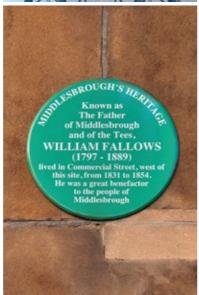





Conveniently situated for access to the A66, and with Trunk Road passing along the front of the development, Portside Village is in easy reach of both Middlesbrough town centre and the superb attractions of the beautiful north east coastline. The popular Coatham Sands beach is just ten minutes drive away. Trains from South Bank Station, a mile away, reach Middlesbrough in six minutes and continue to Darlington, where the national intercity network can be accessed. In addition, LNER now operates direct Azuma services between Middlesbrough and London King's Cross. Frequent bus services link the development with the town centre, and National Cycle Route 1, running through eastern England from Colchester to the Scottish border, passes 600 yards from the development.

The exceptional choice of shops and services in the immediate area includes an Aldi store, a Tesco Extra with a pharmacy department and a B&M Store with a Garden Centre. There are also two convenient electric vehicle charging stations. The familyfriendly Sandstone Nab pub by the entrance to Portside Village offers two children's play areas and a beer garden, complementing the variety of fast food outlets beside the nearby Tesco. A small traditional shopping precinct at Birchington Avenue, just over half a mile away, includes a convenience store and post office, a bakery and a pharmacy, and Cleveland Retail Park, around 20 minutes' walk from Portside Village, incorporates more than a dozen high street names including Currys PC World, Boots and B&Q.









# Welcome home

Just three miles east of the town centre of Middlesbrough and with exceptional local amenities on the doorstep, these energy efficient three and four bedroom homes are ideally situated for enjoying the beautiful coast and the North York Moors. With spacious green areas bringing an open, peaceful ambience, this exciting new neighbourhood balances urban convenience with a distinctive sense of place and community.

Welcome to Portside Village...



The artist's impressions (computergenerated graphics) have been prepared for illustrative purposes and are indicative only. They do not form part of any contract, or constitute a representation or warranty. External appearance may be subject to variation years completion of the project.



# Hazelton

#### Overview

The integration of the staircase into the lounge maximises the sense of space in this practical, inviting home. The hall features a WC and a useful cupboard, the dining kitchen includes french doors and the three bedrooms share the first floor with the family bathroom.

### **Ground Floor**

Lounge 3.52m x 4.38m 11'7" x 14'4"

## Kitchen

2.45m x 3.02m 87" x 971"

#### Dining 2.05m x 2.39m 6'9" x 7'10"

WC 1.67m x 0.96m 5'6" x 3'2"

First Floor Principal Bedroom 2.51m x 3.83m 8'3" x 12'7"

#### Bedroom 2 2.51m x 3.57m

8'3" x 11'9" Bedroom 3 1.90m x 2.39m

### 6'3" x 7'10" Bathroom

1.90m x 1.70m 6'3" x 5'7"

### Floor Space

728 sq ft

Elevational style and materials may vary depending on plot location. Please see Development Sales Manager for details

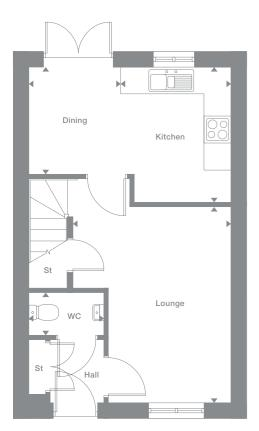
† Window not applicable to plots 195, 240

Plots may be a mirror image of the floor plans. Please see Development Sales Manager for details

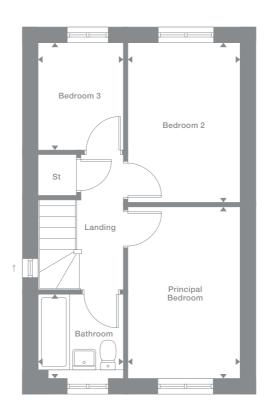


13

### **Ground Floor**



#### First Floor



Photography represents typical Miller Homes' interiors and exteriors. All plans in this brochure are not drawn to scale and are for illustrative purposes only. Consequently, they do not form part of any contract. Room layouts are provisional and may be subject to alteration. Please refer to the 'Important Notice' section at the back of this brochure for more information.

Portside Village 12 Portside Village

# Dayton

#### Overview

The distinctive lounge, superbly designed with an open plan staircase that enhances the spacious ambience, leads into a bright dining kitchen with feature french doors. Storage space includes a useful coat cupboard by the front door, and there is a second cupboard on the landing.

Lounge 3.56m x 4.41m 11'8" x 14'6"

## Kitchen

2.45m x 3.06m 81" x 10'0"

#### Dining 2.08m x 2.43m 6'10" x 8'0"

WC 1.67m x 0.96m 5'6" x 3'2"

#### **Ground Floor**

First Floor Principal Bedroom 2.54m x 3.87m 8'4" x 12'8"

#### Bedroom 2 2.54m x 3.60m

8'4" x 11'10"

#### Bedroom 3 1.90m x 2.43m 6'3" x 8'0"

Bathroom 1.90m x 1.70m 6'3" x 5'7"

#### Floor Space

740 sq ft

Elevational style and materials may vary depending on plot location. Please see Development Sales Manager for details

† Window not applicable to plots 274, 283, 293.

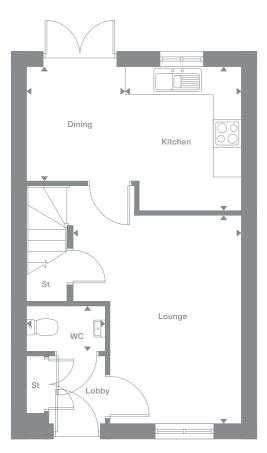
Plots may be a mirror image of the floor plans. Please see Development Sales Manager for details



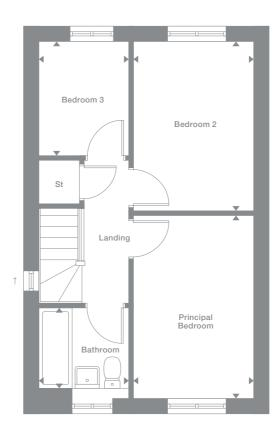
15

Portside Village

### **Ground Floor**



#### First Floor



Photography represents typical Miller Homes' interiors and exteriors. All plans in this brochure are not drawn to scale and are for illustrative purposes only. Consequently, they do not form part of any contract. Room layouts are provisional and may be subject to alteration. Please refer to the 'Important Notice' section at the back of this brochure for more information.

14 Portside Village

# Ingleton

#### Overview

Complementing a bright, comfortable lounge, french doors transform the kitchen and dining room into an airy, adaptable space. A separate laundry adjoins the downstairs WC, and the family bathroom shares the first floor with three bedrooms, including an en-suite principle bedroom with built-in storage space.

### **Ground Floor**

Lounge 3.53m x 4.45m 11'7" x 14'8"

#### Kitchen/Dining 3.27m x 3.80m 10'9" x 12'6"

#### Laundry 1.11m x 1.92m 3'8" x 6'4"

#### WC 1.11m x 1.78m 3'8" x 5'10"

#### First Floor

Principal Bedroom 2.98m x 3.24m 9'9" x 10'8"

#### En-Suite 1.18m x 1.99m 3'10" x 6'7"

#### Bedroom 2 2.37m x 3.22m 7'10" x 10'7"

#### Bedroom 3 2.00m x 2.14m 6'7" x 7'0"

#### Bathroom 2.37m x 1.70m 7'10" x 5'7"

#### Floor Space

806 sq ft

Elevational style and materials may vary depending on plot location. Please see Development Sales Manager for details

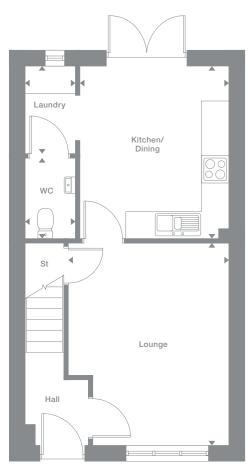
† Window not applicable to all plots. Please see Development Sales Manager for details

Plots may be a mirror image of the floor plans. Please see Development Sales Manager for details

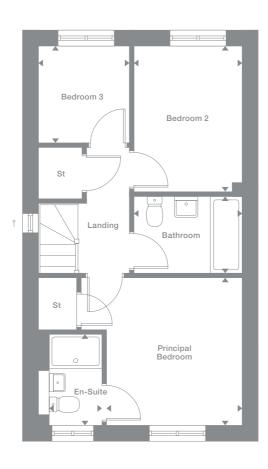


17

### **Ground Floor**



#### First Floor



Photography represents typical Miller Homes' interiors and exteriors. All plans in this brochure are not drawn to scale and are for illustrative purposes only. Consequently, they do not form part of any contract. Room layouts are provisional and may be subject to alteration. Please refer to the 'Important Notice' section at the back of this brochure for more information.

Portside Village Notice' section at the back of this brochure for more information. Portside Village

# Overton

#### Overview

With its bright lounge and light, airy kitchen, where french doors add a focal point to the dining area, this attractive home is ideal for entertaining. There is a dedicated laundry space, and the principal bedroom includes an en-suite shower and a generously sized cupboard.

#### Ground Floor

Lounge 3.56m x 4.49m 11'8" x 14'9"

#### Kitchen/Dining 3.31m x 3.83m 10'10" x 12'7"

Laundry 1.11m x 1.96m 3'8" x 6'5"

#### WC 1.11m x 1.78m 3'8" x 5'10"

#### First Floor

Principal Bedroom 3.09m x 3.28m 10'2" x 10'9"

# En-Suite

1.18m x 2.03m 3'10" x 6'8"

#### Bedroom 2 2.37m x 3.26m 7'10" x 10'8"

Bedroom 3 2.04m x 2.17m 6'8" x 7'2"

#### Bathroom 2.37m x 1.69m

7'10" x 5'7"

## Floor Space

819 sq ft

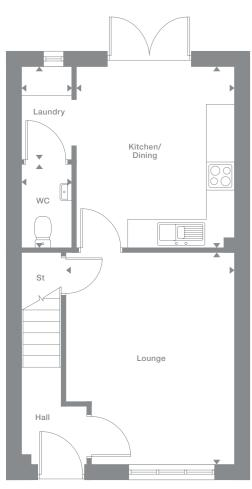
Elevational style and materials may vary depending on plot location. Please see Development Sales Manager for details

† Window not applicable to all plots. Please see Development Sales Manager for details

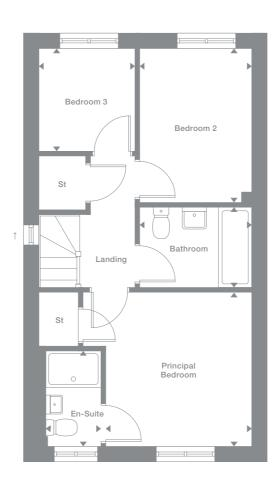
Plots may be a mirror image of the floor plans. Please see Development Sales Manager for details



### **Ground Floor**



#### First Floor



Photography represents typical Miller Homes' interiors and exteriors. All plans in this brochure are not drawn to scale and are for illustrative purposes only. Consequently, they do not form part of any contract. Room layouts are provisional and may be subject to alteration. Please refer to the 'Important Notice' section at the back of this brochure for more information.

Notice' section at the back of this

Portside Village

Notice' section at the back of this
brochure for more information.

Portside Village

# Wilton

#### Overview

With dual aspect windows in the lounge and the kitchen, and french doors in the dining area, this is a delightfully light, airy home. Upstairs, in addition to the family bathroom there are three bedrooms, one of them en-suite and another with dual aspect outlooks.

#### **Ground Floor**

Lounge 4.65m x 2.98m 15'3" x 9'9"

# Kitchen

2.88m x 3.42m 9'6" x 11'3"

#### Dining 1.76m x 2.32m 5'10" x 7'8"

WC 1.67m x 1.00m 5'6" x 3'3"

First Floor Principal Bedroom 3.32m x 2.98m 10'11" x 9'9"

#### En-Suite

1.00m x 2.75m 3'4" x 9'0"

#### Bedroom 2

2.53m x 3.42m 8'4" x 11'3"

# Bedroom 3

2.02m x 3.42m 6'8" x 11'3"

#### Bathroom

1.70m x 1.96m 5'7" x 6'5"

#### Floor Space

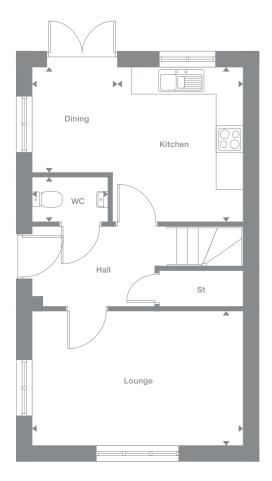
837 sq ft

Elevational style and materials may vary depending on plot location. Please see Development Sales Manager for details

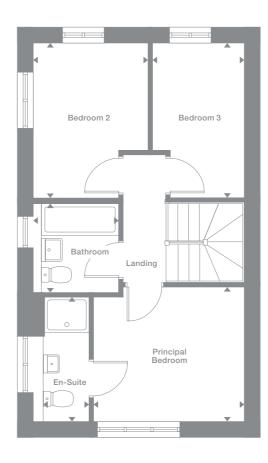
Plots may be a mirror image of the floor plans. Please see Development Sales Manager for details



### **Ground Floor**



#### First Floor



Photography represents typical Miller Homes' interiors and exteriors. All plans in this brochure are not drawn to scale and are for illustrative purposes only. Consequently, they do not form part of any contract. Room layouts are provisional and may be subject to alteration. Please refer to the 'Important Notice' section at the back of this brochure for more information.

Portside Village Portside Village

# Kingston

#### Overview

Both the lounge and the kitchen are dual aspect, with the bay window of the lounge and french doors in the dining area adding to the light, open ambience. One of the three bedrooms is also dual aspect, while the principal bedroom includes en-suite facilities.

#### **Ground Floor**

Lounge 4.68m x 3.91m 15'5" x 12'10"

#### Kitchen 2.91m x 3.45m 9'7" x 11'4"

Dining 1.76m x 2.40m 5'10" x 7'11"

#### WC 1.67m x 0.96m 5'6" x 3'2"

First Floor Principal Bedroom 3.37m x 3.01m 11'1" x 9'11"

# En-Suite

1.01m x 2.78m 3'4" x 9'2"

#### Bedroom 2 2.56m x 3.46m

8'5" x 11'4" Bedroom 3 2.02m x 3.46m

## 6'8" x 11'4" Bathroom

1.70m x 1.96m 5'7" x 6'5"

#### Floor Space 869 sq ft

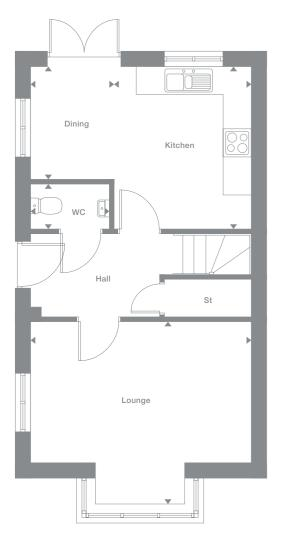
Elevational style and materials may vary depending on plot location. Please see Development Sales Manager for details

Plots may be a mirror image of the floor plans. Please see Development Sales Manager for details

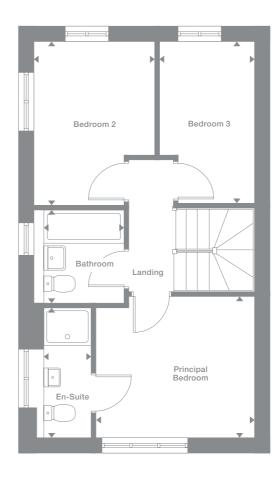


## **Ground Floor**

22



#### First Floor



Photography represents typical Miller Homes' interiors and exteriors. All plans in this brochure are not drawn to scale and are for illustrative purposes only. Consequently, they do not form part of any contract. Room layouts are provisional and may be subject to alteration. Please refer to the 'Important Notice' section at the back of this brochure for more information.

23 Portside Village Portside Village

# Whitton

#### Overview

The bright lounge shares the ground floor with a downstairs WC and a bright kitchen where french doors add special appeal to the dining area. The family bathroom shares the first floor with three bedrooms, including a superb en-suite principal bedroom with a walk-in cupboard.

Lounge 2.96m x 4.73m 9'9" x 15'6"

# Kitchen

2.86m x 3.51m 9'5" x 11'6"

#### Dining 2.37m x 3.51m 7'9" x 11'6"

WC 1.03m x 1.63m 3'5" x 5'4"

#### **Ground Floor**

Principal Bedroom 3.21m x 3.69m 10'7" x 12'1"

## En-Suite

1.92m x 1.95m 6'4" x 6'5"

First Floor

#### Bedroom 2 2.98m x 2.46m 9'10" x 8'1"

#### Bedroom 3 2.15m x 3.51m 7'1" x 11'6"

#### Bathroom 1.70m x 2.04m 5'7" x 6'8"

### Floor Space

947 sq ft

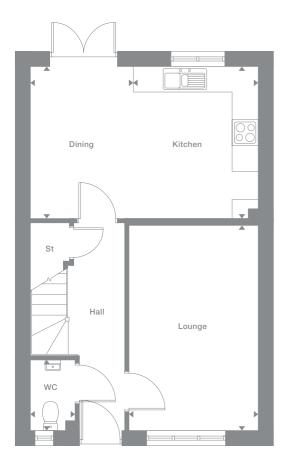
Elevational style and materials may vary depending on plot location. Please see Development Sales Manager for details

† Window not applicable to plots 88, 171, 214, 217

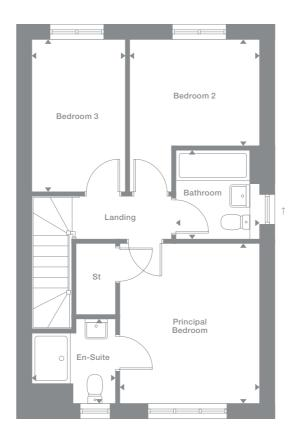
Plots may be a mirror image of the floor plans. Please see Development Sales Manager for details



### **Ground Floor**



#### First Floor



Photography represents typical Miller Homes' interiors and exteriors. All plans in this brochure are not drawn to scale and are for illustrative purposes only. Consequently, they do not form part of any contract. Room layouts are provisional and may be subject to alteration. Please refer to the 'Important Notice' section at the back of this brochure for more information.

# **Tiverton**

#### Overview

The superb kitchen and dining room with its french doors out to the garden, perfect for barbecues, provides a perfect focal point for lively family life that complements the bright, comfortable lounge. The three bedrooms include a sumptuous principal suite with a built-in cupboard.

#### **Ground Floor**

Lounge 3.10m x 4.71m 10'2" x 15'6"

## Kitchen

2.86m x 3.50m 9'5" x 11'6"

# **Dining** 2.44m x 2.70m 8'0" x 8'10"

WC 0.95m x 2.28m 3'2" x 7'6"

#### or First Floor

Principal Bedroom 3.64m x 3.38m 12'0" x 11'1"

## En-Suite

1.34m x 2.26m 4'5" x 7'5"

# Bedroom 2

3.21m x 2.83m 10'7" x 9'4"

#### Bedroom 3 1.99m x 2.83m 67" x 9'4"

Bathroom 1.70m x 1.95m 5'7" x 6'5"

### Floor Space

956 sq ft

Elevational style and materials may vary depending on plot location. Please see Development Sales Manager for details

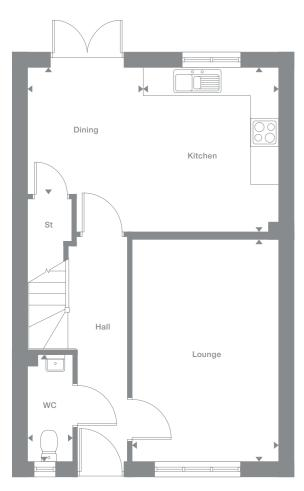
† Window not applicable to plots 5, 8, 167, 209, 266, 291

Plots may be a mirror image of the floor plans. Please see Development Sales Manager for details

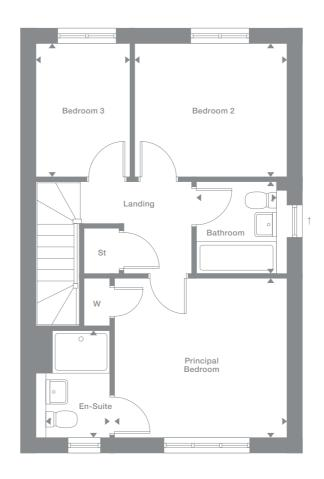


27

#### **Ground Floor**



#### First Floor



Photography represents typical Miller Homes' interiors and exteriors. All plans in this brochure are not drawn to scale and are for illustrative purposes only. Consequently, they do not form part of any contract. Room layouts are provisional and may be subject to alteration. Please refer to the 'Important Notice' section at the back of this brochure for more information.

Portside Village Notice' section at the back of this brochure for more information. Portside Village

# Knightswood

#### Overview

A broad hallway leads past the inviting lounge into a bright kitchen and dining room incorporating stylish french doors. There is a convenient downstairs WC in addition to the family bathroom, and the four bedrooms include a luxurious en-suite principal bedroom with a dressing area.

#### Ground Floor

Lounge 2.52m x 4.26m 8'3" x 14'0"

# **Kitchen** 2.72m x 2.86m 8'11" x 9'5"

**Dining** 2.08m x 2.86m 6'10" x 9'5"

#### WC 1.04m x 1.41m 3'5" x 4'8"

#### First Floor

Principal Bedroom 3.08m x 2.63m 10'2" x 8'8"

#### Dressing 1.81m x 2.08m

5'11" x 6'10"

#### En-Suite 1.18m x 2.08m 3'10" x 6'10"

Bedroom 2 2.45m x 3.82m 8'0" x 12'6"

#### Bedroom 3 2.66m x 3.35m 8'9" x 11'0"

Bedroom 4 2.26m x 2.73m 7'5" x 9'0"

#### Bathroom 2.05m x 1.70m 6'9" x 5'7"

#### Floor Space 916 sq ft

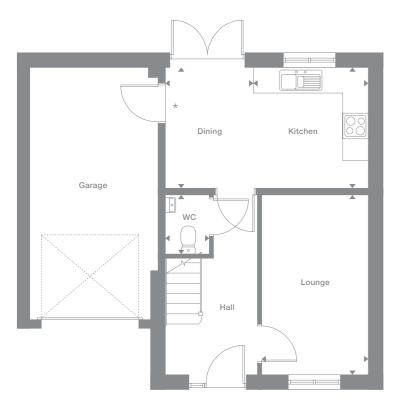
Elevational style and materials may vary depending on plot location. Please see Development Sales Manager for details

\* Optional garage door

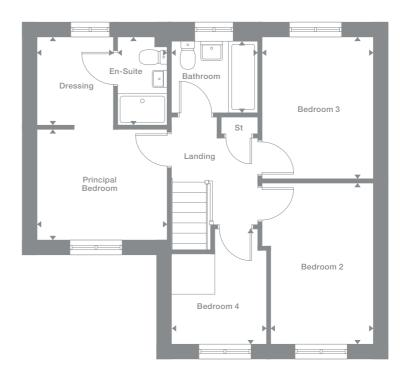
Plots may be a mirror image of the floor plans. Please see Development Sales Manager for details



#### **Ground Floor**



#### First Floor



Photography represents typical Miller Homes' interiors and exteriors. All plans in this brochure are not frawn to scale and are for illustrative purposes only. Consequently, they do not form part of any contract. Room layouts are provisional and may be subject to alteration. Please refer to the 'Important Notice' section at the back of this brochure for more information.

# Beechwood

**Ground Floor** 

Garage

#### Overview

The generously sized entrance hall instantly establishes the prestigious quality found in every aspect of this family home, from the dining area's french doors to the dedicated dressing area in the en-suite principal bedroom. The fourth bedroom offers the option of creating a private study.

Lounge 2.58m x 4.33m 8'6" x 14'3"

Dining 6'11" x 9'5"

### 1.04m x 1.41m 3'5" x 4'8"

#### First Floor

Principal Bedroom 3.05m x 2.70m 10'0" x 8'10"

# Dressing

1.77m x 2.07m

# En-Suite

3′10" x 6′10"

# 8'0" x 12'8"

2.73m x 3.39m 8'11" x 11'2"

2.05m x 1.69m 6'9" x 5'7"

#### **Ground Floor**

#### Kitchen 2.75m x 2.86m 9'1" x 9'5"

2.11m x 2.86m

# WC

5'10" x 6'10"

# 1.18m x 2.07m

#### Bedroom 2 2.44m x 3.85m

# Bedroom 3

# Bedroom 4

#### 2.33m x 2.25m 7'8" x 7'5"

# Bathroom

#### Floor Space 935 sq ft

Elevational style and materials may vary depending on plot location. Please see Development Sales Manager for details

\* Optional garage door

Plots may be a mirror image of the floor plans. Please see Development Sales Manager for details



#### First Floor



Lounge

WC

Dining

Kitchen

Photography represents typical Miller Homes' interiors and exteriors. All plans in this brochure are not drawn to scale and are for illustrative purposes only. Consequently, they do not form part of any contract. Room layouts are provisional and may be subject to alteration. Please refer to the 'Important Notice' section at the back of this brochure for more information.

# Tollwood

#### Overview

With a dedicated laundry, and french doors enhancing the dining area, the kitchen provides a bright social hub that perfectly complements the adjoining lounge. The family bathroom joins the four bedrooms on the first floor, and the en-suite principal bedroom features a luxurious dressing area.

#### **Ground Floor**

Lounge 3.18m x 4.59m 10'5" x 15'1"

#### Kitchen/Dining 4.12m x 3.26m 13'7" x 10'8"

#### Laundry 1.95m x 1.92m 6'5" x 6'4"

WC 1.00m x 1.92m 3'3" x 6'4"

Principal Bedroom 4.12m x 2.47m 13'7" x 8'1"

# En-Suite

6'8" x 3'10"

## 2.04m x 1.65m 6'8" x 5'5"

3.05m x 3.69m

10'2" x 7'11"

2.05m x 2.18m

#### First Floor

# 2.04m x 1.18m

Dressing

# Bedroom 2

# 10'0" x 12'1"

#### Bedroom 3 3.11m x 2.41m

#### Bedroom 4 1.92m x 3.54m 6'4" x 11'8"

## Bathroom 6'9" x 7'2"

#### Floor Space 1,025 sq ft

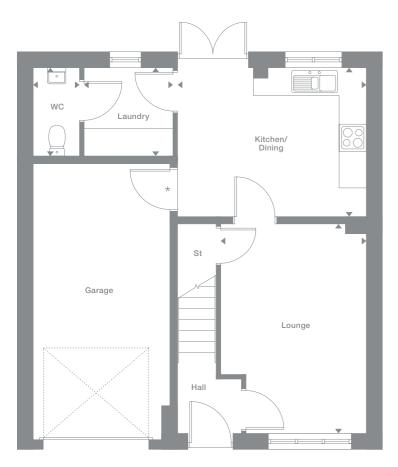
Elevational style and materials may vary depending on plot location. Please see Development Sales Manager for details

\* Optional garage door

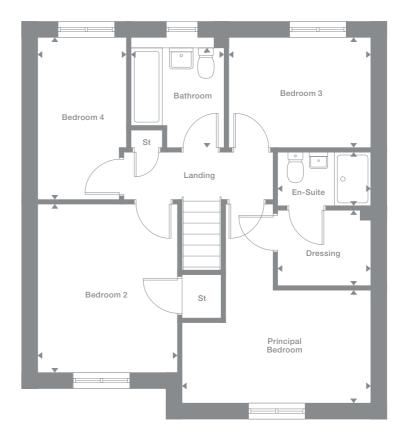
Plots may be a mirror image of the floor plans. Please see Development Sales Manager for details



### **Ground Floor**



#### First Floor



Photography represents typical Miller Homes' interiors and exteriors. All plans in this brochure are not drawn to scale and are for illustrative purposes only. Consequently, they do not form part of any contract. Room layouts are provisional and may be subject to alteration. Please refer to the 'Important Notice' section at the back of this brochure for more information.

33

# Elderwood

#### Overview

With features like a separate laundry room adding convenience, this is a home designed to maximise the pleasures of everyday life. French doors bring garden access to the bright kitchen and dining room, and the principal bedroom en-suite is entered via a dedicated dressing room.

Lounge 3.25m x 4.66m 10'8" x 15'4"

Kitchen/Dining 4.19m x 3.26m 13'9" x 10'8"

Laundry 1.95m x 1.92m 6'5" x 6'4"

WC 1.00m x 1.92m 3'3" x 6'4"

#### **Ground Floor**

Principal Bedroom 4.19m x 2.50m 13'9" x 8'3"

10'2" x 8'0"

#### First Floor

Dressing 2.04m x 1.65m 6'8" x 5'5"

En-Suite 2.04m x 1.18m 6'8" x 3'10"

Bedroom 2 3.05m x 3.73m 10'0" x 12'3"

Bedroom 3 3.11m x 2.44m

Bedroom 4 1.96m x 3.58m 6'5" x 11'9"

Bathroom 2.08m x 2.22m 6'10" x 7'4"

#### Floor Space 1,045 sq ft

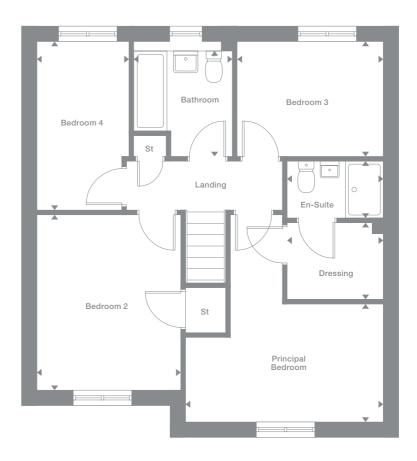
Elevational style and materials may vary depending on plot location. Please see Development Sales Manager for details

\* Optional garage door

Plots may be a mirror image of the floor plans. Please see Development Sales Manager for details

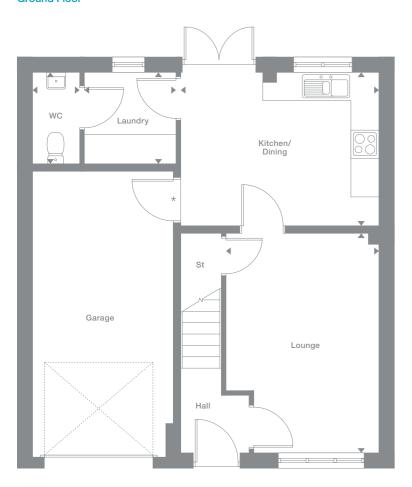


#### First Floor



Photography represents typical Miller Homes' interiors and exteriors. All plans in this brochure are not drawn to scale and are for illustrative purposes only. Consequently, they do not form part of any contract. Room layouts are provisional and may be subject to alteration. Please refer to the 'Important Notice' section at the back of this brochure for more information.

## **Ground Floor**



# Skywood

#### Overview

The stylish lounge opens on to a bright, inspiring kitchen, a natural social hub, with french doors adding flexibility to the dining area. The laundry and downstairs WC add convenience, and the landing leads to the family bathroom and four bedrooms, one of them en-suite.

Lounge 3.27m x 4.82m 10'9" x 15'10"

# Kitchen

2.95m x 3.26m 9'8" x 10'9"

#### Laundry 1.60m x 2.09m 5'3" x 6'10"

Dining 2.84m x 3.26m 9'4" x 10'9"

# WC

1.60m x 1.07m 5'3" x 3'6"

#### **Ground Floor**

First Floor Principal Bedroom 4.27m x 2.88m 14'0" x 9'6"

## En-Suite

1.83m x 2.38m 6'0" x 7'10"

# Bedroom 2

3.70m x 2.82m 12'2" x 9'3"

#### Bedroom 3 3.13m x 2.61m 10'3" x 8'7"

Bedroom 4 3.70m x 2.82m

## 12'2" x 9'3" Bathroom

1.70m x 2.09m 5'7" x 6'10"

# Floor Space

1,144 sq ft

Elevational style and materials may vary depending on plot location. Please see Development Sales Manager for details

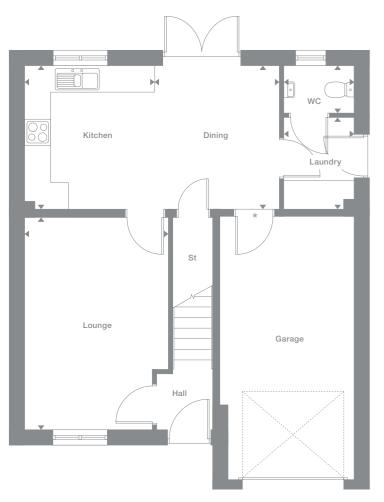
# \* Optional garage door

† Window not applicable to plots 236, 238, 251

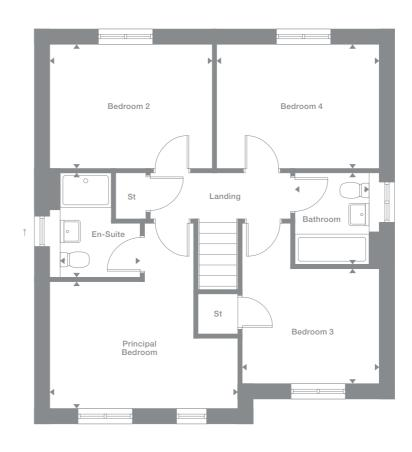
Plots may be a mirror image of the floor plans. Please see Development Sales Manager for details



### **Ground Floor**



#### First Floor



Photography represents typical Miller Homes' interiors and exteriors. All plans in this brochure are not drawn to scale and are for illustrative purposes only. Consequently, they do not form part of any contract. Room layouts are provisional and may be subject to alteration. Please refer to the 'Important Notice' section at the back of this brochure for more information.

Portside Village 37 Portside Village

# Hazelwood

#### Overview

The broad entrance canopy demonstrates the blend of visual appeal and utility found throughout this exciting home. The lounge opens on to a light dining kitchen with french doors and a separate laundry, one of the bedrooms is en-suite and another includes a useful cupboard.

Lounge 3.38m x 4.86m 11'1" x 15'11"

#### Kitchen 2.95m x 3.18m 9'8" x 10'5"

Dining 2.91m x 3.18m 9'7" x 10'5"

#### Laundry 1.60m x 2.13m 5'3" x 7'0"

WC 1.60m x 0.96m 5'3" x 3'2 "

#### **Ground Floor**

First Floor Principal Bedroom 4.38m x 2.90m 14'5" x 9'6"

# En-Suite

1.87m x 2.45m 6'2" x 81"

## Bedroom 2

3.73m x 2.70m 12'3" x 8'10"

#### Bedroom 3 3.73m x 2.70m 12'3" x 8'10"

Bedroom 4 3.09m x 2.65m 10'2" x 8'8"

#### Bathroom 1.70m x 2.14m

5'7" x 7'0"

## Floor Space

1,150 sq ft

Elevational style and materials may vary depending on plot location. Please see Development Sales Manager for details

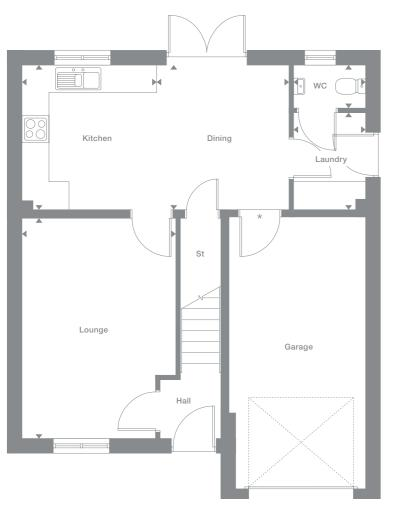
# \* Optional garage door

† Window not applicable to plots 269, 287

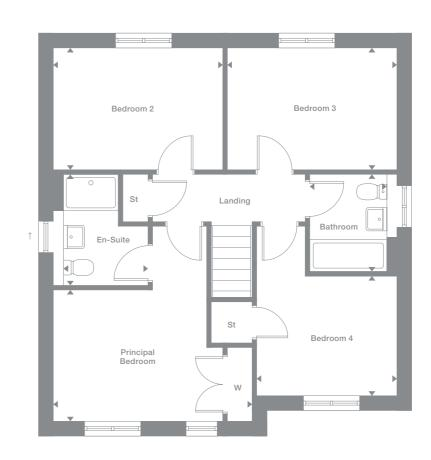
Plots may be a mirror image of the floor plans. Please see Development Sales Manager for details



### **Ground Floor**



#### First Floor





Photography represents typical Miller Homes' interiors and exteriors. All plans in this brochure are not drawn to scale and are for illustrative purposes only. Consequently, they do not form part of any contract. Room layouts are provisional and may be subject to alteration. Please refer to the 'Important Notice' section at the back of this brochure for more information.

Portside Village 39 Portside Village

# Portwood

#### Overview

The magnificent dual aspect, L-shaped family room extends into a light-filled dining area opening to the garden, and a stylish, ergonomic galley kitchen with a separate laundry. The bathroom has a separate shower, and the four bedrooms include an en-suite principal bedroom with dressing room.

Lounge 2.93m x 4.08m 9'7" x 13'5"

## Kitchen

3.45m x 2.70m 11'4" x 8'10"

#### Laundry 1.91m x 1.71m 6'4" x 5'7"

Dining 3.03m x 4.16m 9'11" x 13'8"

#### Family 3.03m x 2.76m 9'11" x 9'1"

WC 1.91m x 0.90m 6'4" x 2'11"

#### **Ground Floor**

Principal Bedroom 3.14m x 2.75m 10'4" x 9'0"

# En-Suite

1.97m x 1.55m 6'6" x 51"

First Floor

## Dressing

1.85m x 1.85m 61" x 61"

#### Bedroom 2 2.93m x 3.81m 9'7" x 12'6"

Bedroom 3 3.72m x 2.44m

12'3" x 8'0"

7'1" x 9'11"

#### Bedroom 4/Study 2.15m x 3.02m

Bathroom 2.05m x 1.69m 6'9" x 5'7"

### Floor Space

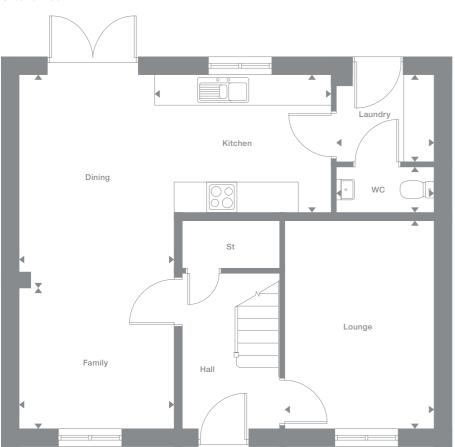
1,212 sq ft

Elevational style and materials may vary depending on plot location. Please see Development Sales Manager for details

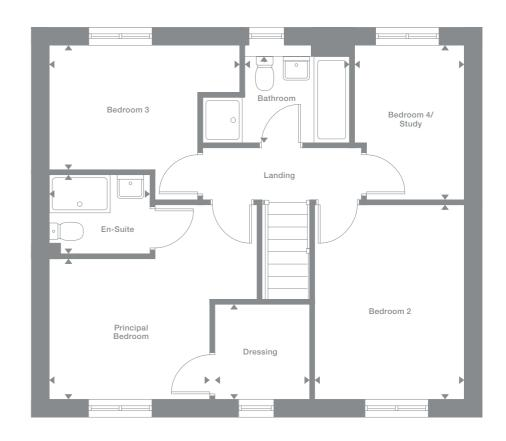
Plots may be a mirror image of the floor plans. Please see Development Sales Manager for details



### **Ground Floor**



#### First Floor



Photography represents typical Miller Homes' interiors and exteriors. All plans in this brochure are not drawn to scale and are for illustrative purposes only. Consequently, they do not form part of any contract. Room layouts are provisional and may be subject to alteration. Please refer to the 'Important Notice' section at the back of this brochure for more information.

# Pearwood

Overview The L-shaped, dual aspect family room, extending into a galley-style kitchen, presents a fascinating space that changes character as you pass through a dining area with french doors. There is a walk-in hall cupboard, a laundry and the en-suite principal

bedroom includes a dressing room.

#### **Ground Floor**

Lounge 2.96m x 4.15m 9'9" x 13'7"

# Kitchen

3.45m x 2.70m 11'4" x 8'10"

#### Laundry 1.91m x 1.71m 6'4" x 5'7"

Dining 3.06m x 4.23m 10'1" x 13'11"

#### Family 3.06m x 2.77m 10'1" x 9'1"

WC 1.91m x 0.90m 6'4" x 2'11"

#### First Floor

Principal Bedroom 3.18m x 2.76m 10'5" x 9'1"

# Dressing

1.85m x 1.97m 6'1" x 6'6"

# En-Suite

1.97m x 1.55m 6'6" x 5'1"

#### Bedroom 2 2.96m x 3.92m

9'9" x 12'10"

#### Bedroom 3 3.76m x 2.50m

12'4" x 8'2"

#### Bedroom 4 2.18m x 2.99m 7'2" x 9'10"

Bathroom 2.05m x 1.70m 6'9" x 5'7"

#### Floor Space 1,235 sq ft

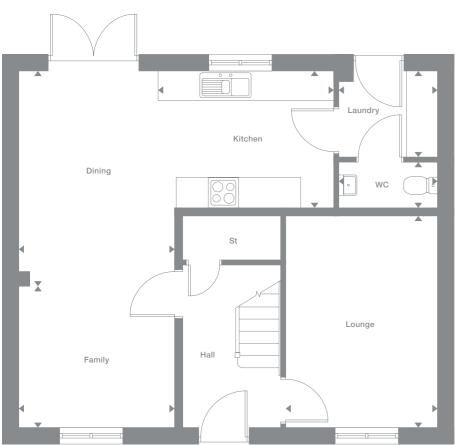
Elevational style and materials may vary depending on plot location. Please see Development Sales Manager for details

Plots may be a mirror image of the floor plans. Please see Development Sales Manager for details

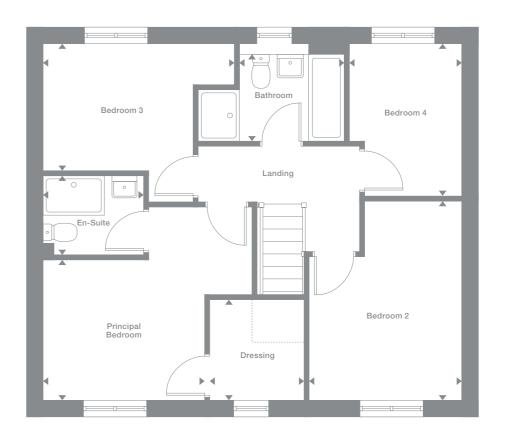


43

### **Ground Floor**



#### First Floor



Photography represents typical Miller Homes' interiors and exteriors. All plans in this brochure are not drawn to scale and are for illustrative purposes only. Consequently, they do not form part of any contract. Room layouts are provisional and may be subject to alteration. Please refer to the 'Important Notice' section at the back of this brochure for more information.

# Kirkwood

#### Overview

Extending the full width of the home, the exciting kitchen, dining and family room presents a perfect setting for everyday life. The lounge incorporates a bay window, the bathroom includes a separate shower and one of the four bedrooms is en-suite with a dressing area.

#### N

Ground Floor Lounge 2.95m x 4.43m 9'8" x 14'7"

# **Kitchen** 2.86m x 2.68m 9'5" x 8'10"

Laundry 1.77m x 1.26m 5'10" x 4'2"

# **Dining** 2.16m x 2.68m 7'1" x 8'10"

Family 3.14m x 2.36m 10'4" x 7'9"

#### WC 1.44m x 1.26m 4'9" x 4'2"

### or First Floor

Principal Bedroom 4.03m x 2.75m 13'3" x 9'0"

#### En-Suite 2.60m x 1.18m 8'6" x 3'10"

Dressing 2.60m x 1.42m 8'6" x 4'8"

#### Bedroom 2 2.95m x 3.91m 9'8" x 12'10"

Bedroom 3 3.04m x 2.87m 10'0" x 9'5"

#### Bedroom 4 2.60m x 3.94m 8'7" x 12'11"

Bathroom 2.33m x 2.87m 7'8" x 9'5"

### Floor Space

1,240 sq ft

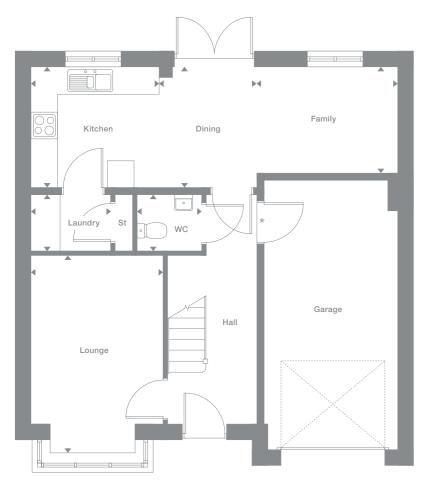
Elevational style and materials may vary depending on plot location. Please see Development Sales Manager for details

\* Optional garage door

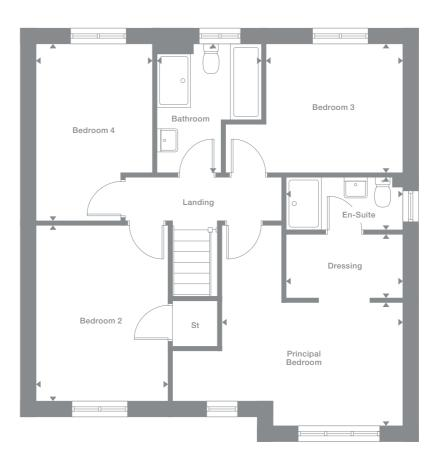
Plots may be a mirror image of the floor plans. Please see Development Sales Manager for details



### **Ground Floor**



#### First Floor



Photography represents typical Miller Homes' interiors and exteriors. All plans in this brochure are not drawn to scale and are for illustrative purposes only. Consequently, they do not form part of any contract. Room layouts are provisional and may be subject to alteration. Please refer to the 'Important Notice' section at the back of this brochure for more information.

44 Portside Village

45

# Maplewood

#### Overview

Dominated by a classic bay window, the lounge's elegant appeal complements the lively informality of the family dining kitchen, with its twin windows, french doors and separate laundry. The en-suite principal bedroom has a walkthrough dressing area, and bedroom two includes a useful cupboard.

Lounge 2.98m x 4.72m 9'10" x 15'6" Kitchen 2.86m x 2.68m 9'5" x 8'10"

## Laundry 1.76m x 1.26m

5'9" x 4'2"

Dining 2.23m x 2.68m 7'4" x 8'10"

#### Family 3.15m x 2.41m 10'4" x 7'11"

WC 1.44m x 1.26m 4'9" x 4'2"

#### **Ground Floor**

First Floor 13'4" x 9'3"

# Dressing

8'8" x 3'10"

# Bedroom 2

Principal Bedroom 4.06m x 2.82m

2.63m x 1.38m 8'8" x 4'7"

## En-Suite 2.63m x 1.18m

2.98m x 3.82m 9'10" x 12'6"

#### Bedroom 3 2.54m x 4.10m 8'4" x 13'6"

Bedroom 4 3.06m x 2.91m 10'1" x 9'7"

#### Bathroom 2.45m x 2.91m 8'1" x 9'7"

#### Floor Space 1,269 sq ft

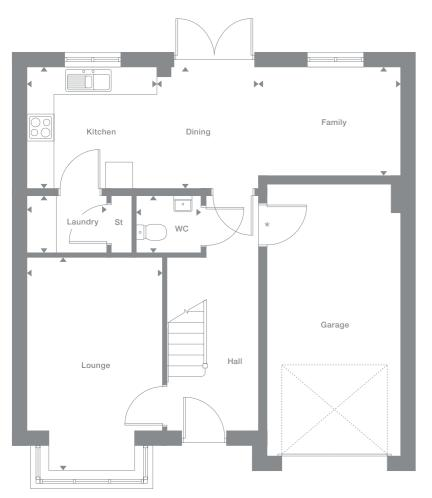
Elevational style and materials may vary depending on plot location. Please see Development Sales Manager for details

\* Optional garage door

Plots may be a mirror image of the floor plans. Please see Development Sales Manager for details



#### **Ground Floor**



#### First Floor



Photography represents typical Miller Homes' interiors and exteriors. All plans in this brochure are not drawn to scale and are for illustrative purposes only. Consequently, they do not form part of any contract. Room layouts are provisional and may be subject to alteration. Please refer to the 'Important Notice' section at the back of this brochure for more information.

47 Portside Village Portside Village

# The Miller Difference

The Miller Difference Every home we build is the start of an adventure. For more than 90 years we've watched people stamp their individual personalities on the homes we build. What we create is your ready to be shaped starting point. Our job around your lifestyle. is to make sure it's the best one possible.

### Shaped around you

For more than three generations, we've been listening to our customers. We know what you expect: the highest quality materials, the most skilled workmanship,

Figures and statistics matter. We have, for example, a five star rating for Customer Satisfaction, the best possible, from the Home Builders Federation.

Built on trust

Even more important, though, is the feedback we get from our customers. After we've been with them on the journey from their first enquiry to settling into their new home, well over 90% say they would recommend us. That's the real measure of the trust they place

#### Helping where we can

You might already have a clear picture of life in your new home. Or it might be a blank canvas. Either way, getting there is an exciting journey of discovery. And we're here to help.

From the first time you contact us, whether by phone, video call or a tour of a show home, we'll be listening carefully. Only you know what you want, but we'll be working with you to achieve it.

And we'll still be on hand, ready to help, long after you move in, quietly sharing your pride and satisfaction

#### Pushing up standards A smooth

From beautiful

locations and superb architectural design to meticulous construction same high standards. work and exceptional finishes, our expertise is through your choices, widely acknowledged. Our award-winning developments embrace state-of-the art technologies and green thinking, but we never lose sight of the importance of craftsmanship. Every step is subject to rigorous Quality Assurance checks, and

we reward our highly

trained teams for safe

and careful practice.

# customer journey

Our award-winning service reflects the As we guide you decades of experience inform every step. So you can relax and enjoy the journey, knowing you have all the information you need.

#### With you every step of the way

quickly be moulded to After meeting your Development Sales your personal choices. Manager, who will help So will our service. you choose and buy Once you tell us how your new home, you'll you want to keep in be introduced to your touch, whether by phone, text, email, Site Manager, who will be responsible our custom designed for every aspect of app or via our website, the building work. that's how we'll keep They'll both be happy you regularly updated to answer any and informed. You'll questions you have. be able to access all the records of

#### Fully involved

meetings, and see what happens next.

Even before you move Your new home will in, there's the excitement of planning your interior. Choosing tiles and worktops, making decisions about appliances. We'll help wherever we can. Our Visualiser, for example, can help you make selections online then see them for real in the Sales Centre. Already, it's becoming your own, personal, space.

Make it your own

By creating sustainable homes, in sustainable communities, we're helping to build a sustainable future for everyone. Including

A place to grow

success is seeing

reflection of the

people who live

For us, the mark of

every home become

unique, an individual

there, and watching

it become part of a

thriving community.

At a safe time during building, we'll invite you to visit your new home for a Progress Meeting where you can see the craftsmanship and attention to detail for yourself before it's covered up by fittings and finishes.


















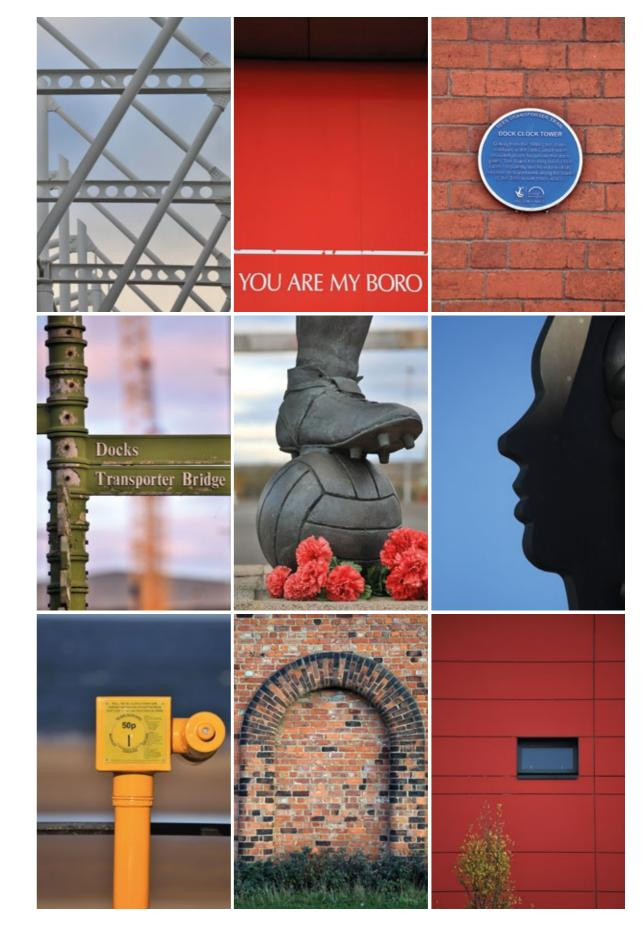


Local health provision is equally comprehensive. Two medical practices are located in Low Grange Health Village, half a mile away. Even closer, South Grange Medical Centre has an adjacent pharmacy. Just across the road from Portside Village, Eston Leisure Centre offers a well-equipped gym, squash courts, indoor bowls and fitness classes. The Leisure Centre is close to Eston Sports Academy's multi-purpose hall and outdoor playground. The Riverside Stadium, home of Middlesbrough Football Club, is located just northeast of Middlesbrough town centre and the town's main rail station. The stadium sits on the banks of the River Tees and along with the Transporter and Newport bridges, has become one of the landmarks of the Middlesbrough skyline. The vast wild North York Moors contrasts with the seaside attractions in easy reach, and Middlesbrough's theatres, cinemas, restaurants and music venues offer a cosmopolitan and eclectic choice for days and evenings out.

Of the many primary schools in the area. the two nearest are South Bank Community Primary and St Margaret Clitherow RC Primary, both rated 'Good' by Ofsted. In addition Grangetown Primary school has a respected place in the local community. Nearby secondaries include Outwood Academy and St Peter's Catholic Voluntary Academy. All four schools are within fifteen minutes' walk.

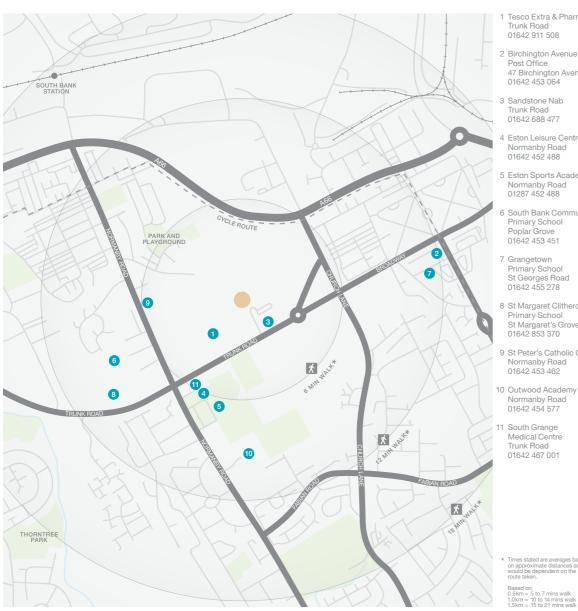
The Teesside Freeport, covering 4,500 acres, is the largest in the UK. To put the size into perspective, it is equivalent to 2,550 football pitches. It will create more than 18,000 jobs and provide a £3.2billion boost to the local economy over the next five years.






# Useful Contacts

When you leave the car at home and explore the local area by foot or bicycle, you get to know it so much better. And by using local shops and services, you'll help to keep the neighbourhood vibrant and prosperous. Every place has its own personality, and once you move in you'll soon find your favourite walks, and the shops you like best. As a starting point this map shows some of the most useful features and services within a short stroll or bike ride.





- 2 Birchington Avenue Post Office 47 Birchington Avenue
- 3 Sandstone Nab
- 4 Eston Leisure Centre Normanby Road 01642 452 488
- 5 Eston Sports Academy Normanby Road 01287 452 488
- South Bank Community Primary School
- Primary School St Georges Road 01642 455 278
- 8 St Margaret Clitheroe RC Primary School St Margaret's Grove
- 9 St Peter's Catholic College Normanby Road 01642 453 462
- Normanby Road 01642 454 577



Please see millerhomes.co.uk for development opening times or call 03330 603 764



#### From Middlesbrough

From the Hartington Interchange, follow the A66 eastbound for Teesport. Stay on the A66 for three and a half miles. One mile after passing through the roundabout at South Tees Business Park, leave the A66 by turning right into Church Lane, signposted for Grangetown and Eston. After 250 yards, turn right then at the roundabout take the third exit, for Middlesbrough. After 200 yards turn right, and Portside Village is straight ahead.

#### From the A19

Whether northbound or southbound, leave the A19 at the junction with the A66 and follow signs for Middlesbrough. After a mile, as the A66 passes through the Hartington Interchange, follow the directions above.

Sat Nav: TS6 9TL









Registered Developer

#### Important Notice:

Although every care has been taken to ensure the accuracy of all the information given, the contents do not form part of any contract, or constitute a representation or warranty, and, as such, should be treated as a guide only. Interested parties should check with the Development Sales Manager and confirm all details with their solicitor. The developer reserves the right to amend the specification, as necessary, without prior notice, but to an equal or higher standard. Please note that items specified in literature and showhomes may depict appliances, fittings and decorative finishes that do not form part of the standard specification. The project is a new development which is currently under construction. Measurements provided have not been surveyed on-site. The measurements have been taken from architect's plans, and, as such, may be subject to variation during the course of construction. Not all the units described have been completed at the time of going to print and measurements and dimensions should be checked with the Development Sales Manager and confirmed with solicitors. The location of affordable housing is indicative and the tenure of homes may be subject to change.

90 years of **miller** homes

4 Portside Village 55

We've been building homes since 1934, that's three generations of experience. We've learned a lot about people and that's made a big difference to what we do and how we do it.

We're enormously proud of the homes we build, combining traditional craftsmanship with new ideas like low carbon technologies. The big difference is that we don't stop caring once we've finished the building, or when we've sold the house, or even once you've moved in. We're there when you need us, until you're settled, satisfied and inviting your friends round.



#### Development Opening Times

Please see millerhomes.co.uk for development opening times or call 03330 603 764

Sat Nav: TS6 9TL

This brochure is printed on GaleriArt and contains material sourced from responsibly managed forests. It's certified by the Forest Stewardship Council, an organisation dedicated to promotting responsible forest management and manufacture of wood products, like paper. It's a small thing, we know, but enough small things make a big difference. Please recycle this brochure and help make that difference.

millerhomes.co.uk

# millerhomes