
Julian Marks | PEOPLE, PASSION AND SERVICE



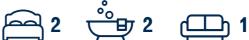
154 Mannamead Road

Mannamead, Plymouth, PL3 5QL

£220,000









A most spacious maisonette set at the top first floor level within a substantial period built building. Accessed at ground floor level via a vestibule, generous-sized lobby, and hall with staircase rising to the first floor accommodation. A useful utility room/wc. A large lounge/dining room with fireplace, a spacious modern fitted integrated kitchen, 2 double bedrooms & a large bathroom. The property has been redecorated throughout in June 2025, new fitted floor carpets. Externally a small private garden, communal gardens & grounds. Large 1.5 sized private garage & wide private parking space in front.



MANNAMEAD ROAD, MANNAMEAD, PLYMOUTH, PL3

LOCATION

Found in this prime residential area of Mannamead with a good variety local services & amenities nearby.

ACCOMMODATION

GROUND FLOOR

ENTRANCE VESITUBLE 6' x 4'3 (1.83m x 1.30m)

LOBBY 8'2 x 6'7 (2.49m x 2.01m)

HALL 9'1 x 4'4 (2.77m x 1.32m)

Staircase rising to the first floor.

FIRST FLOOR

HALF LANDING

UTILITY ROOM 7' x 4'9 (2.13m x 1.45m)

Space & plumbing suitable for a washing machine & tumble dryer. Housing a wc.

CENTRAL HALL 31'6 x 3'6 (9.60m x 1.07m)

LOUNGE/DINING ROOM 15'9 x 14'3 maximum (4.80m x 4.34m maximum)

Light & airy with 2 windows. Fireplace.

KITCHEN 14'6 x 8' (4.42m x 2.44m)

Fitted kitchen housing the Ideal Esprit gas fired boiler servicing the central heating & domestic hot water. Range of cupboard & drawer storage. Integrated Whirlpool electric oven & hob with splash back. Sink. Space for dish washer.

BEDROOM ONE 13'8 x 11 (4.17m x 3.35m)

Two windows. Feature fireplace.

BEDROOM TWO 10'10 x 9'5 (3.30m x 2.87m)

Window.

BATHROOM 14'1 \times 4'5 in part 5'5 maximum (4.29m \times 1.35m in part 1.65m maximum)

Suite comprising bath wc & wash hand basin.

EXTERNALLY

WIDE PRIVATE PARKING SPACE

Access to:

GARAGE 17'4 x 11'10 (5.28m x 3.61m)

Wide remote roll up door. Side access door. Power & lighting.

COMMUNAL GARDENS & GROUNDS

SHARED DRIVE PROVIDING ACCESS

TENURE

Leasehold for a term of 378 years with 325 remaining. Maintenance/service charge $\pounds 300$ per annum payable to Plymouth Chiropractic Clinic which includes building insurance. Ground rent £150 per annum.

COUNCIL TAX

Plymouth City Council Council Tax Band: B

SERVICES PLYMOUTH

The property is connected to all the mains services: gas, electricity, water and drainage.

Area Map

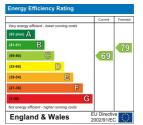



Floor Plans





Energy Efficiency Graph





These particulars, whilst believed to be accurate are set out as a general outline only for guidance and do not constitute any part of an offer or contract. Intending purchasers should not rely on them as statements of representation of fact, but must satisfy themselves by inspection or otherwise as to their accuracy. No person in this firms employment has the authority to make or give any representation or warranty in respect of the property.