



Watsons Lane, Harby Offers Over £575,000





Located in the heart of the Vale of Belvoir village of Harby, Cedarside is an energy efficient home combining modern open plan family living with country charm, generous proportions, income generating solar panels, EV charging point and a high-end finish throughout. This stunning village residence has been extensively extended whilst retaining original features and an abundance of natural light. The property is positioned on a quiet lane but within walking distance of the village school, public house, and amenities.

The property has been thoughtfully configured to provide an entrance hall, contemporary living kitchen dining room, separate sitting room, utility, pantry, and a cloakroom to the ground floor. The first floor offers four bedrooms and a well-appointed family bathroom; the principal bedroom has an en suite. Outside is a pretty and secluded rear garden, mainly laid to lawn with raised flower beds and a patio area, a garage and driveway. The frontage offers a lawned area with flower borders and an electric car charger point.

Call for more details and to arrange a viewing.

Tenure: Freehold All mains services

EPC: A

Council Tax: D







DIMENSION ENTRANCE HALL:

W/C:

SITTING ROOM: 3.40m x 5.27m (11'2" x 17'3")

KITCHEN/LIVING/DINING ROOM: 6.59m x 8.49m (21'8" x 27'10")

PANTRY: 1.24m x 1.00m (4'1" x 3'3")

UTILITY: 2.93m x 2.39m (9'7" x 7'10")

LANDING:

BEDROOM ONE:3.31m x 10.10m max (10'10" x 17'9") max


EN-SUITE: 2.59m x 2.39m (8'6" x 7'10") max


BEDROOM TWO: 3.33m x 2.78m (10'11" x 9'1")

BEDROOM THREE: 2.40m x 4.14m (7'10" x 13'7") max

















BEDROOM FOUR: 2.65m x 2.77m (8'8 x 9'1")


FAMILY BATHROOM: 2.39m x 3.65m (7'10" x 12')

VILLAGE LIFE The village of Harby lies in the Vale of Belvoir and has amenities including a primary school and local shop. The primary school has a very high reputation with parents and the community.

Further facilities can be found in the nearby market towns of Bingham and Melton Mowbray and the village is convenient for travelling via the A52 and A46, Grantham railway station is approximately half an hour's drive from where there are high speed trains to London King's Cross in just over an hour.

IMPORTANT INFORMATION Property Misdescriptions Act 1991 Property details herein do not form part or all of an offer or contract. Any measurements are included are for guidance only and as such must not be used for the purchase of carpets or fitted furniture etc. We have not tested any apparatus, equipment, fixtures or services neither have we confirmed or verified the legal title of the property. All prospective purchases must satisfy themselves as to the correctness and accuracy of such details provided by us. We accept no liability for any existing or future defects relating to any property. Any plans shown are not to scale and are meant as a guide.









Watsons Lane, Melton Mowbray



Osprey Oakham

4 Burley Road Oakham Rutland LE₁₅6DH 01572 756675 oakham@osprey-property.co.uk Osprey Stamford

7 Red Lion Street Stamford Lincolnshire, PE9 1PA 01780 769269 stamford@osprey-property.co.uk Osprey Oundle

6 Crown Court Market Place Oundle, PE8 4BQ 01832 272225 oundle@osprey-property.co.uk Osprey Melton

8 Burton Road Melton Leicestershire, LE13 1AE 01664 778170 melton@osprey-property.co.uk

An energy efficient detached home with income generating solar panels and over 2000 square feet of floor space. Two receptions with a contemporary open plan kitchen/living/dining room and four bedrooms. Private rear gardens, parking and a garage. EPC rating A



