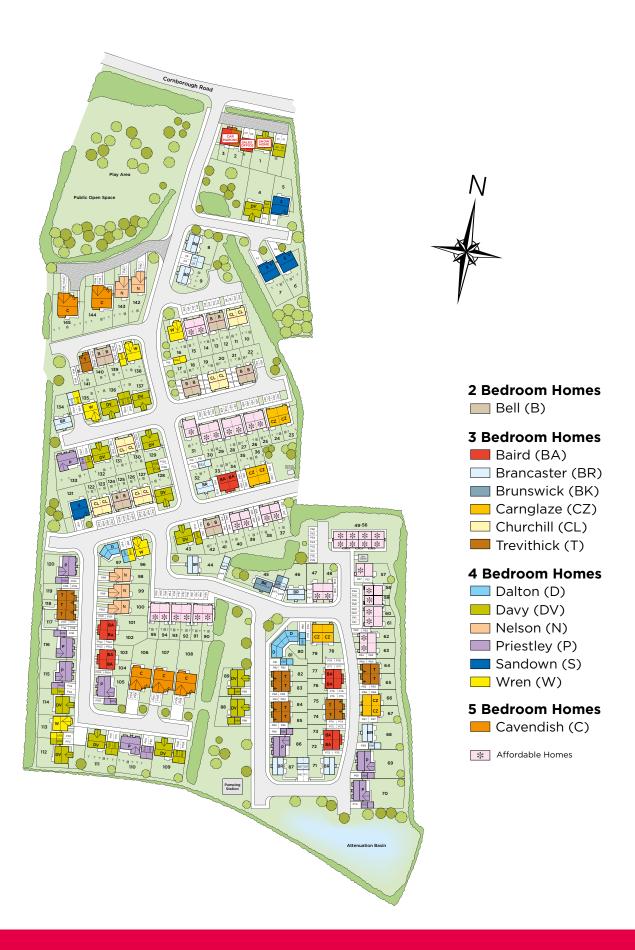




### KINGSLAND DEVELOPMENT PLAN





#### KINGSLAND SPECIFICATION

#### **KITCHENS**

- Glass Splashback
- Stainless Steel Electric Oven and Gas Hob, Extractor over (as per plot specific working drawing)
- Worktop and Upstand
- Soft Closer Drawers and Hinges
- Downlighters
- Under Unit Lighting
- All Appliances as per Kitchen Layout
- USB Charger Socket
- Brushed Chrome Switches/Sockets
- Stainless Steel Sink with Chrome Mixer Tap

#### **BATHROOMS**

- Contemporary White Sanitary Ware
- Chrome Bath Pillar Tap
- Shaver Socket to Bathroom and En-suite
- Chrome Heated Towel Rail to Bathroom and En-suite
- Downlighters to En-Suite

#### **WALL TILING**

#### Cloaks

■ Wall Tiling to splashback only in Cloaks

#### **Bathroom**

- Half Height Tiling throughout
- Full Height to Shower Cubicle
- Full Height Tiling around Bath if Shower over Bath
- Tiled Window Cills where applicable

#### **En-Suites**

- Full Height Tiling to Shower Cubicle and Half Height to all Other Walls
- Tiled Window Cills where applicable

#### **HEATING SYSTEM**

■ Gas Central Heating to all Properties

#### **INTERNAL FEATURES**

- Staircase White, Oak Handrail
- Switches and Sockets White to all Rooms except Kitchen
- Wain Home Cream Painted Walls
- BT & TV points Lounge and Bedroom 1
- Data Point Bed 1
- Vertical Grooved Oak Finish Internal Doors with Chrome Ironmongery
- Smoke Detectors
- Pencil Round Skirting Boards and Architraves
- Flat Finish Ceilings to all Rooms in White Matt

#### **EXTERNAL FEATURES**

- UPVC Fascia and Soffit Boards
- PVCu Double Glazed to all Windows (except Garage) to suit external elevations
- French Doors and Paved Patio where applicable
- GRP Front/Rear Doors
- Electric Front Door Bell
- 1.8m Palisade Fencing
- Division Fencing 1.8m Palisade
- External Lights to be fitted Front and Rear Elevations, Energy Efficient Fittings
- Paving Slab Paths to serve Front and Side Entrances as per the External Working Drawings
- UPVC Rainwater Goods

#### **WARRANTIES**

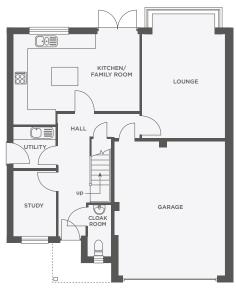
- 10 Year NHBC Buildmark Warranty
- 2 Year Wain Homes Warranty



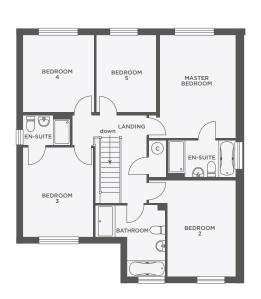


### THE CAVENDISH

#### 5 BEDROOM HOME WITH INTEGRAL DOUBLE GARAGE



Lounge	3750 x 4668	12'3" x 15'3"
Kitchen/ Family Room	5672 x 3470	18′7″ x 11′4″
Study	1910 x 2940	6'3" x 9'7"



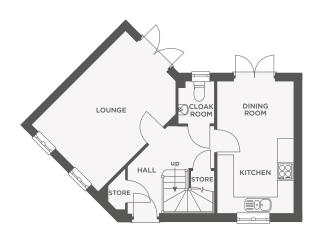
Master Bedroom	3462 x 4640	11'4" x 15'2"
Bedroom 2	3160 x 4030	10'4" × 13'2"
Bedroom 3	3192 x 3495	10'5" x 11'5"
Bedroom 4	2704 x 3495	8'10" x 11'5"
Bedroom 5	3060 x 4360	10'0" x 14'3"





# THE DALTON

#### 4 BEDROOM HOME





Lounge	4960 x 3500	16′3″ x 11′6″
Kitchen/Dining Room	4960 x 2850	16′3″ x 9′4″

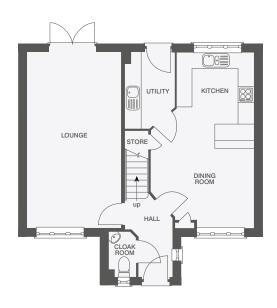
Master Bedroom	3550 x 2927	11'8" x 9'7"
Bedroom 2	2912 x 2228	9'6" x 7'3"
Bedroom 3	2645 x 2298	8'8" x 7'6"
Bedroom 4	2935 x 1945	9'8" x 6'5"

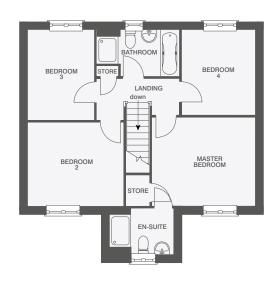




# THE DAVY

#### 4 BEDROOM HOME





Lounge	3491 x 6535	11'5" × 21'5"
Kitchen/Dining Room	3840 x 6535	12'7" x 21'5"

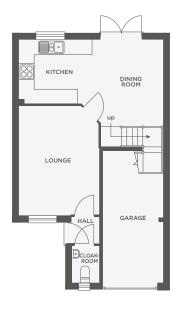
Master Bedroom	3840 x 3300	12'7" x 11'0"
Bedroom 2	3553 x 3605	11'8" × 11'10"
Bedroom 3	2460 x 3342	8'8" x 10'11"
Bedroom 4	2734 x 3140	8'11" x 10'3"





# THE NELSON

#### 4 BEDROOM HOME



Lounge	3320 x 4490	10′10″ x 14′8″
Kitchen/Dining Room	5970 x 3700	19'7" × 12'1"



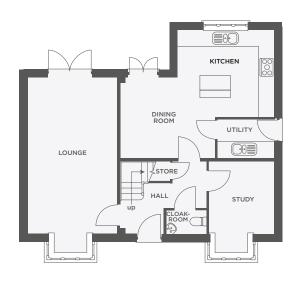
Master Bedroom	3220 x 3600	10'6" x 11'9"
Bedroom 2	2660 x 3420	8'8" x 11'2"
Bedroom 3	3830 x 3060	12'6" x 10'0"
Bedroom 4	2730 x 2420	8'11" x 7'11"

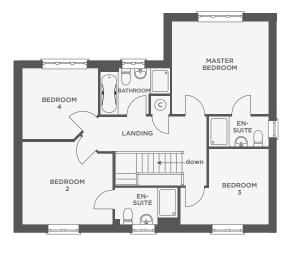




# THE PRIESTLEY

4 BEDROOM HOME





Lounge	3556 x 6250	11'8" x 20'6"
Kitchen	3869 x 3480	12'8" x 11'5"
Dining Room	3793 x 3200	12'5" x 10'6"
Study	2608 x 2900	8'7" x 9'6"

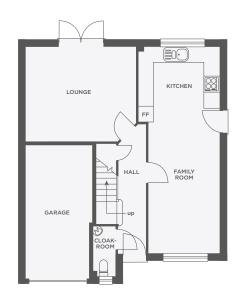
Master Bedroom	3856 x 3738	12'8" x 12'3"
Bedroom 2	3618 x 3327	11′10″ x 10′11″
Bedroom 3	3541 x 3037	11'7" × 10'0"
Bedroom 4	3037 x 2836	10'0" x 9'4"

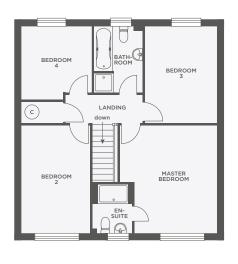




# THE SANDOWN

4 BEDROOM HOME





Lounge	4500 x 3663	14'8" x 12'1"
Kitchen/Dining Room	8110 x 2862	26'7" x 9'4"

Master Bedroom	4365 x 3940	14'4" x 12'10"
Bedroom 2	4365 x 2707	14'4" x 8'9"
Bedroom 3	3658 x 2908	12'1" x 9'6"
Bedroom 4	2707 x 2727	8'9" x 8'10"



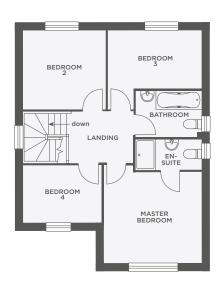


# THE WREN v1

4 BEDROOM HOME



Lounge	3610 x 4875	11'10" x 15'11"
Kitchen/Family Room	6535 x 3450	21'5" x 11'3"



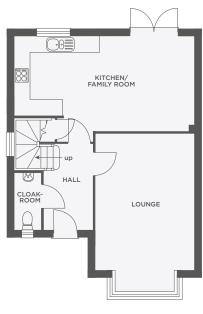
Master Bedroom	3602 x 3364	11'9" × 11'0"
Bedroom 2	2953 x 2836	9'8" x 9'3"
Bedroom 3	3491 x 2091	11'5" × 6'10"
Bedroom 4	2841 x 2094	9'3" x 6'10"





# THE WREN v2

4 BEDROOM HOME



Lounge	3610 x 4875	11'10" × 15'11"
Kitchen/Family Room	6535 x 3450	21'5" x 11'3"



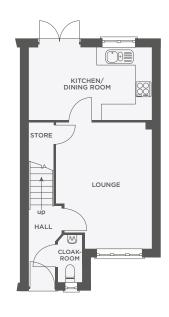
Master Bedroom	3602 x 3364	11'9" × 11'0"
Bedroom 2	2953 x 2836	9'8" x 9'3"
Bedroom 3	3491 x 2091	11'5" × 6'10"
Bedroom 4	2841 x 2094	9'3" x 6'10"





# THE BAIRD

3 BEDROOM HOME





Lounge	3543 x 4675	11'7" × 15'4"
Kitchen/Dining Room	4536 x 2688	14′11″ × 8′10″

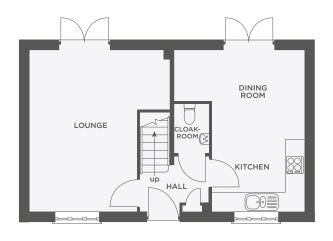
Master Bedroom	4536 x 2459	14'11" x 8'1"
Bedroom 2	2581 x 3000	8'6" x 9'10"
Bedroom 3	1868 x 2688	6'2" x 8'10"





# THE BRANCASTER

3 BEDROOM HOME





Lounge	3315 x 4960	10'10" x 16'3"
Kitchen/Dining Room	2835 x 4960	9'3" x 16'3"

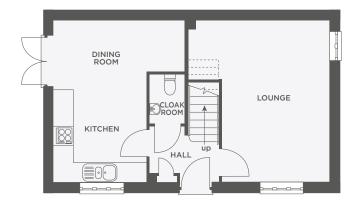
Master Bedroom	3315 x 3485	10′10″ × 11′5″
Bedroom 2	2875 x 2586	9'5" x 8'5"
Bedroom 3	3030 x 2285	9'11" x 7'5"





# THE BRUNSWICK

3 BEDROOM HOME





Lounge	3315 x 4960	10'10" x 16'3"
Kitchen/ Dining Room	2835 x 4960	9'3" x 16'3"

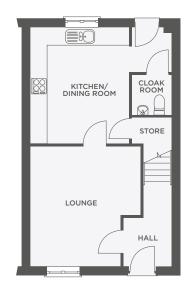
Master Bedroom	3315 x 3420	10'10" x 11'2"
Bedroom 2	2875 x 2586	9′5″ x 8′5″
Bedroom 3	3030 x 2285	9'11" x 7'5"

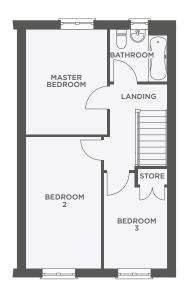




# THE CARNGLAZE

3 BEDROOM HOME





Lounge	4075 x 4434	13'4" x 14'7"
Kitchen/Dining Room	3651 x 4295	12'0" x 14'1"

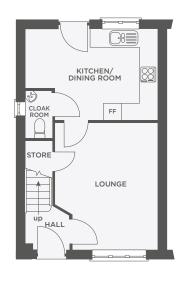
Master Bedroom	2773 x 4853	9'1" x 15'11"
Bedroom 2	2973 x 3877	9'9" x 12'9"
Bedroom 3	2340 x 3538	7'8" x 11'7"





# THE CHURCHILL

3 BEDROOM HOME





Lounge	3480 x 4283	11′5″ x 14′0″
Kitchen/Dining Room	4448 x 3061	14'7" x 10'0"

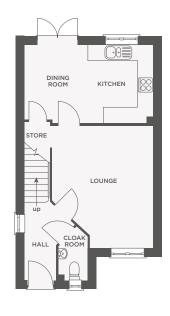
Master Bedroom	2457 x 4059	8′1″ x 13′3″
Bedroom 2	2373 x 3287	7'9" × 10'9"
Bedroom 3	1982 x 2300	6'6" x 7'7"





# THE TREVITHICK

#### 3 BEDROOM HOME





Lounge	3800 x 4605	12'5" × 15'1"
Kitchen/Dining Room	4845 x 2965	15′10″ x 9′8″

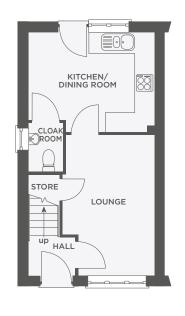
Master Bedroom 3	910 x 3100	12′10″ x 10′2″
Bedroom 2 2	795 x 2430	7'9" × 7'10"
Bedroom 3	960 x 2820	6'5" x 9'3"

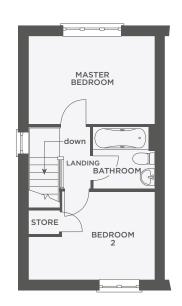




# THE BELL

#### 2 BEDROOM HOME





Lounge	2825 x 4300	9'3" x 14'1"
Kitchen/Dining Room	3850 x 3063	12'8" × 10'1"

Master Bedroom	3850 x 2688	12'8" x 8'10"
Bedroom 2	3850 x 2687	12'8" x 8'10"

