HAMILTON HEIGHTS

Unmistakably Robertson



HAMILTON HEIGHTS

Joyness

[Joi-nis] That deliciously warm feeling you get when you come home to a Robertson

Whether you've been away on holiday, you're coming home from work or you're stepping into the warm on a crisp, cold day, there's no better welcome home than the one you get from a Robertson home. Each one is unmistakable, with generously sized, light-filled rooms, quiet places where you can curl up with a book, or cosy corners that are perfect for snuggling together.

Best of all, however you live in yours, we've made sure every bit of your home from its fixtures, special features and careful finish will provide the perfect backdrop.



Massificent [Mas-iff-ee-sent] Larger than expected living spaces

There's something rather special about the rooms in a Robertson home. They're large, beautifully proportioned and the ceilings are higher than you'd expect. You'll be pleasantly surprised by the quality of the design and the exquisiteness of the expert finish.

There's space to relax, a place to enjoy 'me-time'; enough room to get together and hear about each other's day and areas that you can transform and adapt to be whatever you want them to be. You can have an office area that can be shut-off from the rest of the home allowing you to get on with the 9 to 5 in peace and quiet; you can have a playroom for the kids, a hobby room for your talents or a cosy extra space for your overnight guests.

Kitchens are big, bright and open plan, with a breakfast bar, room for sofas and an elegant dining area giving your family options as well as plenty of space to relax, socialise or create exciting new dishes.

Most of our bedrooms are double sized with ample built-in storage or room for freestanding furniture. Many have en-suites or Jack and Jill bathrooms with separate showers.



Innificent [Lum-niff-ee-sent] Windows thoughtfully designed to make the most of every drop of daylight



FLOODED WITH NATURAL LIGHT

Even on the dullest days, natural light floods through a Robertson home. It's all thanks to the beautiful arrangement and placement of the windows in every room, especially the one in the Garden Room. Each one has a statement Cathedral-style window — one of Robertson's signature features. Its size and impeccable design is in perfect unison with the scale of the room and height of the ceiling.

It also gives you a beautiful view of the great outdoors, whether this is over your private garden or offering a tantalising glimpse of the natural surroundings beyond the home. Letting the outdoors in by encouraging a flow of natural daylight not only makes your home look even more spacious but it can help support feelings of well-being all year round.



Abundacious OF EVERYTHING walking trails throughout its 400 hectares.

HAMILTON, ENJOY THE BEST

Located in the heart of the Lanarkshire countryside, less than 2 miles from the bustling Hamilton town centre, this development offers the best of both worlds. Hamilton, South Lanarkshire's premier shopping and entertainment destination offers two shopping centres, two retail parks, and a large array of restaurants, pubs and leisure facilities. Nearby, Strathclyde Country Park offers a wealth of activities such as sailing, water-skiing and football, in addition to a jogging track and

Hamilton couldn't be better placed for those who need easy access to Glasgow. Three train stations – Hamilton Central, Hamilton West and Chatelherault – provide frequent services to Glasgow and easy links to the rest of the central belt. A good bus network also provides access across the region, while motorway links including the newly-upgraded M74 and M8 make car travel quick and easy.

Hamilton Heights is well served by a good mix of local nurseries, primary and secondary schools, and is in the catchment for Hamilton Grammar School; one of the better performing schools in South Lanarkshire. The very popular Hamilton College offers private nursery, primary and secondary education, and the University of West Scotland also has a campus in town which offers a diverse range of courses, creating exciting opportunities for all ages.





HAMILTON HEIGHTS DEVELOPMENT PLAN

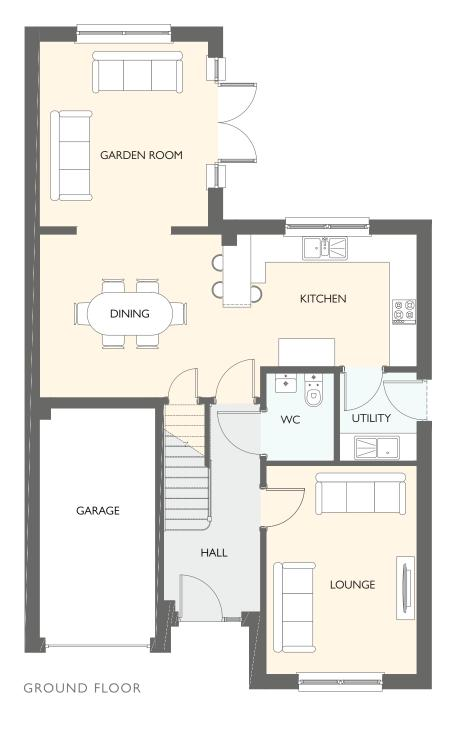
- EASTON GARDEN ROOM
- ELLIOT GARDEN ROOM
- GUIMARD II
- EVERETT GARDEN ROOM
- JACOBSON GARDEN ROOM
- HUTTON GARDEN ROOM
- LAWRIE GARDEN ROOM
- LEONARDO GARDEN ROOM
- LINTON GARDEN ROOM
- MACKINTOSH GARDEN ROOM
- EVERETT GRAND
- MITCHELL GARDEN ROOM
- LAWRIE GRAND
- MURRAY GARDEN ROOM
- NASMYTH GARDEN ROOM

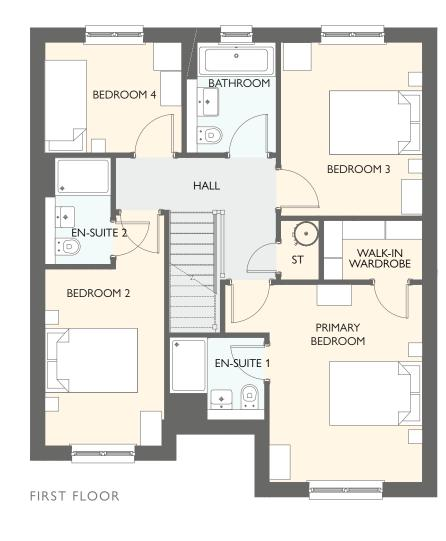


EASTON GARDEN ROOM

FOUR BEDROOM DETACHED HOME WITH INTEGRATED GARAGE


- 1566 square feet of living space
- Carefully designed to maximise space and light
- Designer kitchen/dining room with integrated appliances
- Garden room with cathedral window, vaulted ceiling and French doors into the garden
- Separate utility room
- Generous living room with feature windows
- Primary bedroom with en-suite and walk-in wardrobe
- Integrated garage





GROUND FLOOR	METRIC SIZES	IMPERIAL SIZES
LOUNGE	4500 × 3250	14' 9" × 10' 8"
KITCHEN	4183 × 2852	13' 9" × 9' 4"
DINING	3957 × 3523	13' 0" × 11' 7"
GARDEN ROOM	3996 × 3639	13' " × ' "
UTILITY	1911 × 1668	6' 3" × 5' 6"
WC	1893 × 1463	6' 3" × 4' 10"

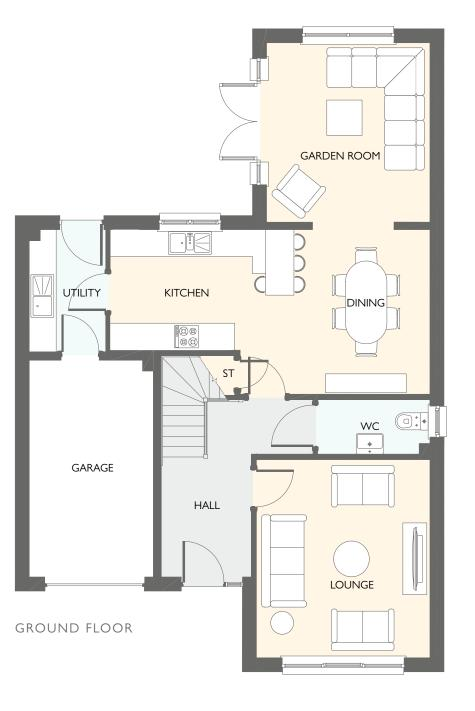
FIRST FLOOR	METRIC SIZES	IMPERIAL SIZES
PRIMARY BEDROOM	4268 × 3302	4'0" × 0' 0"
en-suite i	2056 × 1776	6' 9" × 5' 10"
WALK-IN WARDROBE	2128 × 1275	7' 0" × 4' 2"
BEDROOM 2	3816 × 2579	12' 6" × 8' 6"
EN-SUITE 2	2300 × 1425	7' 7" × 4' 8"
BEDROOM 3	3744 × 3053	12' 3" × 10' 0"
BEDROOM 4	2952 × 2384	9' 8" × 7' 10"
BATHROOM	2384 × 1932	7' 10" × 6' 4"

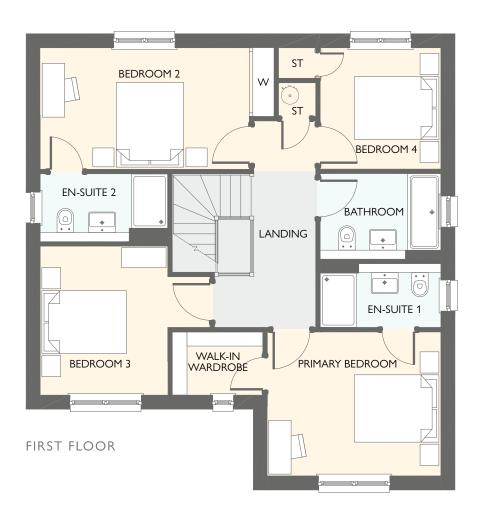


ELLIOT GARDEN ROOM

FOUR BEDROOM DETACHED HOME WITH INTEGRATED GARAGE

- 1640 square feet of living space
- 4 double bedrooms
- Carefully designed to maximise space and light
- Designer kitchen/dining room with integrated appliances and walk-in cupboard
- Garden room with cathedral window, vaulted ceiling and French doors into the garden
- Separate utility room
- Generous living room with feature windows
- Primary bedroom with walk-in wardrobe
- Two en-suites
- Integrated garage
- Half turn open staircase





GROUND FLOOR	METRIC SIZES	IMPERIAL SIZES
LOUNGE	4389 x 3865	14' 5" × 12 ' 8"
KITCHEN	4008 × 2685	13' 2" × 8' 10"
DINING	3666 x 3116	12' 0" × 10' 3"
GARDEN ROOM	3996 x 3639	13' 1" x 11' 11"
UTILITY	2723 × 1702	8' 11" × 5' 7"
WC	2485 × 1217	8' 2" × 4' 0"

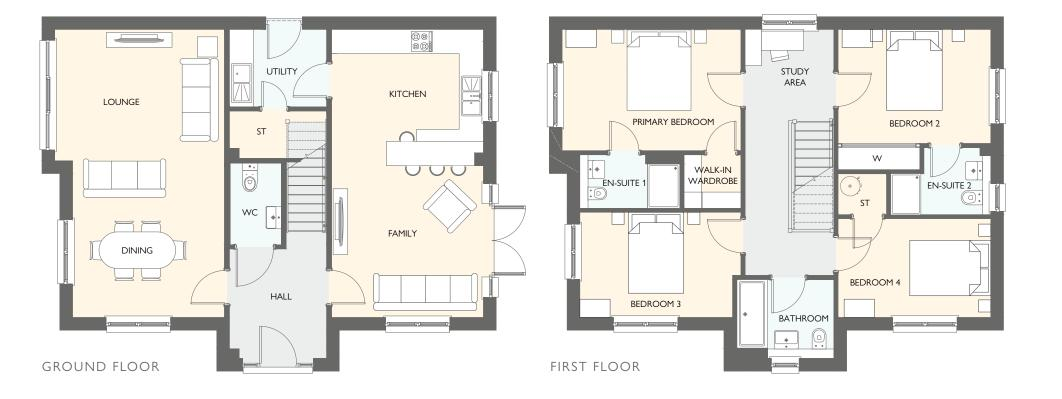
FIRST FLOOR	METRIC SIZES	IMPERIAL SIZES
PRIMARY BEDROOM	3865 × 3207	12' 8" × 10' 6"
EN-SUITE 1	2689 × 1420	8' 10" × 4' 8"
WALK-IN WARDROBE	2017 × 1407	6' 7" × 4' 7"
BEDROOM 2	5209 × 2707	17' 1" × 8' 11"
EN-SUITE 2	2842 × 1510	9' 4" × 4' 11"
BEDROOM 3	3783 × 3319	12' 5" × 10' 11"
BEDROOM 4	2702 × 2689	8' 10" × 8' 10"
BATHROOM	2689 × 1906	8' 10" × 6' 3"



GUIMARD II

FOUR BEDROOM DETACHED HOME WITH DETACHED GARAGE

- 1641 square feet of living space
- 4 double bedrooms
- Carefully designed to maximise space and light
- Designer kitchen/dining room with integrated appliances
- French doors into the garden
- Separate utility room with large storage/pantry cupboard
- Generous living room with triple aspect windows
- Primary bedroom and bedroom 2 both have en-suites
- Walk-in wardrobe to primary bedroom, fitted wardrobes to bedroom 2



GROUND FLOOR	METRIC SIZES	IMPERIAL SIZES
LOUNGE	4196 × 4119	13' 9" x 13' 6"
DINING	3756 × 3008	12' 4" × 9' 10"
KITCHEN	3756 × 3370	12' 4" × 11' 1"
FAMILY	3756 × 3756	12' 4" × 12' 4"
UTILITY	2401 × 1915	7' 11" × 6' 3"
WC	2019 × 1265	6' 7" × 4' 2"

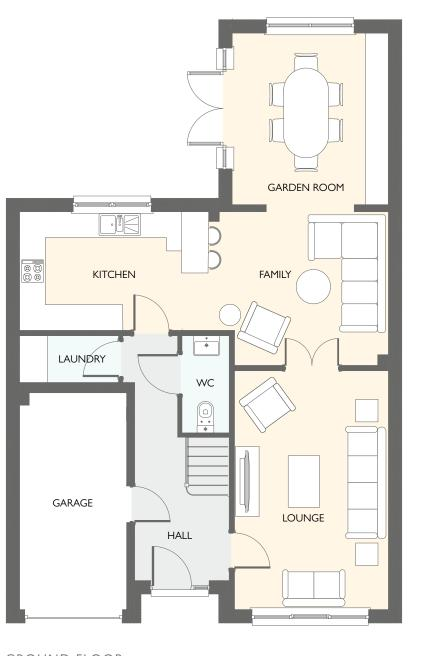
METRIC SIZES	IMPERIAL SIZES
4427 × 3001	14' 6" × 9' 10"
2474 × 1324	8' 1" × 4' 4"
1412 × 1324	4' 8" × 4' 4"
3780 × 2822	12' 5" × 9' 3"
2474 × 1660	8' 1" × 5' 5"
3987 × 2725	13' 1" × 8' 11"
3780 × 2443	12' 5" × 8' 0"
2401 × 1952	7' 11" × 6' 5"
	4427 x 3001 2474 x 1324 1412 x 1324 3780 x 2822 2474 x 1660 3987 x 2725 3780 x 2443

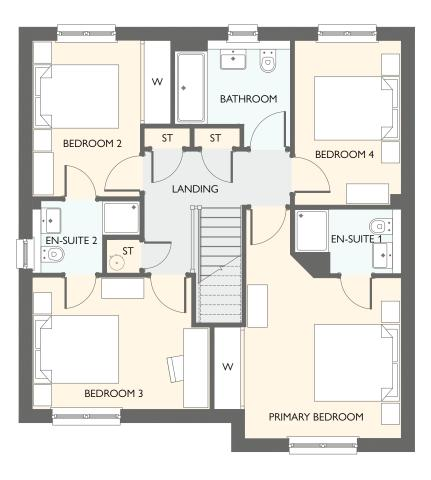


EVERETT GARDEN ROOM

FOUR BEDROOM DETACHED HOME WITH INTEGRATED GARAGE

- 1671 square feet of living space
- 4 double bedrooms
- Designer kitchen/dining room with integrated appliances
- Garden room with cathedral window, vaulted ceiling and French doors into the garden
- Separate laundry room
- Generous living room with feature windows and part glazed doors to dining room
- Primary bedroom and bedroom 2 both have en-suites and fitted wardrobes
- Upper landing with storage cupboards





GROUND FLOOR

FIRST FLOOR

GROUND FLOOR	METRIC SIZES	IMPERIAL SIZES
LOUNGE	5561 × 3583	18' 3" × 11' 9"
KITCHEN	4270 × 2762	14' 0" × 9' 1"
FAMILY	4319 x 3578	14' 2" × 11' 9"
garden room	3996 x 3639	13' 1" × 11' 11"
LAUNDRY	2304 × 1089	7' 7" × 3' 7"
WC	2244 × 1100	7' 4" × 3' 7"

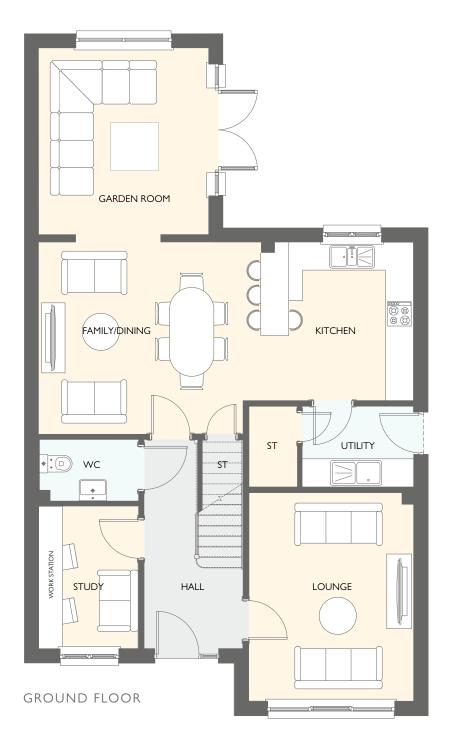
METRIC SIZES	IMPERIAL SIZES
5332 × 4354	17' 6" × 14' 3"
2482 x 1494	8' 2" × 4' 11"
3634 x 3219	11' 11" × 10' 7"
2506 x 1679	8' 3" × 5' 6"
4134 × 3074	13' 7" × 10' 1"
3831 × 2482	12' 7" × 8' 2"
2686 × 2479	8' 10" × 8' 2"
	5332 × 4354 2482 × 1494 3634 × 3219 2506 × 1679 4134 × 3074 3831 × 2482

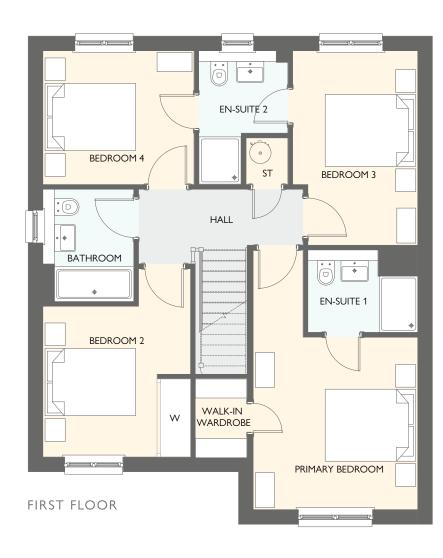


JACOBSON GARDEN ROOM

FOUR BEDROOM DETACHED HOME WITH DETACHED GARAGE

- 1751 square feet of living space
- 4 double bedrooms
- Study
- Carefully designed to maximise space and light
- Designer kitchen/dining room with integrated appliances
- Garden room with cathedral window, vaulted ceiling and French doors into the garden
- Primary bedroom with walk-in wardrobe
- Two en-suites





GROUND FLOOR	METRIC SIZES	IMPERIAL SIZES
LOUNGE	4464 × 3526	14' 8" × 11' 7"
KITCHEN	3389 x 3270	11' 1" × 10' 9"
FAMILY/DINING	4757 × 4104	15' 7" × 13' 6"
STUDY	3047 × 2133	10' 0" × 7' 0"
GARDEN ROOM	3996 x 3639	13' 1" × 11' 11"
UTILITY	2388 x 1725	7' 10" × 5' 8"
WC	2133 × 1307	7' 0" × 4' 3"

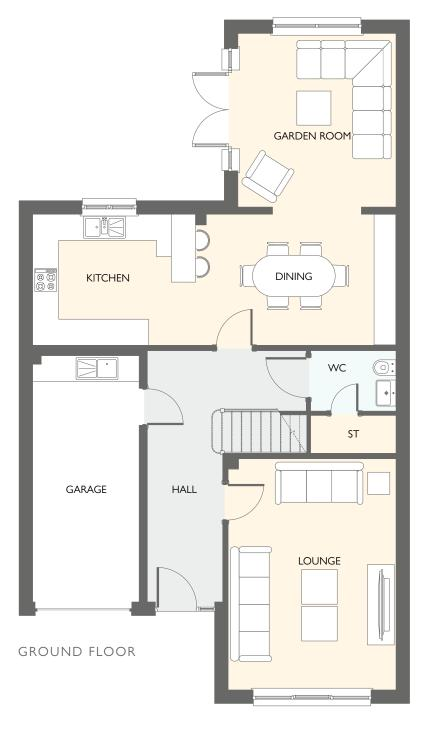
FIRST FLOOR	METRIC SIZES	IMPERIAL SIZES
PRIMARY BEDROOM	5560 × 3526	18' 3" × 11' 7"
EN-SUITE 1	2353 × 1764	7' 9" × 5' 9"
WALK-IN WARDROBE	1672 × 1113	5' 6" × 3' 8"
BEDROOM 2	4035 x 3161	13' 3" × 10' 4"
EN-SUITE 2	2865 x 1911	9' 5" × 6' 3"
BEDROOM 3	4166 × 2678	13' 8" × 8' 9"
BEDROOM 4	3235 × 2865	10' 7" × 9' 5"
BATHROOM	2406 × 1946	7' 11" × 6' 5"

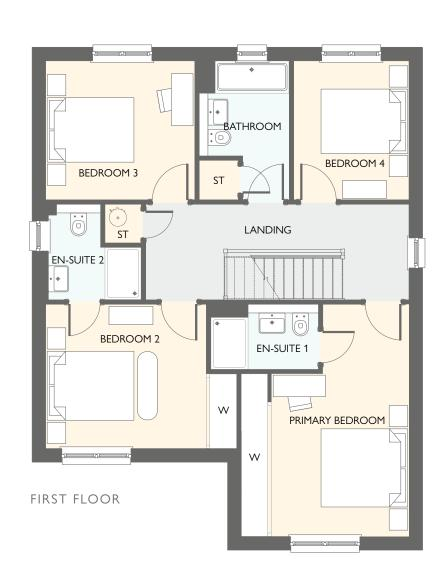


HUTTON GARDEN ROOM

FOUR BEDROOM DETACHED HOME WITH INTEGRATED GARAGE

- 1771 square feet of living space
- 4 double bedrooms
- Designer kitchen/dining room with integrated appliances
- Garden room with cathedral window, vaulted ceiling and French doors into the garden
- Generous living room with feature windows
- Primary bedroom and bedroom 2 both have en-suites and fitted wardrobes
- Integrated garage with utility space
- Grand open entrance hallway





GROUND FLOOR	METRIC SIZES	IMPERIAL SIZES
LOUNGE	5322 × 3864	17' 6" × 12' 8"
KITCHEN	3570 × 3016	11' 9" × 9' 11"
DINING	4794 × 3016	15' 9" × 9' 11"
garden room	3996 × 3639	13' 1" × 11' 11"
WC	1947 x 1391	6' 5" × 4' 7"

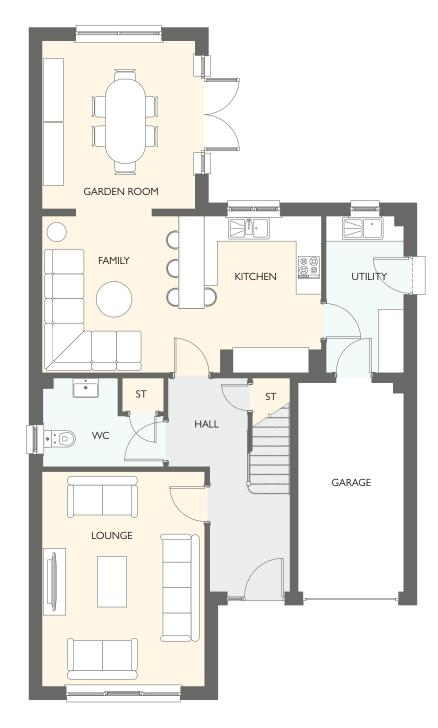
FIRST FLOOR	METRIC SIZES	IMPERIAL SIZES
PRIMARY BEDROOM	5346 × 3864	17' 6" × 12' 8"
en-suite 1	2480 × 1500	8' 2" × 4' 11"
BEDROOM 2	4399 x 3321	14' 5" × 10' 11"
EN-SUITE 2	2202 × 2139	7' 3" × 7' 0"
BEDROOM 3	3434 × 3201	11' 3" × 10' 6"
BEDROOM 4	3201 × 2654	10' 6" × 8' 8"
BATHROOM	3201 × 2074	10' 6" × 6' 10"

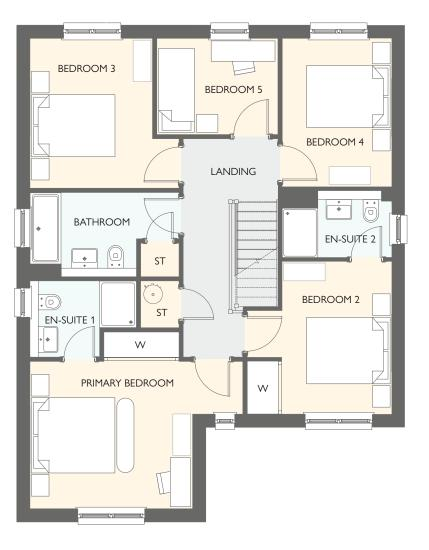


LAWRIE GARDEN ROOM

FIVE BEDROOM DETACHED HOME WITH INTEGRATED GARAGE

- 1850 square feet of living space
- Carefully designed to maximise space and light
- Designer kitchen/dining room with integrated appliances
- Garden room with cathedral window, vaulted ceiling and French doors into the garden
- Generous living room with feature windows
- Separate utility room
- Primary bedroom and bedroom 2 both have en-suites and fitted wardrobes





GROUND FLOOR

FIRST FLOOR

GROUND FLOOR	METRIC SIZES	IMPERIAL SIZES
LOUNGE	5107 × 3864	16' 9" × 12' 8"
KITCHEN	3725 × 3285	12' 3" × 10' 9"
FAMILY	3725 × 3348	12' 3" × 11' 0"
garden room	3996 x 3639	13' 1" × 11' 11"
UTILITY	3725 × 1845	12' 3" × 6' 1"
WC	2872 × 2087	9' 5" × 6' 10"

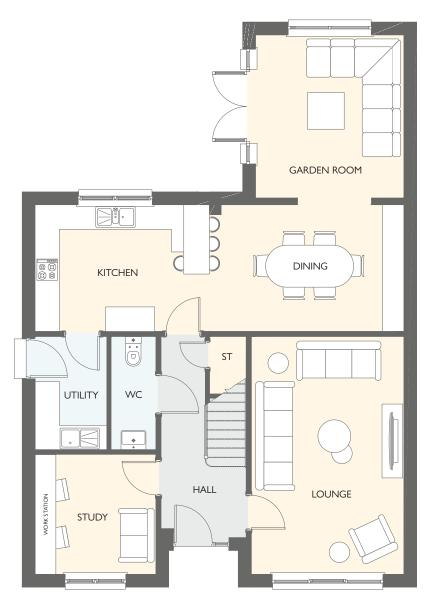
FIRST FLOOR	METRIC SIZES	IMPERIAL SIZES
PRIMARY BEDROOM	3864 × 3501	12' 8" × 11' 6"
EN-SUITE 1	2530 x 1811	8' 4" × 5' 11"
BEDROOM 2	3624 × 3432	11' 11" × 11' 3"
EN-SUITE 2	2597 x 1579	8' 6" × 5' 2"
BEDROOM 3	3561 x 3541	11' 8" × 11' 7"
BEDROOM 4	3521 x 2596	11' 7" × 8' 6"
BEDROOM 5	2878 × 2286	9' 5" × 7' 6"
BATHROOM	3541 × 2001	11' 7" × 6' 7"

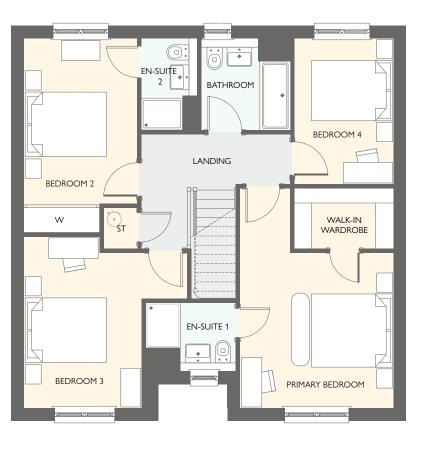


LEONARDO GARDEN ROOM

FOUR BEDROOM DETACHED HOME WITH DETACHED DOUBLE GARAGE

- 1878 square feet of living space
- Designer kitchen/dining room with integrated appliances
- Garden room with cathedral window, vaulted ceiling and French doors into the garden
- Generous living room with feature windows
- Study to ground floor
- Separate utility room
- Primary bedroom with walk-in wardrobe
- Two en-suites





GROUND FLOOR

FIRST FLOOR

GROUND FLOOR	METRIC SIZES	IMPERIAL SIZES
LOUNGE	5824 × 3739	19' 1" × 12' 3"
KITCHEN	4080 × 3100	13' 5" × 10' 2"
DINING	4959 × 3100	16' 3" × 10' 2"
STUDY	2964 × 2940	9' 9" × 9' 8"
garden room	3996 x 3639	13' 1" × 11' 11"
UTILITY	2773 × 1763	9' 1" × 5' 9"
WC	2755 × 1100	9' 0" × 3' 7"

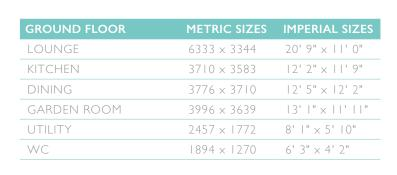
PRIMARY BEDROOM 5374 x 3749 17' 8" x 12' 4"	
EN-SUITE 1 2198 x 1674 7' 3" x 5 '6"	
WALK-IN WARDROBE 2424 x 1474 7' 11" x 4' 10"	
BEDROOM 2 4752 x 2774 15' 7" x 9' 1"	
EN-SUITE 2 2255 x 1364 7' 5" x 4' 6"	
BEDROOM 3 4197 x 2876 13' 9" x 9' 5"	
BEDROOM 4 3574 x 2424 11' 9" x 7' 11"	
BATHROOM 2255 x 2174 7' 5" x 7' 2"	

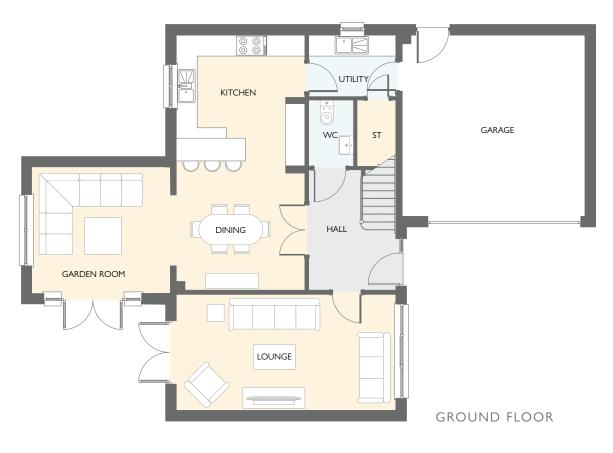


LINTON GARDEN ROOM

FIVE BEDROOM DETACHED HOME WITH INTEGRATED DOUBLE GARAGE

- 1946 square feet of living space
- 5 double bedrooms
- Carefully designed to maximise space and light
- Designer kitchen/dining room with integrated appliances and floating appliance bank
- Generous dual aspect living room with feature windows and French doors to the garden
- Garden room with cathedral window, vaulted ceiling and French doors into the garden
- Separate utility room with walk-in cupboard
- Primary bedroom with walk-in wardrobe
- Two en-suites
- Integrated double garage





FIRST FLOOR	METRIC SIZES	IMPERIAL SIZES
PRIMARY BEDROOM	5339 × 3508	17' 6" × 11' 6"
en-suite i	2792 × 1616	9' 2" × 5' 4"
WALK-IN WARDROBE	2439 x 1616	8' 0" × 5' 4"
BEDROOM 2	3757 × 3542	12' 4" × 11' 7"
EN-SUITE 2	2475 × 1616	8' I" × 5' 4"
BEDROOM 3	3749 × 3642	12' 4" × 11' 11"
BEDROOM 4	4242 × 2483	3' " × 8' 2"
BEDROOM 5	3757 × 2836	12' 4" × 9' 4"
BATHROOM	2454 × 2064	8' I" × 6' 9"

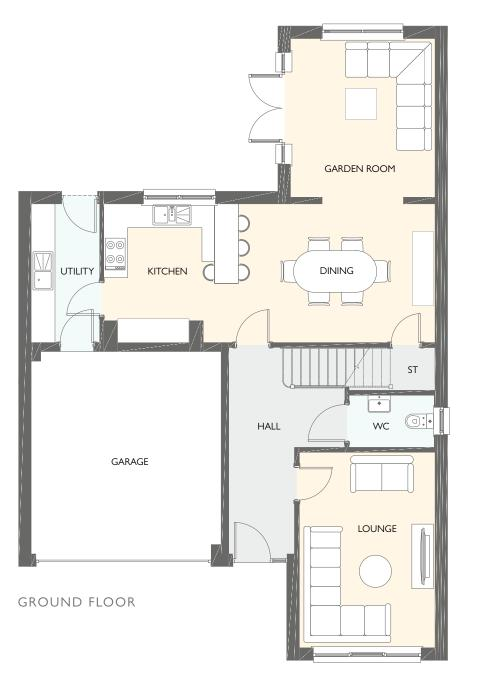


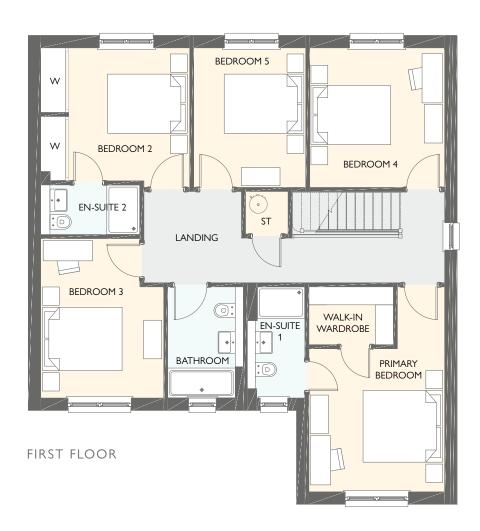


MACKINTOSH GARDEN ROOM

FIVE BEDROOM DETACHED HOME WITH INTEGRATED DOUBLE GARAGE

- 1980 square feet of living space
- Designer kitchen/dining room with integrated appliances and large storage cupboard
- Garden room with cathedral window, vaulted ceiling and French doors into the garden
- Generous living room with feature windows
- Separate utility room
- Primary bedroom with walk-in wardrobe
- Upper landing with storage cupboard
- Two en-suites





GROUND FLOOR	METRIC SIZES	IMPERIAL SIZES
LOUNGE	4924 × 3414	16' 2" × 11' 2"
KITCHEN	3490 × 3385	11' 5" × 11' 1"
DINING	4951 × 3490	16' 3" X 11' 5"
garden room	3996 x 3639	13' 1" × 11' 11"
UTILITY	3490 × 1727	11' 5" × 5' 8"
WC	2147 × 1313	7' 1" × 4' 4"

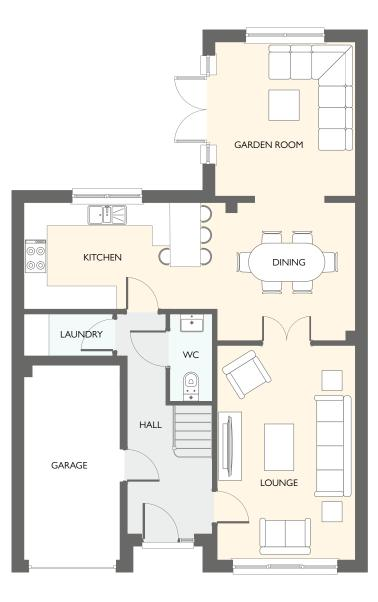
FIRST FLOOR	METRIC SIZES	IMPERIAL SIZES
PRIMARY BEDROOM	5161 × 3414	16' 11" × 11' 2"
en-suite 1	2798 × 1450	9' 2" × 4' 9"
WALK-IN WARDROBE	2125 × 1455	7' 0" × 4' 9"
BEDROOM 2	3748 × 3349	12' 4" × 11' 0"
en-suite 2	2495 × 1250	8' 2" × 4' 1"
BEDROOM 3	4013 × 3095	13' 2" × 10' 2"
BEDROOM 4	3514 × 3393	11' 6" × 11' 2"
BEDROOM 5	3514 × 2821	11' 6" × 9' 3"
BATHROOM	2798 × 1902	9' 2" × 6' 3"



EVERETT GRAND

FIVE BEDROOM DETACHED HOME WITH INTEGRATED GARAGE

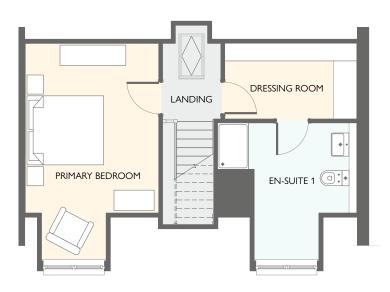
- 2118 square feet of living space over 3 storeys
- 5 double bedrooms
- Designer kitchen/dining room with integrated appliances
- Garden room with cathedral window, vaulted ceiling and French doors into the garden
- Generous living room with feature windows and doors to dining room
- Separate laundry room
- Primary suite with dressing room and en-suite
- Three en-suites



GROUND FLOOR



FIRST FLOOR



SECOND FLOOR

GROUND FLOOR	METRIC SIZES	IMPERIAL SIZES
LOUNGE	5561 × 3583	18' 3" × 11' 9"
KITCHEN	4270 × 2762	14' 0" × 9' 1"
DINING	4319 x 3578	14' 2" × 11' 9"
garden room	3996 × 3639	13' 1" × 11' 11"
LAUNDRY	2304 × 1089	7' 7" × 3' 7"
WC	2244 × 1100	7' 4" × 3' 7"

FIRST FLOOR	METRIC SIZES	IMPERIAL SIZES
BEDROOM 2	4431 × 3607	14' 6" × 11' 10"
en-suite 2	2482 × 1494	8' 2" × 4' 11"
BEDROOM 3	3634 × 3219	11' 11" × 10' 7"
en-suite 3	2506 × 1679	8' 3" × 5' 6"'
BEDROOM 4	3304 × 2506	9' 11" × 8' 3"
BEDROOM 5	3831 × 2482	12' 7" × 8' 2"
BATHROOM	2686 × 2329	8' 10" × 7' 8"

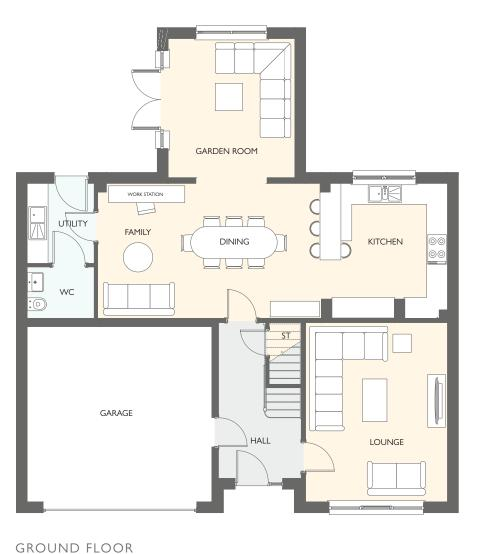
SECOND FLOOR	METRIC SIZES	IMPERIAL SIZES
PRIMARY BEDROOM	5632 × 3456	18' 6" × 11' 4"
Dressing room	3420 x 1959	11' 3" × 6' 5"
en-suite 1	3607 × 3572	11' 10" × 11' 9"

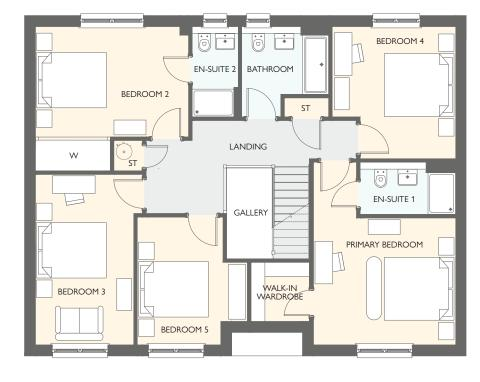


MITCHELL GARDEN ROOM

FIVE BEDROOM DETACHED HOME WITH INTEGRATED DOUBLE GARAGE

- 2193 square feet of living space
- 5 double bedrooms
- Double storey, galleried entrance hallway
- Designer kitchen/dining room with integrated appliances
- Garden room with cathedral window, vaulted ceiling and French doors into the garden
- Generous living room with feature windows
- Primary bedroom with walk-in-wardrobe
- Two en-suite bathrooms





FIRST FLOOR

GROUND FLOOR	METRIC SIZES	IMPERIAL SIZES
LOUNGE	5152 × 4079	16' 11" × 13' 5"
KITCHEN	3875 × 3663	12' 9" × 12' 0"
family/dining	6389 × 3875	21' 0" × 12' 9"
garden room	3997 × 3639	13' 1" × 11' 11"
UTILITY	2300 × 1924	7' 7" × 6' 4"
WC	1906 × 1525	6' 3" × 5' 0"

FIRST FLOOR	METRIC SIZES	IMPERIAL SIZES
PRIMARY BEDROOM	5252 × 4089	17' 3" × 13' 5"
en-suite 1	2749 × 1499	9' 0" × 4' 11"
WALK-IN WARDROBE	1699 × 1680	5' 7" × 5' 6"
BEDROOM 2	4401 × 4149	14' 5" × 13' 7"
en-suite 2	2599 x 1324	8' 6" × 4' 4"
BEDROOM 3	4902 × 3077	16' 1" × 10' 1"
BEDROOM 4	3799 x 3549	12' 6" × 11' 8"
BEDROOM 5	3677 × 3167	12' 1" × 10' 5"
BATHROOM	2599 × 2499	8' 6" × 8' 2"



LAWRIE GRAND

SIX BEDROOM DETACHED HOME WITH INTEGRATED GARAGE

- 2282 square feet of living space over 3 storeys
- Designer kitchen/dining room with integrated appliances
- Garden room with cathedral window, vaulted ceiling and French doors into the garden
- Generous living room with feature windows
- Separate utility room
- Primary suite to 2nd floor with dressing room
- Three en-suites
- Bedroom 6 is a perfect study room



SECOND FLOOR

GROUND FLOOR	METRIC SIZES	IMPERIAL SIZES	FIRST FLOOR	METRIC SIZES	IMPERIAL SIZES	SECOND FLOOR	METRIC SIZES	IMPERIAL SIZES
LOUNGE	5107 × 3864	16' 9" × 12' 8"	BEDROOM 2	4202 × 3864	13' 9" × 12' 8"	PRIMARY BEDROOM	5550 × 4619	18' 3" × 15' 2"
KITCHEN	3725 × 3285	12' 3" × 10' 9"	EN-SUITE 2	2530 x 1811	8' 4" × 5' 11"	Dressing room	2597 x 1942	8' 6" × 6' 4"
FAMILY	3725 × 3348	12' 3" × 11' 0"	BEDROOM 3	3624 × 2597	11' 11" × 8' 6"	EN-SUITE 1	2597 × 2099	8' 6" × 6' 11"
garden room	3996 × 3639	13' 1" × 11' 11"	EN-SUITE 3	2597 × 1579	8' 6" × 5' 2"			
UTILITY	3725 × 1845	12' 3" × 6' 1"	BEDROOM 4	3561 × 3541	11' 8" × 11' 7"			
WC	2872 × 2087	9' 5" × 6' 10"	BEDROOM 5	3521 × 2596	11' 7" × 8' 6"			
			BEDROOM 6	2878 × 2286	9' 5" × 7' 6"			
			BATHROOM	3541 × 2001	11' 7" × 6' 7"			
			BEDROOM 5 BEDROOM 6	3521 x 2596 2878 x 2286	11' 7" × 8' 6" 9' 5" × 7' 6"			

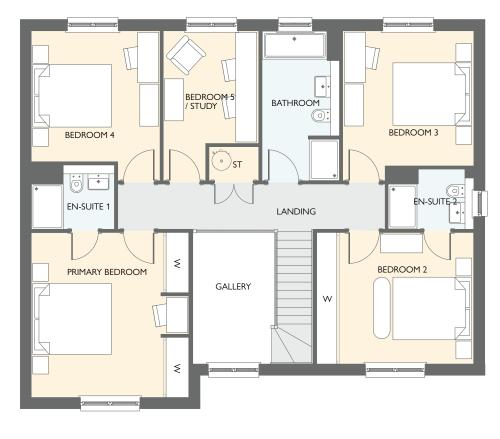


MURRAY GARDEN ROOM

FIVE BEDROOM DETACHED HOME WITH DETACHED DOUBLE GARAGE

- 2437 square feet of living space
- Carefully designed to maximise space and light
- Double storey, galleried entrance hallway with storage cupboard
- Designer kitchen/dining room with integrated appliances and island
- Garden room with cathedral window, vaulted ceiling and French doors into the garden
- Generous living room with feature windows
- Snug to the ground floor
- Separate utility room
- Primary bedroom and bedroom 2 both have en-suites and fitted wardrobes
- 5th bedroom would work well as a study
- Detached double garage





GROUND FLOOR

FIRST FLOOR

GROUND FLOOR	METRIC SIZES	IMPERIAL SIZES
LOUNGE	5282 × 5192	17' 4" × 17' 0"
SNUG	4202 × 3644	3'9"× ' "
KITCHEN	4625 × 4109	15' 2" × 13' 6"
FAMILY	7227 × 3519	23' 9" × 11' 7"
GARDEN ROOM	3996 × 3639	3' "× ' "
UTILITY	2667 × 1824	8' 9" × 6' 0"
WC	1806 × 1416	5' " × 4' 8"

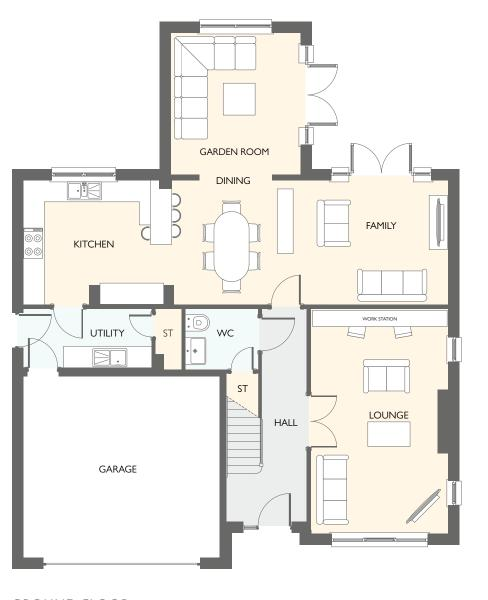
FIRST FLOOR	METRIC SIZES	IMPERIAL SIZES
PRIMARY BEDROOM	4414 × 4202	14' 6" × 13' 9"
EN-SUITE I	2210 × 1710	7' 3" × 5' 7"
BEDROOM 2	4202 × 3514	13' 9" × 11' 6"
EN-SUITE 2	2278 × 1600	7' 6" × 5' 3"
BEDROOM 3	4011 × 3504	13' 2" × 11' 6"
BEDROOM 4	4011 × 3435	13' 2" × 11' 3"
BEDROOM 5	4011 × 2545	13' 2" × 8' 4"
BATHROOM	4011 × 2064	13' 2" × 6' 9"



NASMYTH GARDEN ROOM

FIVE BEDROOM DETACHED HOME WITH INTEGRATED DOUBLE GARAGE

- 2458 square feet of living space
- Carefully designed to maximise space and light
- Hallway with storage cupboard
- Designer kitchen/dining room with integrated appliances and French doors to the garden
- Garden room with cathedral window, vaulted ceiling and French doors into the garden
- Generous living room with feature windows
- Separate utility room with storage cupboard
- Primary bedroom with walk-in wardrobe
- Two en-suite bathrooms
- Upper landing with storage cupboard
- 5th bedroom would work well as a study
- Integrated double garage






GROUND FLOOR

FIRST FLOOR

GROUND FLOOR	METRIC SIZES	IMPERIAL SIZES
LOUNGE	6327 × 3864	20' 9" × 12' 8"
KITCHEN	4183 × 3487	13' 9" × 11' 5"
FAMILY/DINING	7781 × 3487	25' 6" × 11' 5"
garden room	3996 × 3639	3' "× ' "
UTILITY	3614 × 1654	0" × 5' 5"
WC	2039 × 1705	6' 8" × 5' 7"

FIRST FLOOR	METRIC SIZES	IMPERIAL SIZES
PRIMARY BEDROOM	5551 × 3411	18' 3" × 11' 2"
en-suite i	3057 × 2134	10'0" × 7'0"
WALK-IN WARDROBE	2459 × 2134	8' I" × 7' 0"
BEDROOM 2	4867 × 3982	16' 0" × 13' 1"
EN-SUITE 2	2583 × 1600	8' 6" × 5' 3"
BEDROOM 3	3864 × 2917	12'8"×9'7"
BEDROOM 4	3466 × 3195	' 4" × 0' 6"
BEDROOM 5	3466 × 2884	' 4" × 9' 6"
BATHROOM	3864 × 1954	12'8"×6'5"



✓ INCLUDED - NOT APPLICABLE ◆ OPTIONAL EXTRA* ■ CUSTOMER CHOICE*		EASTON GARDEN ROOM	ELLIOT GARDEN ROOM	GUIMARD II	EVERETT GARDEN ROOM	JACOBSON GARDEN ROOM	HUTTON GARDEN ROOM	LAWRIE GARDEN ROOM	LEONARDO GARDEN ROOM	LINTON GARDEN ROOM	MACKINTOSH GARDEN ROOM	EVERETT GRAND	MITCHELL GARDEN ROOM	LAWRIE GRAND	MURRAY GARDEN ROOM	nasmyth Garden room
	Stainless Steel $1\frac{1}{2}$ bowl sink with Chrome mixer tap	✓	✓	✓	✓	✓	✓	√	✓	✓	✓	✓	✓	✓	✓	1
	Stainless Steel single oven by AEG and stainless steel Microwave in tall unit by AEG	√	√	1	√	√	√	√	1	√	√	/	√	/	√	✓
	Fully integrated Fridge/Freezer by ZANUSSI	✓	1	1	1	✓	/	1	/	✓	√	/	✓	/	√	✓
	Induction hob – 4 Zone with extractor by AEG	✓	1	1	1	✓	/	1	-	_	-	_	-	_	_	_
Z H	Induction hob – 5 Zone with extractor by AEG	*	•	•	•	*	•	•	1	✓	✓	1	✓	1	✓	✓
KITCHEN	Fully integrated Dishwasher by ZANUSSI	/	/	/	/	/	/	/	1	/	1	1	1	/	/	1
	All switchplates and sockets to kitchens to be satin chrome with white inserts	√	/	/	1	/	1	/	1	✓	1	1	1	1	√	1
	Choice of worktops from a selection of Composites and upstand to match*															
	Stainless Steel single bowl sink with drainer and chrome mixer tap in utility	/	/	1	-	/	/	/	1	√	√	_	/	/	/	/
	Downlighters	√	1	1	√	/	/	/	/	✓	√	/	√	/	/	✓
	LAUFEN VAL slimline basin with HANSGROHE mixer tap, push-open waste	✓	1	1	1	/	/	/	/	✓	√	/	/	/	✓	✓
UITES	LAUFEN under-basin vanity unit to Primary bedroom en-suite															-
	LAUFEN PRO back to wall pan with slimline soft close seat and dual flush reef plate	√	1	1	1	✓	✓	1	1	✓	1	✓	✓	✓	✓	✓
S,- N- N- N-	Thermostatic bath shower mixer HANSGROHE Ecostat to family bathroom	✓	1	1	1	✓	/	1	/	✓	✓	/	√	/	✓	✓
BATHROOM & EN-SUITES	Thermostatic shower HANSGROHE to en-suites	√	/	/	1	/	1	/	1	✓	1	1	1	1	/	1
	PORCELANOSA Half-height tiling to 3 walls around bath and tiled bulkhead with chrome tile edging, full height tiling to shower	٠	•	•	٠		٠	٠	٠	٠	٠	٠	٠	٠	٠	-
	Waterproof downlighters in main bathroom and en-suite	√	√	1	√	1	1	/	1	✓	✓	1	1	1	1	1
	White towel rails to bathroom and primary en-suite	√	1	1	√	/	/	√	✓	✓	√	/	√	/	√	✓
3ES	Wardrobe to primary bedroom to be solid wood and include internal pack*	-	-			-			-	-	-	-	-	-		_
WARDROBES	Walk-in-wardrobe	✓	1	1	-	✓	_	_	/	✓	√	/	✓	/	_	✓
\mathbb{A}	Wardrobe to bedroom 2 to be glazed and include internal pack														•	-
	High performance entrance door & security light to rear door	✓	/	/	1	/	1	/	1	✓	√	1	/	1	✓	✓
Ļ	Alarm	√	/	/	/	/	1	/	1	/	1	1	/	/	√	1
SECURITY & EXTERNAL	Turfed front garden	/	/	1	/	/	/	/	/	/	1	/	/	/	√	✓
	Fencing with gate	/	1	1	/	/	1	/	/	/	1	1	/	1	/	✓
	Monoblock driveway	✓	1	1	1	/	/	1	/	/	/	1	/	1	√	✓
	External tap	•	•	*	•	•	•	•	•	•	•	•	•	•	•	•
	Slabbing / Patio to rear of house	✓	1	1	1	/	/	1	/	✓	√	/	/	/	√	✓

*Subject to construction stage

Dialicious 1. The second seco

Quality is evident in every delicious detail of our kitchens.

This extends behind the finish and can be demonstrated in millimetre-perfect fitting and the choice of modern appliances.


At the heart of every Robertson home is a beautifully designed and equipped kitchen available in a selection of colours and styles. There is a range of contemporary worktops and upstands and, if you're looking for something even more special, you have the option of a luxury upgrade in both the kitchen and utility room.

All of our crafted units have soft-close doors and drawers and appliances such as ovens, microwaves, 4 or 5 zone induction hobs by AEG and integrated fridge-freezers and dishwashers from Zanussi are included as standard. Each kitchen is equipped with a 1½ bowl stainless steel sink with drainer and chrome mixer tap.

The whole beautiful ensemble is softly lit by slim-line LED lighting and downlighters, controlled from satin chrome switch plates.

To enhance the effect, the modern central heating boiler and programmer are tucked away in the garage or utility room, depending on the house type.







Whether you're enjoying some well-deserved pampering or just getting the family ready for bed, you'll be doing it in sumptuous style.

Each bathroom, en-suite and cloakroom features elegant design and superior specification. We've chosen contemporary sanitary ware by top international brand Laufen, complemented by stylish chrome taps and fittings by Hansgrohe. There's a choice of wall tiling* from the Porcelanosa range, with half-height tiling around the bath in the family bathroom, plus full-height tiling around showers.


En-suites have thermostatic showers, with low-profile trays and quality glass and chrome doors, cabinets and fittings. Family bathrooms and primary en-suites have heated towel rails, and modern downlighters.

PLUMBING AND HEATING

The gas-fired heating system is powered by a high-efficiency boiler and features Myson radiators with smart end panels and grills. Radiators have thermostatic control valves (except in rooms with thermostats). The two zone system features modern, easy-to-use, programmable controls that will ensure a comfortable temperature in your home at all times.

SIDE BILL SIDE STATE OF LORS and floors that you can

We have a wide range of upgraded tiling for walls and floors that you can select for your bathroom, en-suite or WC. Just speak to our team to find out how you can add a touch of personal luxury to your bathroom.





THE 10 PRINCIPLES OF THE NEW HOMES QUALITY CODE

We are a registered developer of the New Homes Quality Board (NHQB) and adhere to the New Homes Quality Code (NHQC). Below is a nationally recognised code of standards and principles which we must always adhere to during your buying process.

1. FAIRNESS

Customers must be treated fairly throughout the home buying and after-sales process.

2. SAFETY

Works must be carried out and completed in accordance with all requisite Building Regulations and Requirements, as may be set out by a Building Safety Regulator or local authority, as applicable.

3. QUALITY

All works must be completed to a good quality standard in accordance with all applicable building and other standards and regulations as well as to the specification for the New Home and ensure that Legal Completion only takes place when a New Home is complete (as defined in section 2 of the Code).

4. SERVICE

Systems, processes and training of staff must be in place to meet the Customer Service Requirements of the New Homes Quality Code and not use high-pressure selling techniques to influence a Customer's decision to buy a New Home.

5. RESPONSIVENESS

Be clear, responsive and timely in responding to Customer issues by having in place a robust after-sales Service and effective Complaints process as required by the Code.

6. TRANSPARENCY

Provide clear and accurate information about the purchase of the New Home, including tenure and potential future committed costs such as those relating to Leasehold or Management Services.

7. INDEPENDENCE

Make sure that Customers are aware that they should appoint independent legal advisers when buying a New Home and that they have the right, as set out in the Code, to an independent Pre Completion Inspection before Legal Completion takes place.

8. INCLUSIVITY

Take steps to identify and provide appropriate support to Vulnerable Customers as well as to make the Code available to all Customers, including in appropriately accessible formats and languages.

9. SECURITY

Ensure that there are reasonable financial arrangements in place, through insurance or otherwise, to meet all obligations under the Code, including timely repayment of financial deposits when due and any financial awards made by a New Homes Ombudsman Service.

10. COMPLIANCE

Be subject to, co-operate and comply with the Requirements of the New Homes Quality Board and a New Homes Ombudsman Service.

As part of our customer journey, we'll provide you with full terms and conditions of the New Homes Quality Code. If you have access to the homeowner's hub, they will also be stored here.

COMPLAINTS PROCEDURE

Our committed teams work hard to ensure that each step of your journey with us delivers the Robertson standard.


Our aim is to deliver a quality of service that lives up to your expectations. Should you have any questions or concerns about Robertson Homes, or wish to make a complaint, please contact us straight away.

Our Complaints Procedure is designed to identify and resolve any issue you may have efficiently and effectively.

HOW TO MAKE A COMPLAINT:

For our complete complaints process please visit: robertsonhomes.co.uk/complaints-procedure/

Using the Robertson Homes complaints procedure does not affect your statutory rights.



WHAT TO DO NEXT

HERE TO HELP

We can advise on any aspect of your move, from choosing a solicitor to getting a great mortgage. We even have a range of packages to help you find a buyer for your old home. Just ask for details.

THE PERSONAL TOUCH

Once you've reserved your home we'll help you choose the finishing touches* that will reflect your personal taste and make your home unique.

WITH YOU ALL THE WAY

Our team will welcome you when you move in, and they'll keep in touch over the following weeks. We have a comprehensive customer service team to look after you.

PEACE OF MIND

Your new Robertson home will be built and finished to the highest standard and it's covered by the NHBC's 10 Year Buildmark warranty. Kitchen appliances are all covered by their own manufacturers' guarantees. Our customer journey is designed to keep you informed and supported through every stage of your moving process.

The Consumer Protection from Unfair Trading Regulations 2008. Robertson Homes operate a policy of continual product development and the specifications outlined in this brochure are indicative only. Any alterations to the specifications will be of equal or greater value and Robertson Homes reserves the right to implement changes to the specifications without warning. Whilst these particulars are prepared with all due care for the convenience of intending purchasers, the information is intended as a preliminary guide only and should not be relied upon as describing any of the Specified Matters referred to in the Regulations made under the above Act. As with photographs/illustrations in this brochure, the display material in our customer reception is provided purely as a guide, indicating a typical style of a property. The computer generated images and photographs do not necessarily represent the actual finishings/elevation or treatments, furnishings and fittings at this development. Room measurements are approximate only. Floor plans, dimensions and specifications are correct at the time of print. The illustrated location map is a general guide only. For specific particulars, please speak to the Development Sales Consultant for the most up-to-date information. Nothing contained in this brochure shall constitute or form part of any contract. Information contained in this brochure is accurate at the time of going to press. May 2024.

HAMILTON HEIGHTS

STRATHAVEN ROAD (A723), HAMILTON ML3 7UX

CALL 0333 321 4889
WWW.ROBERTSONHOMES.CO.UK

ROBERTSON HOMES

HEAD OFFICE: BREMNER HOUSE, CASTLE BUSINESS PARK, STIRLING FK9 4TZ