

FURLONG HEIGHTS

LAVENDON





VILLAGE LIFE WITH BEAUTIFUL SURROUNDINGS

field and community centre, as well as
excellent original country pubs, Lavendon is a truly beautiful village. Having a community that's grown together, this stunning, sought after location is perfectly

The Glebe is perfectly located in a tranquil setting on the edge of the vil giving you easy access to the English countryside and all it has to offer.

If the bustle of a lively city centre is perfectly are parfectly as the perfect. situated for commuting to nearby

than 40 rural walks and bike rides.

more you, Lavendon is the perfect blissful village home at the end of the day.



THE BEST OF BOTH WORLDS

Furlong Heights is surrounded by some of the region's most spectacular countryside and, with Milton Keynes, Bedford and Northampton so close by, you'll be able to enjoy the best of both worlds. Why not visit Bletchley Park, previously the top secret home of WW2 codebreakers? You could head to Milton Keynes, to take in the extensive shopping, restaurants, cinemas and of course the UK's largest indoor real snow slope, Xscape.

At the end of your day, you could head across to the famous MK Bowl to watch your favourite band grace the stage. They'll be following in the footsteps of some timeless global artists, including David Bowie, Green Day, Oasis, Michael Jackson and AC/DC.

The wider area is blessed with some wonderful theatres and music venues, such as Milton Keynes Theatre, The Deco, The Royal and Derngate and the delightfully intimate Stables Theatre.

The village of Lavendon is nestled almost on the edge of the market town of Olney, with the expansive Emberton Country Park just a 15min bike ride from the village centre. Activities here include sailing, kayaking, fishing and camping. There is even the Olney Outdoor Swimming Pool much favoured locally, which is part of the river and easily accessible.



HOMES OF DISTINCTION

A selection of contemporary two, three and four-bedroom detached homes with a variety of styles from our enhanced platinum specification.

Enjoy open plan living, the highest quality fixtures and fittings and an idyllic village location surrounded by Buckinghamshire countryside.



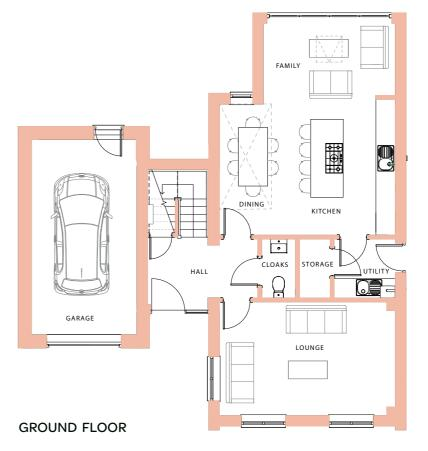


The Aston

3 BED HOME

The Aston is a 1593 sqft three bedroom detached home with a family bathroom and the master suite boasts a dressing room and en-suite. The ground floor features a lounge and large open plan kitchen/family room with a separate utility room, pantry and bi-fold doors which open into the garden and offer ample natural lighting.





FLOOR PLANS

GROUND FLOOR

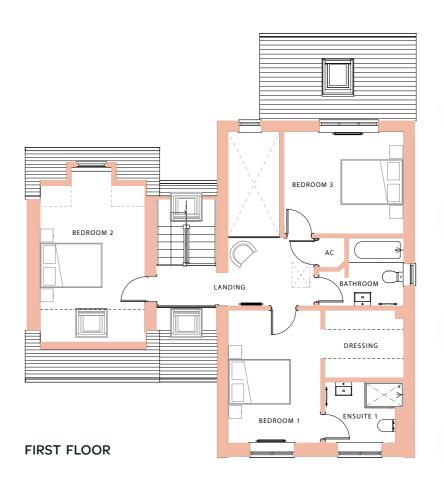
Lounge	17′7″ x 11′5″	5.4m x 3.5m
Kitchen	17'7" x 13'2"	5.4m x 4.0m
Family	13′3″ x 8′1″	4.1m x 2.5m
Utility	6'2" x 5'9"	1.9m x 1.8m

FIRST FLOOR

9'4" x 13'4"	2.9m x 4.1m
8′0″ x 6′8″	2.4m x 2.1m
10′5″ x 15′8″	3.2m x 4.8m
12′1 x 10′3″	$3.7m \times 3.1m$
	8′0″ x 6′8″ 10′5″ x 15′8″

TOTAL AREA

1593 Sqft / 148m2



These floor plans and computer generated images are indicative only and depict the Aston house type. Some plots are a handed version of this house type.

All sizes are approximate with maximum finished dimensions, see last page of floorplans for full disclaimer.

10.

The Belmont

3 BED HOME

The Belmont is a 1399 sqft three bedroom detached home offering a master suite, two further bedrooms and a family bathroom on the first floor with a kitchen/dining room, separate living room, utility room and W/C on the ground floor. The property benefits from an adjoining garage and French doors leading to the garden from both the kitchen/dining and living rooms.



FLOOR PLANS

GROUND FLOOR

Lounge	12'4" x 20'0"	3.8m x 6.1m
Kitchen	18'9" x 13'4"	5.8m x 4.1m
Dining	13'0" x 9'2"	3.9m x 2.8m
Utility	7′0″ x 6′2″	2.1m x 1.9m

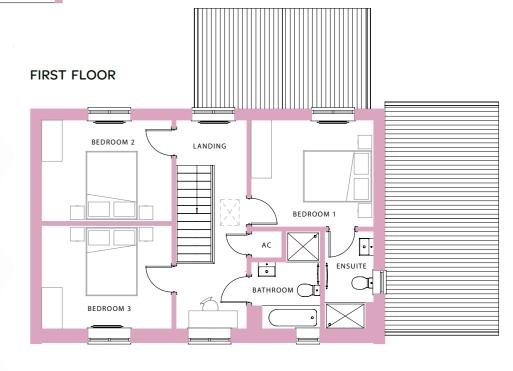
FIRST FLOOR

Bedroom 1	11′7″ x 10′2″	$3.6 \text{m} \times 3.1 \text{m}$
Bedroom 2	12'5" x 9'9"	3.8 m x 3.0 m
Bedroom 3	12′5″ x 9′7″	$3.8 \text{m} \times 3.0 \text{m}$

TOTAL AREA

1399 Sqft / 130m2





These floorplans and computer generated images are indicative only and depict the Belmont housetype.

Some plots are a handed version of this housetype.

 $\label{lem:all sizes} \textbf{All sizes are approximate with maximum finished dimensions}, \textbf{see last page of floorplans for full disclaimer}.$

12

The Calvert

4 BED HOME

The Calvert is a 2174 sqft four bedroom detached home offering a master suite with dressing area and en-suite; three further bedrooms and two bathrooms on the first floor. The ground floor features a W/C, separate living room and dining or study area, with a substantial open plan kitchen/ family/dining room which is flooded with natural light through bi-fold doors and velux windows.



FLOOR PLANS

GROUND FLOOR

Lounge	13'0" x 19'2"	4.0m x 5.9m
Kitchen/Dining/Family	25'8" x 19'2"	7.9m x 5.9m
Dining/Study	12′4″ × 10′1″	3.8m x 3.1m
Utility	10'5" x 5'8"	3.2m x 1.8m

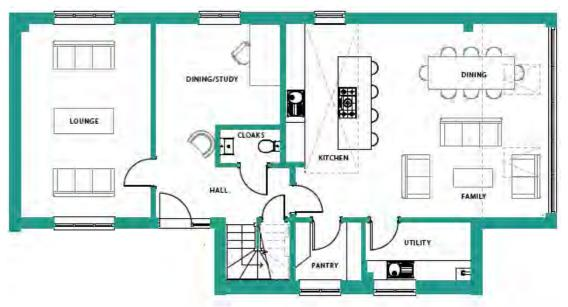
FIRST FLOOR

Bedroom 1 Dressing	10′8″ x 13′3″ 8′8″ x 5′7″	3.3m x 4.0m 2.7m x 1.8m
Bedroom 2	11′9″ x 9′6″	3.6m x 2.9 m
Bedroom 3	10'8" x 11'3"	$3.3 \text{m} \times 3.4 \text{m}$
Bedroom 4	12'9" x 9'3"	$3.9 \text{m} \times 2.8 \text{m}$

TOTAL AREA

2174 Sqft / 202m2

GROUND FLOOR



FIRST FLOOR



 $These floor plans and computer generated images are indicative only and depict the {\it Calvert house type}.$

Some plots are a handed version of this housetype.

All sizes are approximate with maximum finished dimensions, see last page of floorplans for full disclaimer.

The Dahlia

4 BED HOME

The Dahlia is a 2174 sqft four bedroom detached home benefiting from a spacious kitchen/dining/family room with bi-fold doors opening into the garden. The ground floor also provides a separate lounge, utility room, study, and WC. The first floor offers three double bedrooms, one with an en-suite, a family bathroom and a master bedroom with en-suite and dressing room.

This prestigious home provides ample light with a floor to ceiling window and is truly one of a kind.



FLOOR PLANS

GROUND FLOOR

Lounge	14′1″ × 18′0″	4.3m x 5.5m
Kitchen/Dining		7.3m x 3.3m
, .	14'1" x 15'2"	
Family		4.3m x 4.6m
Dining/Study	13'6" x 9'8"	4.2m x 3.0m
Utility	9'3" x 5'9"	2.8m x 1.8m

TOTAL AREA

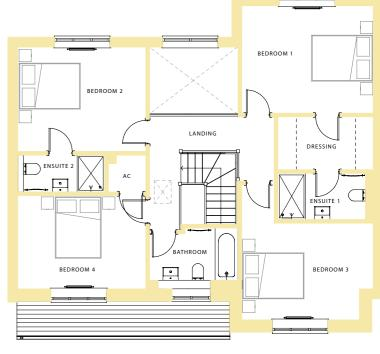
2174 Sqft / 202m2

FIRST FLOOR

Bedroom 1	14′1″ × 11′5″	4.3m x 3.5m
Dressing	10'2" x 5'6"	$3.1 \text{m} \times 1.7 \text{m}$
Bedroom 2	13′7″ x 11′2″	4.2m x 3.4 m
Bedroom 3	14′1″ x 10′3″	4.3m x 3.2m
Bedroom 4	13'7" x 10'0"	4.2m x 3.0m

GROUND FLOOR FAMILY UTILITY CLOAKS DINING/STUDY

FIRST FLOOR



These floorplans and computer generated images are indicative only and depict the Dahlia housetype. Some plots are a handed version of this housetype.

All sizes are approximate with maximum finished dimensions, see last page of floorplans for full disclaimer.

The Emberton

2 BED HOME

The Emberton is a 1302 sqft two-bedroom home featuring a master bedroom with en-suite and dressing area, a second double bedroom and family bathroom. The ground floor has a living room, utility room, WC, and open plan kitchen/dining/family room with bi-fold doors leading to the garden.



FAMILY DINING KITCHEN CLOAKS UTILITY GROUND FLOOR

FLOOR PLANS

GROUND FLOOR

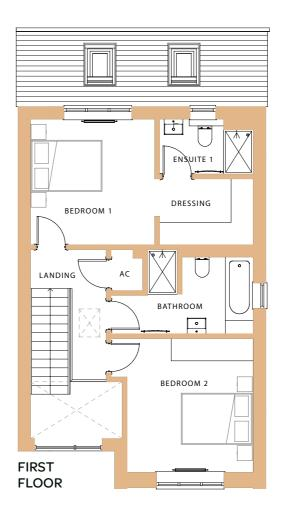
Lounge	11′1″ × 13′6″	3.4m x 4.2m
Kitchen/Dining/Family	19'6" x 17'3"	6.0m x 5.3m
Utility	11′1″ x 5′5″	$3.4 \text{m} \times 1.7 \text{m}$

FIRST FLOOR

Bedroom 1	10′9″×11′1″	$3.3 \text{m} \times 3.4 \text{m}$
Dressing	8′3″ x 5′8″	2.5m x 1.8m
Bedroom 2	11′1″ × 11′8″	3.4m x 3.6m

TOTAL AREA

1302 Sqft / 121m2



These floorplans and computer generated images are indicative only and depict the Emberton housetype. Some plots are a handed version of this housetype.

18.

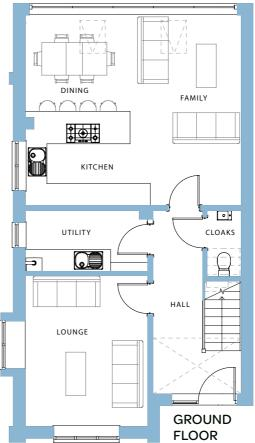
 $All \ sizes \ are \ approximate \ with \ maximum \ finished \ dimensions, see \ last \ page \ of \ floor plans \ for \ full \ disclaimer.$

The Fielden

2 BED HOME

The Fielden is a 1302 sqft two-bedroom home, featuring a master bedroom with en-suite and dressing area, a second double bedroom and family bathroom. The ground floor has a living room, utility room, WC, and open plan kitchen/dining/family room with bi-fold doors leading to the garden.





DRESSING BEDROOM 1 BEDROOM 2 FIRST FLOOR

FLOOR PLANS

GROUND FLOOR

Lounge	11′1″ x 13′6″	3.4m x 4.2m
Kitchen/Dining/Family	19'6" x 17'3"	6.0m x 5.3n
Utility	11′1″ x 5′5″	$3.4 \text{m} \times 1.7 \text{m}$

FIRST FLOOR

Bedroom 1	10′9″ x 11′1″	3.3m x 3.4m
Dressing	8′3″ x 5′8″	2.5m x 1.8m
Bedroom 2	11′1″ x 11′8″	$3.4m \times 3.6m$

TOTAL AREA

1302 Sqft / 121m2

These floorplans and computer generated images are indicative only and depict the Fielden housetype. Some plots are a handed version of this housetype.

All sizes are approximate with maximum finished dimensions, see last page of floorplans for full disclaimer.

20.



SPECIFICATION

Every home will benefit from our platinum specification

KITCHENS

Each home features German-engineered Häcker kitchens with a choice of colours and finishes, and benefits from quartz worktops. Integrated NEFF appliances include a slide and hide oven with combi microwave, induction hob and extractor, wine cooler, fridge freezer and dishwasher.

A choice of porcelain floor tile options is available from Porcelanosa to feature across your kitchen/ living/ dining areas.*

BATHROOMS & EN SUITES

Bathrooms feature ceramic sanitaryware, double panel bath screens, chrome taps and showers, and full height tiles throughout. A choice of large format porcelain floor and wall tiles are available from Porcelanosa.*

Our platinum specification also provides a vanity unit and mirror in the main bathroom, along with a bathroom accessories pack including a wall-mounted toilet paper holder and toilet brush holder.

*Speak to a sales adviser for details on our range of packages and upgrade options. Choices available dependent on current build stage.



ENVIRONMENTAL DETAILS

Heating and hot water can be controlled remotely from your Smart phone through an award-winning Hive Thermostat and midfloor insulation has been installed for enhanced energy-efficiency and sound proofing.


FINISHES & FEATURES

Internally, homes benefit from Oak veneered doors with stylish handles throughout, media plates in lounges, TV points to all bedrooms, and brushed chrome plug sockets and light switches throughout.


EXTERNAL DETAIL

Your home will feature contemporary red brickwork, oak shade cladding, complimentary colour roof tiles, anthracite windows and Electric Vehicle charging points in detached double garages*.

These particulars should be treated as general guidance and for illustrative purposes only and should not be relied upon as statements or representations of fact.



^{*}Plot specific.



BUILDING EXCELLENCE

Established in 2016, Brampton Valley Homes is a specialist builder of small developments in idyllic countryside locations with great links to cities.

Making kitchens and bathrooms the focal point, we're dedicated to delivering your unique living space to uncompromising standards of design and build. We do things differently with a high-quality specification that you'll notice the moment you walk through the door together with a choice of finishing touches.

Good customer service is important to us and we aim to make the customer journey as enjoyable as possible, from the moment you enquire to after-sales and beyond.

WARRANTY

Your home is also protected by a NHBC 10-year warranty offering you peace of mind.



Customer Journey

Of course, our commitment to building quality homes doesn't end the moment your house is built. Our customer care department is on hand from the moment you move in to deal with any after sales queries.



www.consumercode.co.u

Home demonstrations are carried out virtually and will involve explaining how the property was constructed, how appliances and systems work and important points to note about living in a newly built property.



Great Doddington Earls Barton Ecton Wollaston Cogenhoe Castle Ashby Bozeat Radwell Yardley Hastings Harrold Chellington Milton E Turvey Olney Bromham Eakley Emberton Tyringham Newport Pagnell Gossard's Green Caldecote Cranfield Stantonbury Marston Moretaine Milton Keynes Kingston

STAYING CONNECTED

JESSE GREEN, OFF THE GLEBE, LAVENDON MK464HY

Lavendon to Milton Keynes 25 minutes by car Lavendon to London 1 hour 30 minutes by car

The information in this document is indicative and is intended to act as a guide only as to the finished product. Accordingly, the finished product may vary from the information provided. Properties may vary significantly from that shown. These particulars should not be relied upon as statements of fact or representations and applicants must satisfy themselves by inspection or otherwise as to their correctness. This information does not constitute a contract or warranty. The dimensions given on plans are subject to minor variations and are not intended to be used for carpet sizes, appliance sizes or items of furniture. Applicants are advised to contact Furlong Heights to ascertain the availability of any particular property.



FURLONG HEIGHTS

LAVENDON

JESSE GREEN, OFF THE GLEBE, LAVENDON MK464HY

01933 830300

WELLINGBOROUGH@OSCAR-JAMES.COM

WWW.BRAMPTONVALLEYHOMES.CO.UK

