

KINGS LANGLEY ESTATES

SALES & LETTINGS

ARCHWAY HOUSE, 4 ORPHANAGE ROAD, WATFORD, WD17 1PG


SOLE AGENTS

WWW.KINGSLANGLEYESTATES.CO.UK



ESTATES

SALES & LETTINGS



ESTATES

SALES & LETTINGS

A gated development of ten apartments conveniently situated within walking distance to Watford Junction Station and the Town Centre.

This three story development has a rear park for 15 cars.

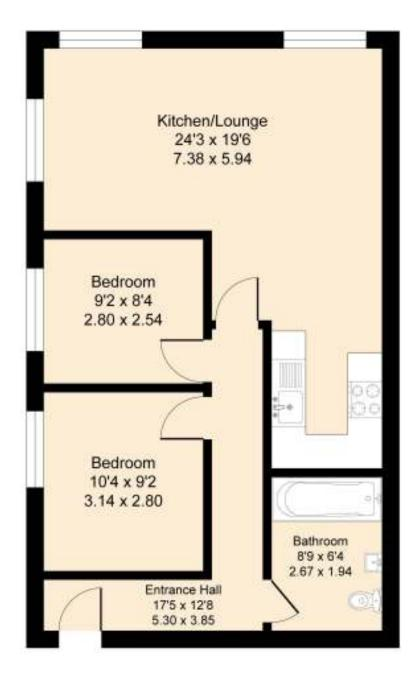
The apartments are currently rented on Assured Shorhold Tenanies and has the benefit of being Sold with the Freehold interest.

360 walk through tours of each apartment are available upon request.

For more information please contact

David Freeman on 01923 947373 or email david@kingslangleyestates.co.uk



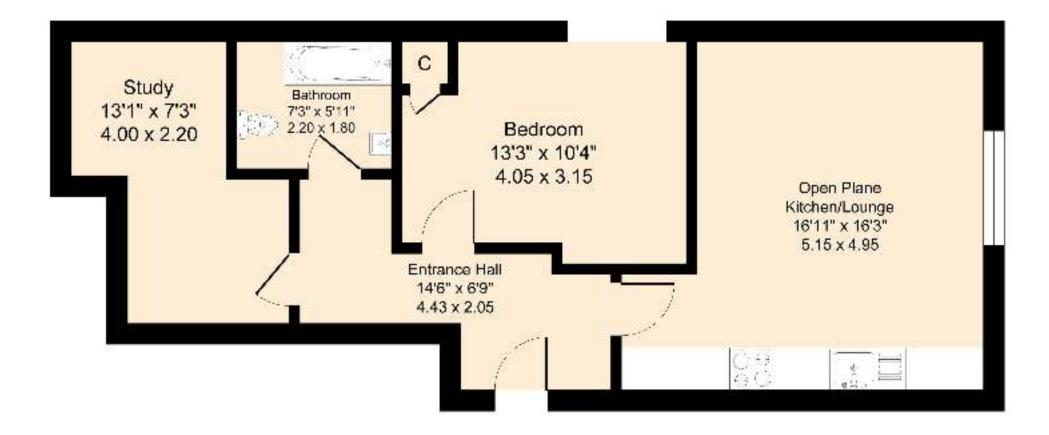


Approximate Floor Area 654.07 sq. ft (60.76 sq.m)

Flat 1 Archway

Approximate Gross Internal Area = 60.76 sq m /654.07 sq ft
Illustration for identification purposes only, measurements are approximate, not to scale



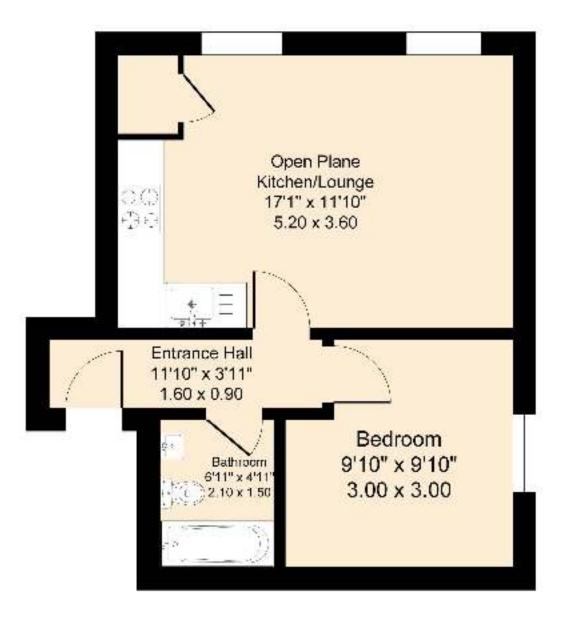


Approximate Floor Area 616.85 sq. ft (57.30 sq.m)

Flat 2 Archway

Approximate Gross Internal Area = 57.30 sq m /616.85 sq ft Illustration for identification purposes only, measurements are approximate, not to scale



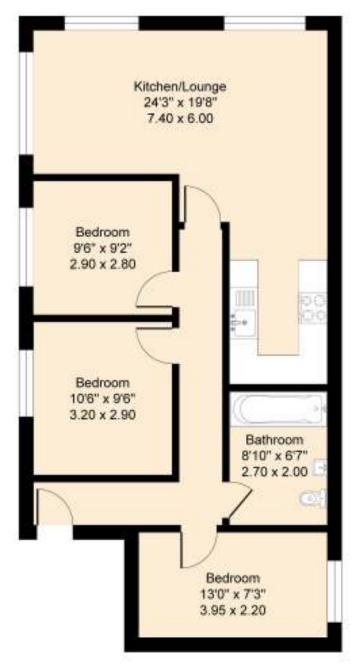


Approximate Floor Area 371.83 sq. ft (34.54 sq.m)

Flat 3 Archway

Approximate Gross Internal Area = 34.54 sq m /371.83 sq ft Illustration for identification purposes only, measurements are approximate, not to scale





First Floor Approximate Floor Area 71.38 sq. ft (6.631 sq.m)

Flat 4 Archway Homes

Approximate Gross Internal Area = 6.631 sq m /71.38 sq ft
Illustration for identification purposes only, measurements are approximate, not to scale



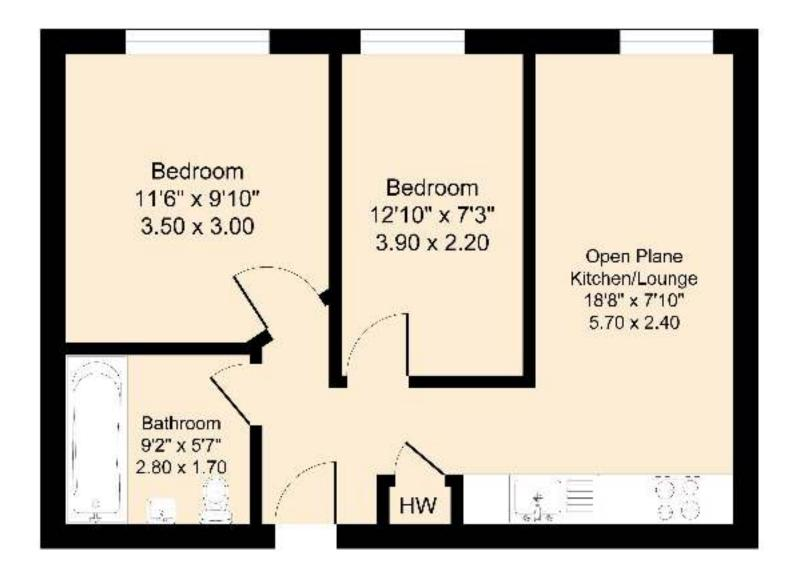


Approximate Floor Area 513.85 sq. ft (47.73 sq.m)

Flat 5 Archway

Approximate Gross Internal Area = 47.73 sq m /513.85 sq ft Illustration for identification purposes only, measurements are approximate, not to scale



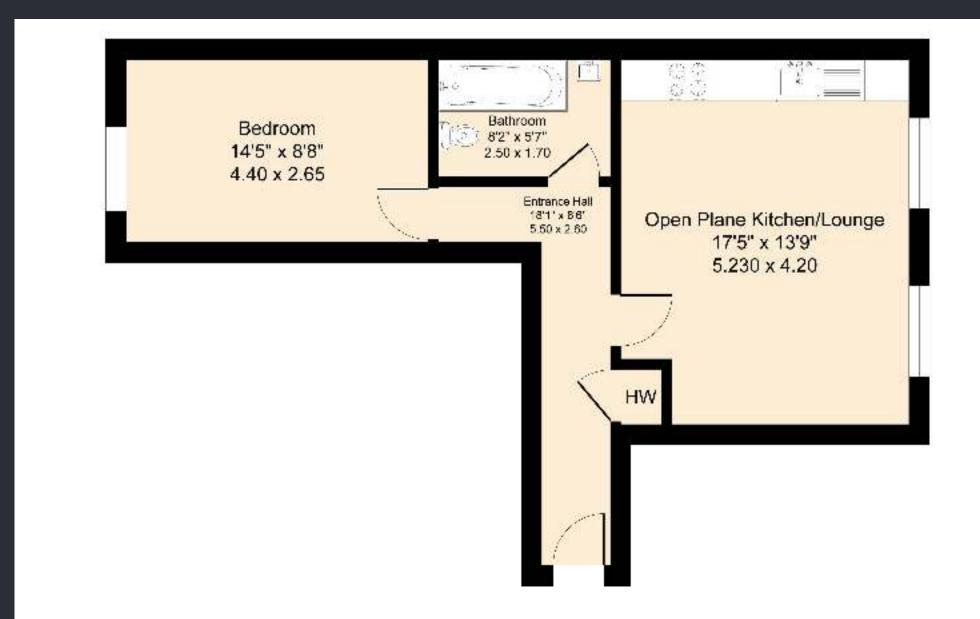


Approximate Floor Area 496.96 sq. ft (46.17 sq.m)

Flat 6 Archway

Approximate Gross Internal Area = 46.17 sq m /496.96 sq ft Illustration for identification purposes only, measurements are approximate, not to scale



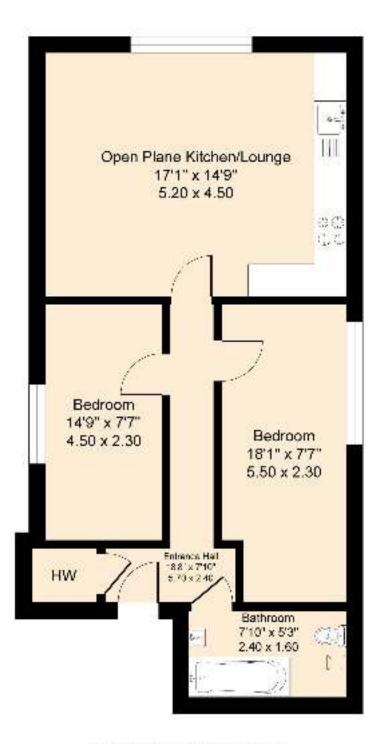


Approximate Floor Area 499.84 sq. ft (46.43 sq.m)

Flat 7 Archway

Approximate Gross Internal Area = 46.43 sq m /499.84 sq ft Illustration for identification purposes only, measurements are approximate, not to scale



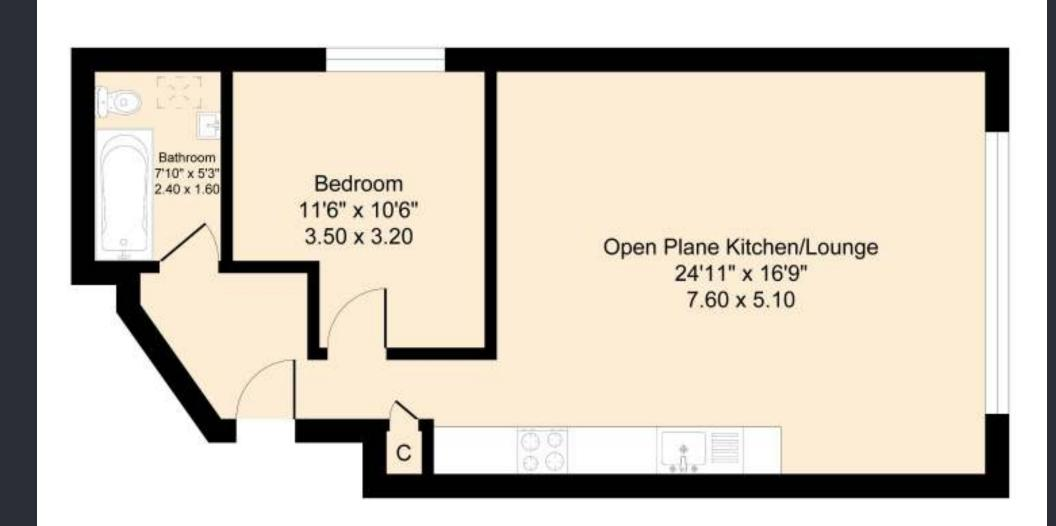


Approximate Floor Area 654.25 sq. ft (60.78 sq.m)

Flat 8 Archway

Approximate Gross Internal Area = 60.78 sq m /654.25 sq ft
Illustration for identification purposes only, measurements are approximate, not to scale



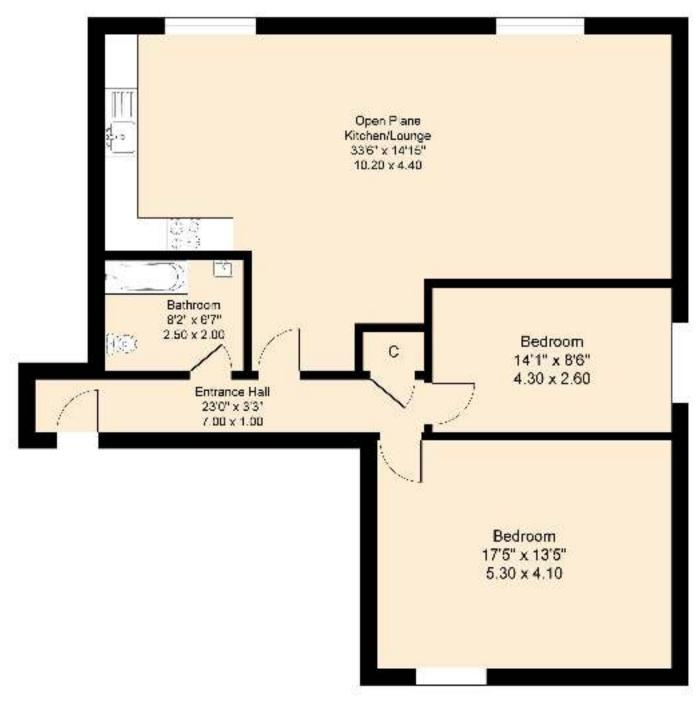


Approximate Floor Area 572.09 sq. ft (53.14 sq.m)

Flat 9 Archway

Approximate Gross Internal Area = 53.14 sq m /572.09 sq ft Illustration for identification purposes only, measurements are approximate, not to scale





Approximate Floor Area 1040.24 sq. ft (96.64 sq.m)

Flat 10 Archway

Approximate Gross Internal Area = 96.64 sq m /1040.24 sq ft
Illustration for identification purposes only, measurements are approximate, not to scale



"My company was established in the Village in 2019. From the hard work & founding principles then - and both aspects have very much remained true to today - we quickly grew to become an award winning company in the local area. Our record in consistently handling the selling & Letting of properties brought to the market has been particularly impressive with a consistency demonstrable track record."

D Freeman

DAVID FREEMAN

DIRECTOR



KINGS LANGLEY
ESTATES





Kings House Business Centre, Home Park Estate, Station Road,
Kings Langley, WD4 8LZ
Tel: 01923 947373
kingslangleyestates.co.uk

