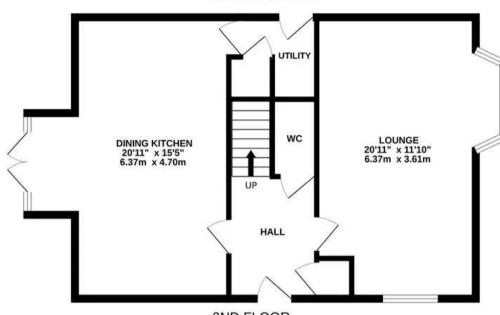


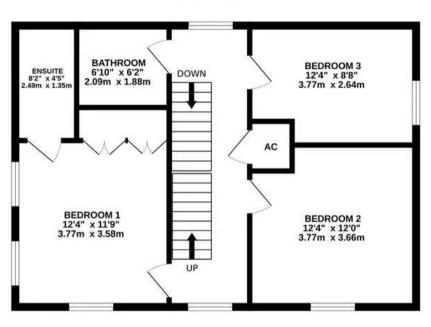
Church Drive, Hoylandswaine

Offers Over **£499,950**

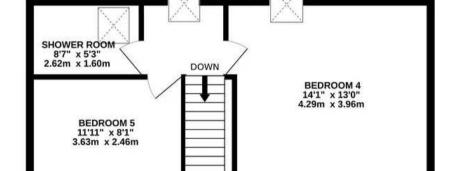
GROUND FLOOR

1ST FLOOR





2ND FLOOR



CHURCH DRIVE

Whilst every attempt has been made to ensure the accuracy of the floorplan contained here, measurements of doors, windows, rooms and any other items are approximate and no responsibility is taken for any error, omission or mis-statement. This plan is for illustrative purposes only and should be used as such by any prospective purchaser. The services, systems and appliances shown have not been tested and no guarantee as to their operability or efficiency can be given.

Made with Metropix ©2023



Church Drive

Hoylandswaine, Sheffield

A SUPERB FAMILY HOME OFFERING FIVE DOUBLE BEDROOMS LOCATED ON THIS POPULAR RESIDENTIAL DEVELOPMENT BY DAVID WILSON HOMES, IN THIS HIGHLY REGARDED SEMI RURAL VILLAGE. IDEALLY SITUATED CLOSE TO MAJOR TRANSPORT LINKS AND WITHIN AN EASE OF REACH TO PENISTONE'S MANY AMENITIES INCLUDING THE GRAMMAR SCHOOL, THIS MODERN FAMILY HOME OFFERS A SUPERB MIX OF QUALITY SPACIOUS **ACCOMMODATION IN A THREE STOREY** CONFIGURATION AS FOLLOWS; To the ground floor, entrance hall, downstairs W.C., spacious lounge, living/dining kitchen with integrated appliances and utility. To the first floor, there are three bedrooms including master with en-suite and house bathroom. To the second floor, there are two additional double bedrooms and shower room. Outside, the home has gardens to three sides, driveway, and a detached garage. The EPC rating is B-85 and the council tax band is F.









ENTRANCE

Entrance gained via composite and obscure glazed door with glazed panel over, which leads into the entrance hall

ENTRANCE HALL

With ceiling light, central heating radiator, tiled floor, staircase rising to the first floor and access to a storage cupboard. Here we gain entry to the following rooms.

DOWNSTAIRS W.C.

Comprising a two piece white suite in the form of close coupled W.C. and pedestal basin with chrome mixer tap over. There is ceiling light, extractor fan, central heating radiator and Karndean flooring.

LIVING/DINING KITCHEN

A fabulous open plan space, incorporating the kitchen, dining area and living space. The kitchen itself has a range of wall and base units in a high gloss cream with contrasting solid worktops with matching upstand. There are integrated appliances in the form of AEG electric oven and grill, six burner AEG gas hob with chimney style extractor fan over, integrated dishwasher, integrated fridge freezer and a stainless steel sink with mixer tap over. The room has a high degree of natural light via a bay window to the side, with full length glass and twin French doors giving access to the garden. There is also a uPVC double glazed window to the front. Light is supplemented by two ceiling lights, one over each of the living and dining spaces and inset ceiling spotlights over the kitchen area, with further under cupboard lighting. There are three central heating radiators and continuation of the tiled floor from the entrance hall. with breakfast bar peninsula providing further seating space.









UTILITY

A door from the kitchen opens through to the utility. With continuation of the tiled floor, the utility has a range of wall and base units in a high gloss cream with laminate worktops, matching upstand and stainless steel sink with chrome mixer tap over. There is plumbing for a washing machine, space for a tumble dryer, central heating radiator, extractor fan and here we also find the Ideal Logic combination boiler. There is a further storage cupboard and composite and obscure glazed door giving access to the side of the home.

LOUNGE

An excellently proportioned principal reception space, with uPVC double glazed windows to the front and bay window to the side. There are two ceiling lights and two central heating radiators.

FIRST FLOOR LANDING

From the entrance hall the staircase rises to the first floor landing, with spindle balustrade, two ceiling lights, two central heating radiators and uPVC double glazed windows to the front and rear. There is access to an airing cupboard which houses the hot water tank and here we gain entry to the following rooms.

BEDROOM ONE

A fabulous master suite with built in wardrobe, ceiling light, central heating radiator, uPVC double glazed window to the front and two uPVC double glazed windows to the side.


EN-SUITE SHOWER ROOM

Comprising a three piece white suite in the form of close coupled W.C., pedestal basin with chrome mixer tap over and shower enclosure with mains fed chrome mixer shower within. There is ceiling light, extractor fan, part tiling to the walls, shaver socket, towel rail/radiator and obscure uPVC double glazed window to the side.













BEDROOM TWO

A further front facing double bedroom, with ceiling light, central heating radiator and uPVC double glazed window to the front.

BEDROOM THREE

A further double bedroom, with ceiling light, central heating radiator and uPVC double glazed window to the side.

HOUSE BATHROOM

Comprising a three piece white suite in the form of close coupled W.C., pedestal basin with chrome mixer tap over and bath with chrome mixer tap and mains fed chrome mixer shower over, with glazed shower screen. There is ceiling light, extractor fan, part tiling to the walls and chrome towel rail/radiator.

SECOND FLOOR LANDING


From the first floor landing, staircase rises to the second floor landing. With ceiling light, sky light to the rear and central heating radiator. There is ample room for a desk, which could be used as a home office area as it is currently used by the vendors.

BEDROOM FOUR

A fabulously proportioned double bedroom, offering a high degree of versatility and is currently used as a second lounge area. There is ceiling light, built in wardrobes, two central heating radiators, uPVC double glazed window to the front enjoying views over the neighbouring properties and further skylight to the rear.

BEDROOM FIVE

A further double bedroom, with ceiling light, central heating radiator, uPVC double glazed window to the front and access to the loft via a hatch.









SHOWER ROOM

Comprising a three piece white suite in the form of close coupled W.C., pedestal basin with chrome mixer tap over and shower enclosure with mains fed chrome mixer shower within. There is ceiling light, extractor fan, part tiling to the walls, chrome towel rail/radiator and sky light to the rear.

OUTSIDE

To the front of the home, there is a lawned space with flower beds. With the home enjoying a corner plot this continues down to the side of the property onto Church Lane, where we have access to a tarmacked driveway providing off street parking for approximately three vehicles which then leads to the detached single garage. The garage is accessed via an up and over door and offers off street parking and sits under a pitched roof offering further eaves storage.







ADDITIONAL INFORMATION:

The EPC rating is a B-85 and the Council Tax band is a F.

VIEWING:

For an appointment to view, please contact the Penistone office on 01226 762400.

BOUNDARY OWNERSHIP

The boundary ownerships and tenure of the property have not been checked on the title deeds for any discrepancies or rights of way if any (This is a standard statement on all our brochures due to the Property Misdescription's Act)

COPYRIGHT

Unauthorised reproduction prohibited.

FREE VALUATIONS

If you are thinking of a move then take advantage of our FREE valuation service, telephone our nearest office for a prompt and efficient service.

CONSUMER PROTECTION FROM UNFAIR TRADING REGULATIONS 2008

Simon Blyth for themselves and for the vendors or lessors of this property, whose agent they are, have made every effort to ensure the details given have been prepared in accordance with the above act and to the best of our knowledge give a fair and reasonable representation of the property. Please note.

- 1. There is a six-inch measurement tolerance or metric equivalent and the measurements given should not be entirely relied upon and purchasers must make their own measurements if ordering carpets, curtains or other equipment.
- 2. None of the main services, i.e., gas, water, electricity, drainage, or central heating system (if any) have been tested in any way whatsoever. This also includes appliances which are to be left in situ by the vendors.

PURCHASERS MUST SATISFY THEMSELVES AS TO THE CONDITION AND EFFECTIVENESS OF ANY SUCH APPLIANCES OR SERVICES

FLOOR PLANS NOT TO SCALE - FOR IDENTIFICATION PURPOSES ONLY

MAILING LIST

Keep up to date with all our new properties. Let us know your price range, the area and type of home you require by registering on our mailing list.

MORTGAGE ADVICE

Simon Blyth Estate Agents understand that getting appropriate mortgage advice is a crucial part of the home buying process. Finding a suitable mortgage has always been something of a daunting experience which is why we would like to introduce you to our independent mortgage advisors. They provide tailored mortgage solutions through a wealth of experience in the mortgage and property market and offer access to the full unrestricted range of products available.

Our advisors are dedicated to providing ongoing guidance and advice throughout the entire house purchase process, keeping you, your estate agent and solicitor involved with continual updates on the progress. Once in your new home they will be available for ongoing support to build a long-term relationship for your future mortgage planning. Your home may be repossessed if you do not keep up repayments on your mortgage.

For friendly expert advice on your mortgage requirements, or to discuss the potential of making your ideas a reality, then please call in or phone for a chat.

OFFICE OPENING TIMES

7 DAYS A WEEK

Monday to Friday - 8:45am to 5:30pm

Saturday - 9am to 2pm

Sunday - 11am to 1pm



Simon Blyth Estate Agents

Simon Blyth Estate Agents, Regent Court St. Marys Street - S36 6DT

01226 762400

penistone@simonblyth.co.uk

www.simonblyth.co.uk/

Wakefield	Huddersfield	Holmfirth	Kirkburton	Penistone	Sheffield	Barnsley	Pontefract	Leeds	Halifax
01924	01484	01484	01484	01226	01143 216	01226	01977	0113	01422
361631	651878	689689	603399	762400	590	731730	800259	4689331	417000