

# TEMPLE CIRCUS

BRISTOL | BS1 6HG

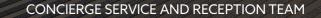
48,500 SQ FT OF FLEXIBLE WORKSPACE IN BRISTOL'S TEMPLE QUARTER

## WELCOMING

DESIGNED TO IMPRESS, THE NEW DOUBLE HEIGHT RECEPTION AND BUSINESS LOUNGE CREATE AN OUTSTANDING ENTRANCE.









### SCHEDULE OF AREAS

	SQ FT	SQ M
FOURTH	14,179	1,317.3
THIRD	14,179	1,317.3
SECOND	14,179	1,317.3
PART GROUND	6,015	558.8
TOTAL	48,552	4,510.7

THE SPACE PLANS ILLUSTRATED PROVIDE FIXED WORKSTATIONS, HOT DESKING, AND COLLABORATION AREAS. EMPLOYEE WELLBEING IS PRIORITISED WITH DESIGNATED SPACES FOR RELAXATION, INDIVIDUAL FOCUS AND INFORMAL GATHERINGS.

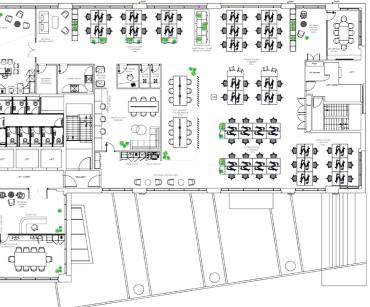
HIGH DENSITY - FULL DEMISE	
Workstations (1400mm wide)	130
Reception	1
Hot Desking Spaces	2
Teapoint / Breakout Areas	1
Collaboration / Brainstorm Areas	7
Focus Spaces	7
Meeting rooms/pods	6
Tea Stations	2
Wellness Areas	1

LOW DENSITY - SPLIT DEMISE A	
Workstations (1400mm wide)	64
Reception	1
Hot Desking Spaces	2
Teapoint / Breakout Areas	1
Collaboration / Brainstorm Areas	5
Focus Spaces	3
Meeting rooms/pods	5
Tea Stations	1
Wellness Areas	1

38
2
1
5
3
4
1
1

IIGH DENSITY FULL DEMISE 14,179 sq ft	







### **SPECIFICATION**



**CO2** 

NET ZERO CARBON 2030 PATHWAY



BREEAM

TARGETING BREEAM IN USE VERY GOOD

Very Good

IN USE

80 LOCKERS





EXPOSED SERVICES

9 SHOWERS







**163 BIKE SPACES** 



LED LIGHTING

### FRESH AIR HANDLING







### EFFICIENT VRF HEATING AND COOLING DESIGNED ON 1:8 SQ M



SECURE BASEMENT PARKING RATIO 1:3,065 SQ FT



RAISED ACCESS FLOOR UP TO 100MM





80 KEYPAD SECURITY LOCKERS

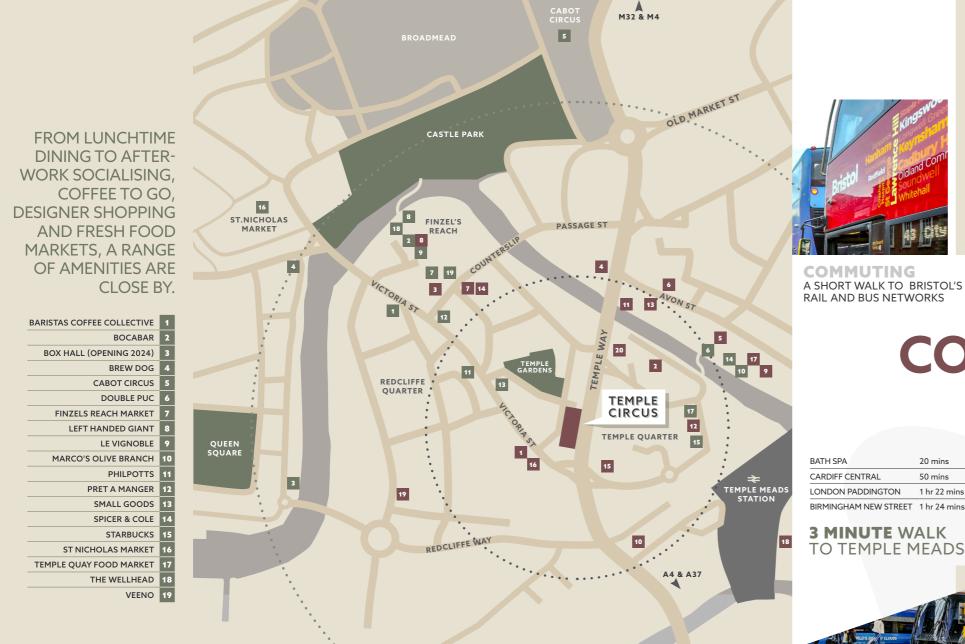
**163 SECURE** CYCLE SPACES



### REFRESHING

CYCLING, RUNNING OR WALKING? HOWEVER YOU ARRIVE AT TEMPLE CIRCUS, EXCELLENT FACILITIES PROVIDE EVERYTHING YOU NEED TO KICK START YOUR DAY





FINANCIAL INSTITUTIONS, **PROFESSIONAL ORGANISATIONS** AND GOVERNMENT DEPARTMENTS HAVE ALL SETTLED IN THE TEMPLE QUARTER DISTRICT.

1	ARUP	8	CHANNEL 4	15	ovo
2	BANK OF IRELAND	9	ENGINE SHED	16	PAYMENTSENSE
3	BBC STUDIOS	10	HMRC	17	PWC
4	BT	11	MCCANN	18	UNIVERSITY OF BRISTOL
5	BURGES SALMON	12	MICHAEL PAGE	19	WECA
6	CANADA LIFE	13	NATWEST	20	WOMBLE BOND DICKINSON
7	DELOITTE	14	OSBORNE CLARKE		

CONNECTING

CYCLING EASY ACCESS TO BRISTOL'S EXTENSIVE CYCLE ROUTES

BATH SPA	20 mins				
CARDIFF CENTRAL	50 mins				
LONDON PADDINGTON	1 hr 22 mins				
BIRMINGHAM NEW STREET	1 hr 24 mins				
3 MINUTE WALK					

	A A A A A A A A A A A A A A A A A A A
	CAN STORE
RLD'S BIC/ T CLOUDS	
GWE	
	A A A A A A A A A A A A A A A A A A A
	and the second of the second sec
	11127-



#### SOCIALISING A VARIETY OF CAFÉS

COFFEE SHOPS AND BARS WITHIN A FEW MINUTES WALK

DINING YOU WILL NEVER BE SHORT OF A PLACE TO STOP AND FILL UP ON WHOLESOME, LOCALLY-SOURCED FOOD










WELLBEING A POCKET OF GREEN SPACE ON YOUR DOORSTEP, PERFECT FOR A CALMING BREAK





### SPACIOUS OPEN PLAN FLOORS PROVIDE LAYOUT FLEXIBILITY TO CREATE THE PERFECT WORK SPACE FOR COLLABORATING.



#### LEASE

NEW EFFECITIVELY FULL REPAIRING AND INSURING LEASES BY WAY OF A SERVICE CHARGE ARE AVAILABLE DIRECT FROM THE LANDLORD

#### **RENT** UPON APPLICATION

**EPC** - B

### www.templecircusbristol.co.uk

For further information, please contact the joint agents



Andy Heath andy.heath@cs-re.co.uk 07796 693661

Richard Ford richard.ford@cs-re.co.uk 07940 540395



Hannah Waterhouse hannah.waterhouse@jll.com 07855 414570

lan Wills lan.wills@jll.com 07989 399070

IMPORTANT NOTICE: These particulars are intended only as a guide and must not be relied upon as a statement of fact. They are not intended to constitute any part of an offer or contract and all plans, floor area and diagrams should be treated strictly for guidance only and are not to scale. Designed and produced by Sprague Gibbons Ltd | 0117 956 6777. May 2024.