

Entrance Porch- Door to front. Carpet flooring. Stairs with fitted stairlift rising to entrance hall.

Entrance Hall- Large walk in storage cupboard & airing cupboard. Loft access. Coving. Carpet flooring. Electric radiator.

Lounge/Diner - 5.97m x 3.33m (19'7" x 10'11")- Double aspect room with double glazed window to front and bay window to side. Electric fireplace with tiled surround. Coving. Carpet flooring. Electric radiator. Telephone point and TV point.

Kitchen - 3.15m x 2.46m (10'4" x 8'1")- Double glazed window to rear. Partially tiled walls and vinyl flooring. Wall mounted electric heater. Fully fitted with a range of wall and base units with space and plumbing for washing machine and fridge/freezer, and electric oven. Work surfaces with inset 4 burner electric hob with fitted extractor cooker hood and stainless steel sink and drainer unit.

Bedroom One - 3.86m x 2.82m (12'8" x 9'3")- Double glazed window to rear. Built in wardrobes. Carpet flooring. Radiator.

Bedroom Two - $3.4 \text{m} \times 2.82 \text{m}$ (11'2" \times 9'3")- Double glazed window to front. Built in wardrobes with mirrored doors. Carpet flooring. Radiator.

Bathroom- Double glazed opaque window to rear. Partially tiled walls and vinyl flooring. Chrome towel rail. Extractor fan. Modern suite compromising of bath with mixer taps and electric shower over with glazed screen, wash hand basin and W.C.

Church Bailey- Communal facilities include beautifully landscaped communal gardens, resident's lounge, guest room, laundry and hairdressing salon. There is also an activities and craft room displaying examples of residents' work.

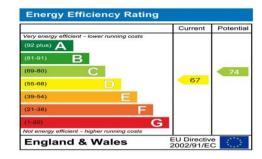
Parking- On site resident's parking.

Leasehold Information

Tenure-Leasehold

65 Years Remaining

Service Charge- £181 pcm which includes water charges and gardening.



Utilities

This property has the following utilities:

Water Mains

Drainage Mains

Gas None

Electricity Mains

Primary Heating Electric heating system

Solar Power None

To check broadband visit Openreach:

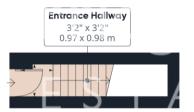
https://www.openreach.com/fibre-checker
To check mobile phone coverage, visit Ofcom:
https://checker.ofcom.org.uk/en-gb/mobile-coverage

We have prepared these property particulars & floor plans as a general guide. All measurements are approximate and into bays, alcoves and occasional window spaces where appropriate. Room sizes cannot be relied upon for carpets, flooring and furnishings. We have tried to ensure that these particulars are accurate but, to a large extent, we have to rely on what the vendor tells us about the property. You may need to carry out more investigations in the property than it is practical or reasonable for an estate agent to do when preparing sales particulars. For example, we have not carried out any kind of survey of the property to look for structural defects and would advise any homebuyer to obtain a surveyor's report before exchanging contracts. We have not checked whether any equipment in the property (such as central heating) is in working order and would advise homebuyers to check this. You should also instruct a solicitor to investigate all legal matters relating to the property (e.g. title, planning permission, etc) as these are specialist matters in which estate agents are not qualified. Your solicitor will also agree with the seller what items (e.g. carpets, curtains, etc) will be included in the sale.



01323 460617 info@surridgemison.com www.surridgemison.com 66 High Street, Westham, Pevensey, BN24 5LP Company Registration Number 14506438



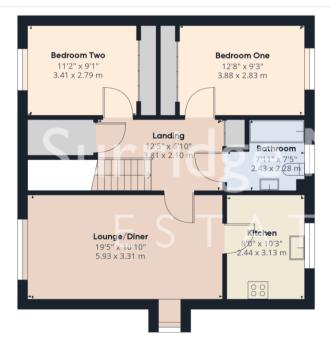


757.36 ft²

70.36 m²

Approximate total area⁽¹⁾

Floor 0



(1) Excluding balconies and terraces

While every attempt has been made to ensure accuracy, all measurements are approximate, not to scale. This floor plan is for illustrative purposes only.

GIRAFFE360

Floor 1









RESIDENT PARKING ONLY