Stoughton Park

Oadby

A collection of 2, 3, 4 and 5 bedroom homes





A reputation built on solid foundations

Bellway has been building exceptional quality new homes throughout the UK for over 75 years, creating outstanding properties in desirable locations.

During this time, Bellway has earned a strong reputation for high standards of design, build quality and customer service. From the location of the site, to the design of the home, to the materials selected, we ensure that our impeccable attention to detail is at the forefront of our build process.

We create developments which foster strong communities and integrate seamlessly with the local area. Each year, Bellway commits to supporting education initiatives, providing transport and highways improvements, healthcare facilities and preserving - as well as creating - open spaces for everyone to enjoy.

Our high standards are reflected in our dedication to customer service and we believe that the process of buying and owning a Bellway home is a pleasurable and straightforward one. Having the knowledge, support and advice from a committed Bellway team member will ensure your home-buying experience is seamless and rewarding, at every step of the way.



Bellway abides by the New Homes Quality Code, an independent industry code established to champion quality new homes and deliver better outcomes for consumers.









Over 75 years of housebuilding expertise and innovation distilled into our flagship range of new homes.

Artisan traditions sit at the heart of Bellway, who for more than 75 years have been constructing homes and building communities. This proud history provides us with a solid foundation from which to develop and grow; culminating in the launch of our Artisan Collection.

Timeless qualities, such as craftsmanship, attention to detail and excellence, are combined with contemporary construction techniques to create a new generation of properties suited to today's homebuyer. External design features reflect the local environments in which we build and a

refreshed and improved internal specification carefully marries design with practicality, meeting the aspirations of our valued customers and creating homes people want to live in.

The feedback from our customers across Great Britain has helped to develop the house styles within this new range, which embody our high standards of quality and sustainability, together with an unwavering belief in workmanship. Today's lifestyles demand exceptional new homes. The Artisan Collection delivers that and more, to become our hallmark of excellence and legacy for tomorrow.

Inspired by you. Crafted by Bellway.



Quality in every direction

Welcome to Stoughton Park, a new collection of 2, 3, 4 and 5 bedroom homes positioned in the town of Oadby, Leicestershire. The development is ideally situated for professionals commuting to Leicester just under five miles away, in addition to Northampton, Derby, Nottingham and Coventry. The range of larger homes available and the close proximity to well-regarded

schools widens its suitability to families, whilst first-time buyers will appreciate the low levels of maintenance throughout. Stoughton Park is close to a host of amenities catering to everyday life, including a post office, supermarket, pharmacy and florist, with family-friendly attractions and beautiful Leicestershire countryside right on the doorstep as well.





Leicestershire; culture and modern convenience



Stoughton Park is perfectly positioned to take advantage of everything Leicester and its surrounding areas have to offer. Dining opportunities are ample, from the wide choice of traditional pubs close to home to the broad range of eateries on offer in Leicester's city centre. It's home to a number of well-known chains, independent eateries and fine dining establishments offering cuisines including Italian, Indian, Lebanese, Greek, Portuguese and Chinese.

Retail opportunities in the city centre are vast. Highcross and Haymarket shopping centres are both home to a range of high-street names and designer brands, whilst various independent boutiques and food producers can be found at the charming St Martin's Square.

Leicester and its neighbouring towns and villages are home to an array of family attractions, such as the National Space Centre approximately 20 minutes away by car, a state-of-the-art exhibit showcasing the world of space travel.

Those who lead active lifestyles can find a range of facilities at Evington Leisure Centre just a 10-minute drive away, including a gym and a sports hall, as well as two swimming pools and a range of group fitness classes. Meanwhile avid golfers will feel right at home at Glen Gorse Golf Club just a 12-minute drive away, offering a beautiful 18-hole parkland course and a clubhouse serving refreshments.


Families can find a range of schools just on their doorstep, with Woodland Grange, St Cuthberts and Launde primary schools all within just a 12-minute drive of home. Gartree (for ages 10-14) and Manor (for ages 11-16) high schools are both within a 15-minute drive, whilst The Beauchamp College (for ages 14-18) is around 12 minutes' drive.

Ideal for commuters and explorers alike, the development is just a 16-minute drive from Leicester Station, which provides services up and down the country to hubs including Nottingham, Birmingham New Street, Sheffield, Lincoln and London St Pancras.

Stoughton Park is ideally placed for travel to its surrounding areas. By road, Corby is around 35 minutes away whilst Coventry, Peterborough and Northampton can all be reached in under an hour.






















Make your new home as individual as you are

Additions

Every Bellway home comes with high quality fittings as standard, but to add that personal touch you can also choose to upgrade from our range of options, subject to build stage, to make sure your new home feels distinctly different.

Most important of all, because we recognise that you want your new home to reflect your personal taste from day one, we will make sure that all your Additions choices are expertly fitted and finished by the time you move in.





Customer Care



From the first day you visit one of our sales centres to the day you move in, we aim to provide a level of service and after-sales care that is second to none.

Each home is quality checked by our site managers and sales advisors, after which we invite our customers to a pre-occupation visit. These personalised visits provide a valuable opportunity for homeowners to understand the various running aspects of their new home. On the move-in day our site and sales personnel will be there to ensure that the move-in is achieved as smoothly as possible.

Providing high levels of customer care and building quality homes is our main priority. However, we are aware that errors do sometimes occur and where this happens it has always been our intention to minimise inconvenience and resolve any outstanding issues at the earliest opportunity.

In managing this process we have after sales support that is specifically tasked to respond to all customer enquiries.

We have a 24 hour emergency helpline and provide a comprehensive information pack that details the working aspects of a new home. A 10 year NHBC warranty provides further peace of mind.

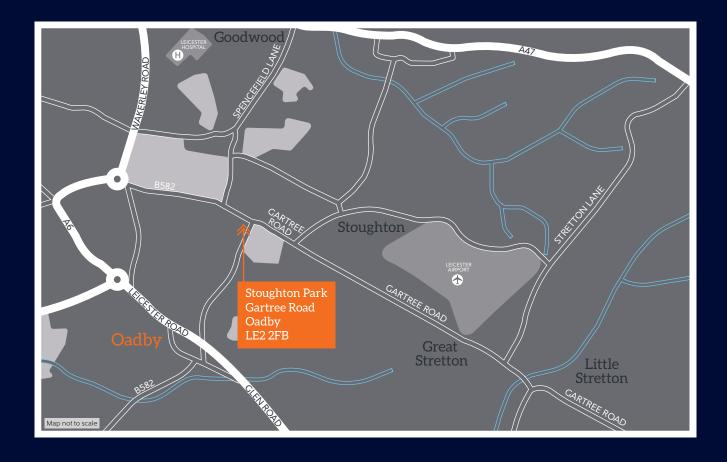
We are confident that our approach to building and selling new homes coupled with our Customer Care programme will provide you with many years of enjoyment in your new home.



Please note that while every effort has been taken to ensure the accuracy of the information provided within this brochure, particulars regarding local amenities and their proximity should be considered as general guidance only. Computer generated images are shown for illustrative purposes only. The identification of schools and other educational establishments is intended to demonstrate the relationship to the development only and does not represent a guarantee of eligibility or admission. Journey times are representative of journeys made by car unless stated otherwise and may vary according to travel conditions and time of day. Sources: Google, The AA, National Rail and, where relevant, Transport for London.

The particulars in this brochure are for illustration only. We operate a policy of continuous improvement and individual features such as kitchen and bathroom layouts, doors, windows, garages and elevational treatments may vary from time to time. Consequently these particulars should be treated as general guidance only and do not constitute a contract, part of a contract or a warranty.

How to find us



Bellway Homes Limited (East Midlands Division) 3 Romulus Court Meridian East Meridian Business Park Braunstone Town Leicester LE19 1YG

Telephone: 0116 282 0408 Fax: 0116 282 0403 www.bellway.co.uk

