

Stayton Road

Sutton, SM1 2PS

This stunning house is a fantastic family home, set in a fabulous location, having been extended and sympathetically updated throughout during the current owners ownership.

Have you ever dreamed of living in a highly convenient road, on the doorstep of excellent amenities, open spaces, schools and transport links? It's just a short distance into Sutton, with you having outstanding schooling in close proximity. Buses and multiple train stations (including Morden tube) provide quick links into the City, so you'll have a choice of how to get into town quickly. Despite all of this, sitting in your large south-westerly facing garden, you'd be forgiven for thinking you were in the middle of nowhere - a tranquil space for you to enjoy a good book, catch some rays or even have friends over for a barbeque.

Within the home, you'll appreciate the abundance of features, space and charm, ideal for relaxing and entertaining alike, with everything being in a condition you can just move in and start to enjoy immediately. Inside, the layout of the ground floor currently offers a huge amount of versatility, with a gorgeous living/family room and a lovely modern kitchen/diner. This part of the house has been extended to be more generously proportioned than other properties of the same period, and you still have the opportunity to go the loft conversion route as some of the neighbors have in the future - subject to the relevant permissions.

Upstairs, there are 2 good-sized double bedrooms, making it a tough choice about which one to make your own, along with a sensible single room, perfect for one of the kids or even to set up a home office in. Finishing off this wonderful house internally is a high quality family bathroom serving all the rooms, however, due to the extension, there is now a brilliant utility & shower room on the ground floor serving this level. On the outside there is the bonus of a driveway providing off street parking to the front.

























GROUND FLOOR

Living/Family Room 23'3 x 15'6 maximum (7.09m x 4.72m maximum)

Kitchen/Diner 14'2 x 11'7 (4.32m x 3.53m)

Utility & Shower Room

FIRST FLOOR

Landing

Bedroom 12'6 x 9'10 maximum (3.81m x 3.00m maximum)

Bedroom 11'7 x 9'3 (3.53m x 2.82m)

Bedroom 6'7 x 5'5 (2.01m x 1.65m)

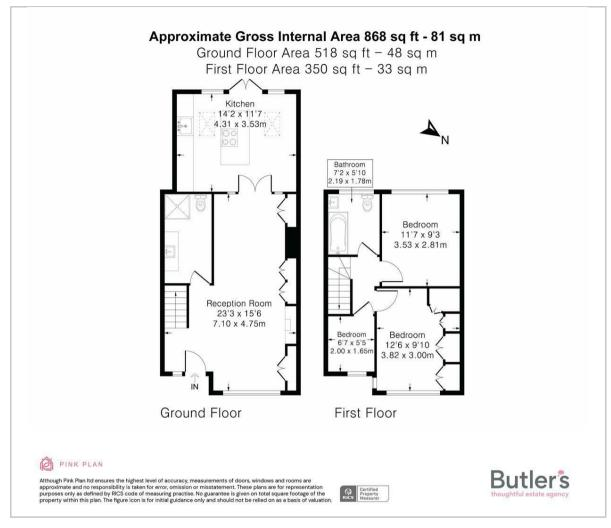
Family Bathroom 7'2 x 5'10 (2.18m x 1.78m)

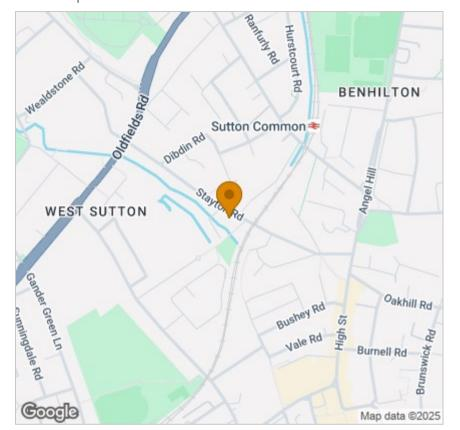
OUTSIDE

Dirveway

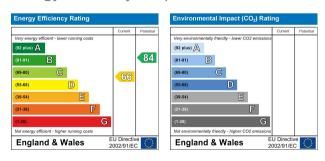
Rear Garden

Floor Plan Area Map





Energy Efficiency Graph



Viewing

Please contact our Butler's Sales Office on 020 39 170 160 if you wish to arrange a viewing appointment for this property or require further information.

These particulars, whilst believed to be accurate are set out as a general outline only for guidance and do not constitute any part of an offer or contract. Intending purchasers should not rely on them as statements of representation of fact, but must satisfy themselves by inspection or otherwise as to their accuracy. No person in this firms employment has the authority to make or give any representation or warranty in respect of the property.

18 Sutton Plaza, Sutton, Surrey, SM1 4FS

Tel: 020 39 170 160 Email: hello@butlershomes.co.uk butlershomes.co.uk