
# **For Sale**



**Unit 2** 35 Shore Road, London, E9 7FL

# Long Leasehold For Sale, New Build Office in London Fields Area.

# **2,054 sq ft** (190.82 sq m)

- Self-contained
- Shell and Core
- 999 Year Leasehold Sale
- London Fields Area
- Good Transport Links

# Unit 2, 35 Shore Road, London, E9 7FL

#### Summary

Available Size	2,054 sq ft
Price	£815,000
Business Rates	Yet to be assessed
Service Charge	£2.50 per sq ft
VAT	Not applicable
Legal Fees	Each party to bear their own costs
EPC Rating	Upon Enquiry

#### Description

An exclusive new mixed-use development comprising 13 luxury apartments and 7 selfcontained E Class (office) commercial units in the popular London Fields neighbourhood of Hackney. Situated over the first, ground and lower ground floor, the units vary in sizes from 1033 Sqft to 2615 Sqft.

#### Location

Shore Road is located just off Well Street near its junction with Mare Street. London Fields Station is 6 minutes walk with trains to Liverpool Street taking 9 minutes, alternatively reached directly by bus within 30 minutes. Shoreditch is reached by bus in 20 minutes. The area hosts an abundance of independent eateries, and bars around Mare Street and the fashionable Broadway Market which is reached within 10 minutes walk.

#### Accommodation

The accommodation comprises of the following

Name	sq ft	sq m	Price	Service Charge
Ground - Unit 2	2,054	190.82	£815,000	£2.50 /sq ft
Total	2,054	190.82		

#### Terms

The units are available to purchase on a new 999 year leasehold. All terms and conditions by negotiation.







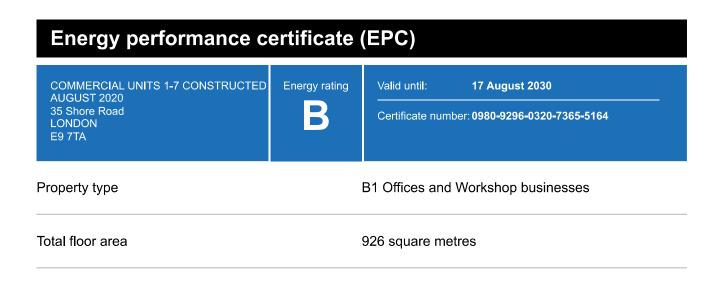
#### Viewing & Further Information



#### **George Sarantis** 020 7613 4044 | 0731 1077 549 george@fyfemcdade.com



Andrew Browne 020 7613 4044 andrew@fyfemcdade.com



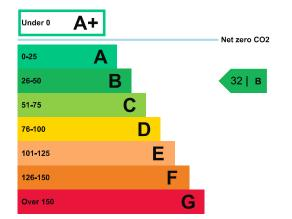
# Rules on letting this property

Properties can be let if they have an energy rating from A+ to E.

## Energy efficiency rating for this property

This property's current energy rating is B.

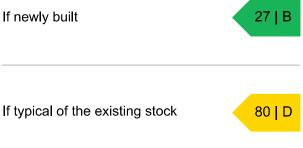
Properties are also given a score. The larger the number, the more carbon dioxide (CO2) your property is likely to emit.



### How this property compares to others

Properties similar to this one could have ratings:

If newly built



Properties are given a rating from A+ (most efficient) to G (least efficient).

# Breakdown of this property's energy performance

Main heating fuel	Grid Supplied Electricity
Building environment	Air Conditioning
Assessment level	4
Building emission rate (kgCO2/m2 per year)	24.15
Primary energy use (kWh/m2 per year)	143

# **Recommendation report**

Guidance on improving the energy performance of this property can be found in the <u>recommendation</u> <u>report (/energy-certificate/2976-4068-0902-1505-3695)</u>.

## Contacting the assessor and accreditation scheme

This EPC was created by a qualified energy assessor.

If you are unhappy about your property's energy assessment or certificate, you can complain to the assessor directly.

If you are still unhappy after contacting the assessor, you should contact the assessor's accreditation scheme.

Accreditation schemes are appointed by the government to ensure that assessors are qualified to carry out EPC assessments.

#### Assessor contact details

Assessor's name	
Telephone	
Email	

#### Accreditation scheme contact details

Accreditation scheme Assessor ID Telephone Email

#### **Assessment details**

Employer Employer address Assessor's declaration Date of assessment Date of certificate Steve McLean-C.Eng MSc MIMechE MIEE. 07881 811 728 steve.mclean@led-ltd.co.uk

CIBSE Certification Limited LCEA016918 020 8772 3649 epc@cibsecertification.org

LED - Low Energy Design Ltd 1 Blatchington Road, Hove, East Sussex, BN3 3YP The assessor is employed by the property owner. 17 August 2020 18 August 2020

