


Guide price £210,000

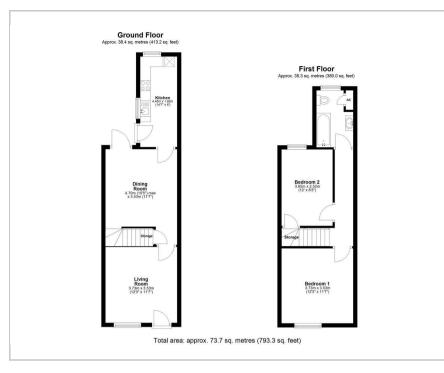








Floor Plan



Area Map



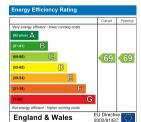
Key Features:

- Mid-Terrace
- 2 Double Bedrooms
- 2 Reception Rooms
- Immaculately Presented
- Characterful Features Throughout
- Scope for Extension / Loft Conversion (STP)
- Popular Village Location
- Private Rear Garden
- Fantastic Transport Links Nearby
- A Property Which Must Be Viewed!

Viewing:

Please contact our Team on 01509 426 106 if you wish to arrange a viewing appointment for this property or require further information.

Energy Efficiency Graph











These particulars, whilst believed to be accurate are set out as a general outline only for guidance and do not constitute any part of an offer or contract. Intending purchasers should not rely on them as statements of representation of fact, but must satisfy themselves by inspection or otherwise as to their accuracy. No person in this firms employment has the authority to make or give any representation or warranty in respect of the property.