HENORTHCLIFFE

186,700 sq ft 28 Tudor Street, EC4





BUILDING DETAILS LOCATION INTRODUCTION

POWERFUL CHARACTER

An innovative transformation of a listed industrial building. Combining heritage features with future-focused design, The Northcliffe offers c.186,700 sq ft Grade A workspace and new, expansive terraces totalling 9,800 sq ft.





Reception, lounge & library

diffe-

alles

- Carlos

-050

100 M

45550

and the

-

- CO.

-

1000

47.50

CEESO.



BRIFF



INTRODUCTION

BUILDING

DETAILS

LOCATION

ACCREDITATIONS CES SREDSCORE P TARGETING BREEAM OUTSTANDING **EPC B** FALLING C.9,800 SQ FT DSCORE PLANNER 275 150 1:8 **OCCUPANCY 3.62M** RAISED LIGHTING I FI) **ACCESS** RATIO **FLOOR TO** SMART **FLOORS** CONTROLS SOFFIT
















INDUSTRIAL PAST


Northcliffe House, once part of the Associated Newspaper group, was constructed in 1925 to serve as a state-of-the-art print and production facility for the Daily Mail newspaper. The building was significant for its efficient design, which combined all the necessary components of production under one roof.

The building's structure is comprised of a cast steel frame and almost fully glazed, utilising Crittall's minimalist W20 section galvanised steel windows. The Northcliffe today exposes the building structure to reflect its industrial past, conscientiously re-imagined with an abundance of functional areas and amenities.

INTRODUCTION

BUILDING

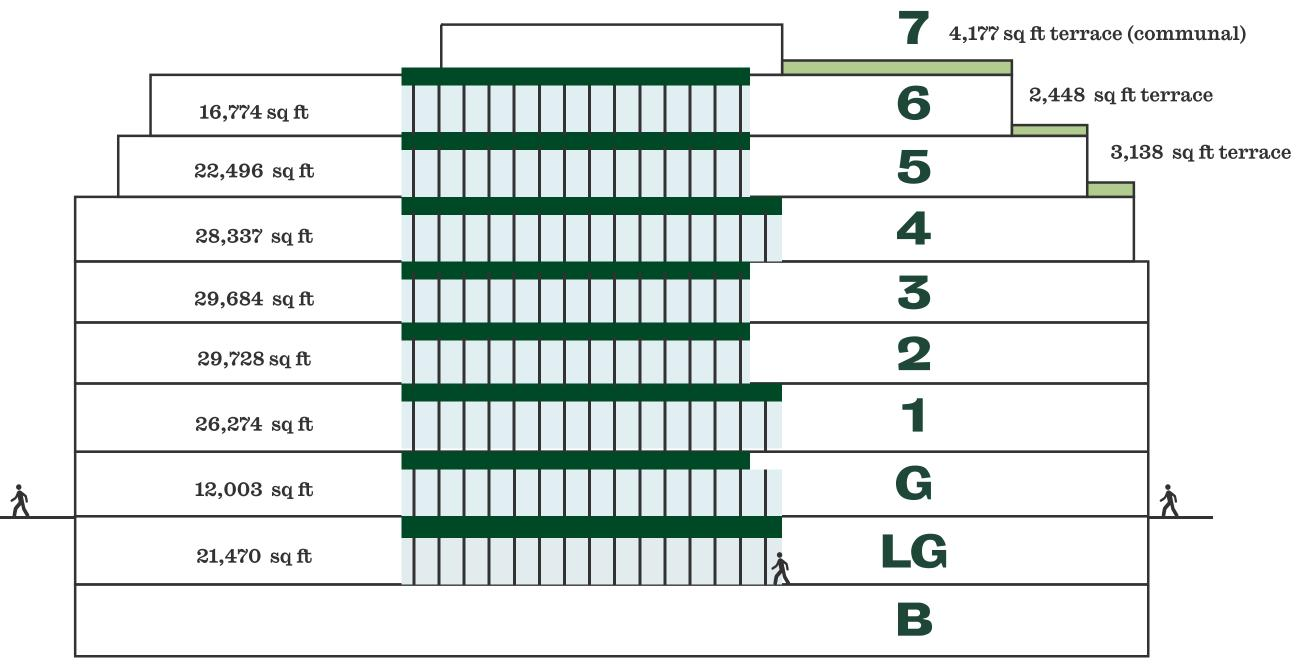
DETAILS








186,700 SQ FT





FOCUS KEGHAKGE

The Northcliffe is a building enriched with a variety of spaces and places. Advanced, versatile environments have been consciously curated to encourage a multitude of work-related and social activities.



FOCUS QUIET ROOM FOR FOCUSED WORK



RECHARGE


EXCEPTIONAL CHANGING FACILITIES TO REFRESH AND RECHARGE

INTRODUCTION


BUILDING

DETAILS

LOCATION



CONNECT LIGHT FILLED ATRIUM FOR COLLABORATIVE WORKING



CONNECT LIBRARY FOR WAITING AND BREAKOUT SESSIONS



RECHARGE

LANDSCAPED TERRACES & ROOFTOP GARDEN WITH PANORAMIC VIEWS









O1 BUILDING



ID ATEN;

The ground floor entrances have been designed with a 1920s influence, featuring geometric designs and a rich colour palette accented by gold and brass bronze details. The large reception lobby and lounge with feature diagonal timber ceiling rafts makes a striking arrival experience.





INTRODUCTION

BUILDING

DETAILS











1,400 sq ft self-contained reception (for dedicated tenant entrance)



Lift lobby







LANDSCAPED TERRACES

New, spacious terraces provide magnificent views over the London skyline. The communal rooftop garden on Level 7 has been designed to maximise outdoor activities, including an amphitheatre-style seating arrangement, along with integrated tables and chairs set amongst the generous gardens and green landscaping.



INTRODUCTION

BUILDING


DETAILS

LOCATION

THE NORTHCLIFFE 12







Sixth Floor terrace

INTRODUCTION LOCATION BUILDING DETAILS



Communal Seventh Floor rooftop








ADVANGED WORKSPAGES

Large, expansive floor plates are centred around a striking light-filled atrium to create animated, multi-layered workspaces. The CAT A design intentionally creates a connection with the building's industrial past with exposed soffits, steel columns, and steel beams. New extensions on Levels 5 and 6 feature a modular panelised window wall system with a grid pattern to deliberately and seamlessly complement the Grade II listed facade.

INTRODUCTION

BUILDING

DETAILS











LOCATION INTRODUCTION BUILDING DETAILS










FIFTH FLOOR





INTRODUCTION

BUILDING

DETAILS







DETAILS





INTRODUCTION

BUILDING

DETAILS

LOCATION

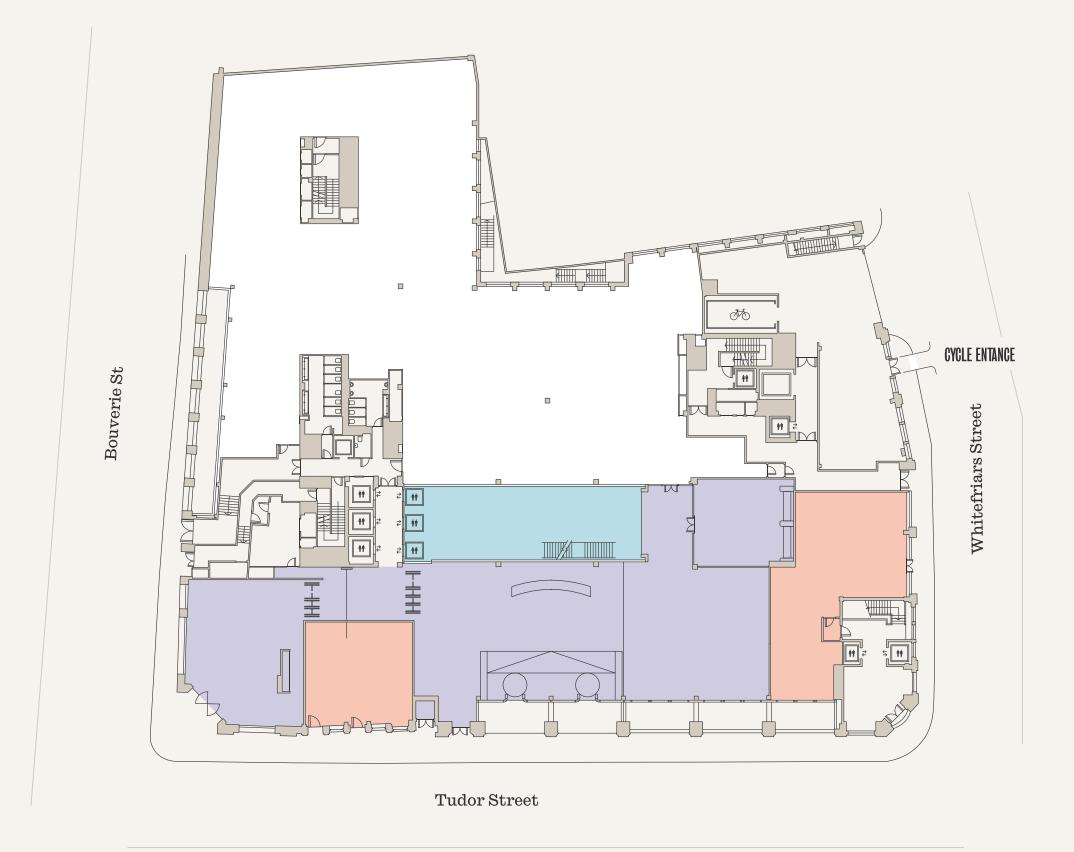
RF

Floor	Area (sq ft)	Terrace (sq ft)
Seventh		4,177
Sixth Floor	16,774	2,448
Fifth Floor	22,496	3,138
Fourth Floor	28,337	
Third Floor	29,684	
Second Floor	29,728	
First Floor	26,274	
Ground Floor	12,003	
Lower Ground Floor	21,470	
Total	186,765	9,763





GROUND FLOOR

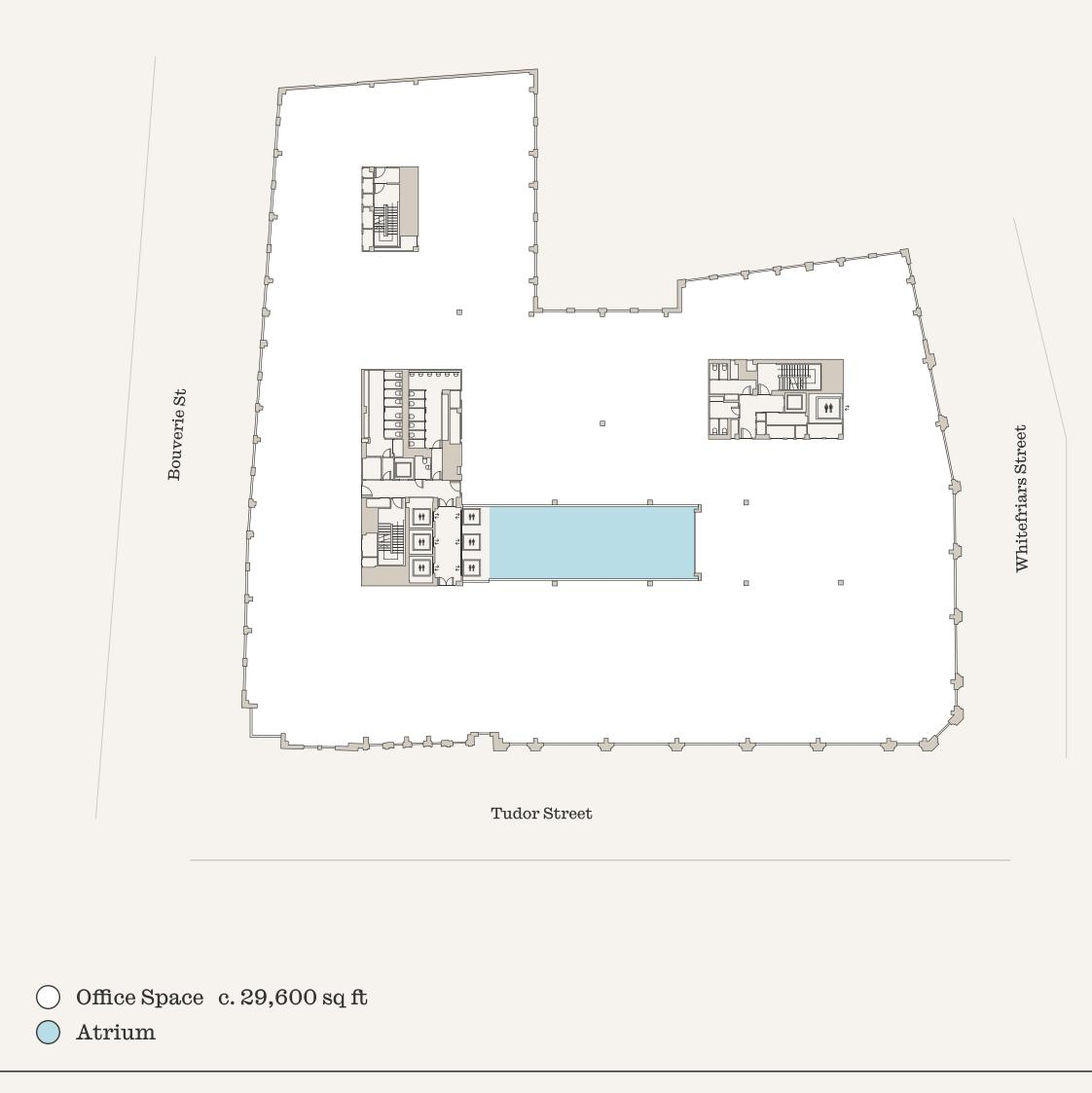


- Office Space 12,003 sq ft
- Reception, lounge & quiet room 6,793 sq ft
- O Café 3,091 sq ft
- O Atrium

LOCATION INTRODUCTION BUILDING DETAILS




TYPICAL FLOOR 1-4











DETAILS INTRODUCTION BUILDING







FIFTH FLOOR



Office Space 22,496 sq ft

O Terrace 3,138 sq ft

O Atrium

INTRODUCTION BUILDING DETAILS

LOCATION



SIXTH FLOOR



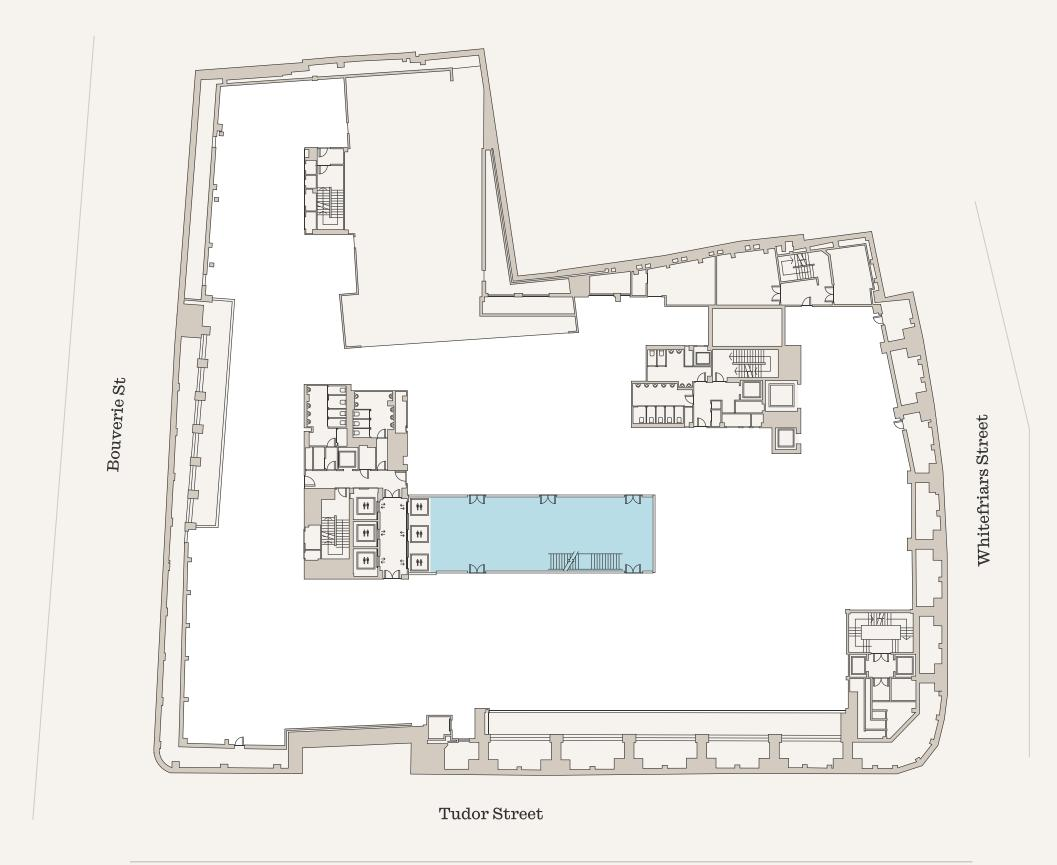








LOWER GROUND

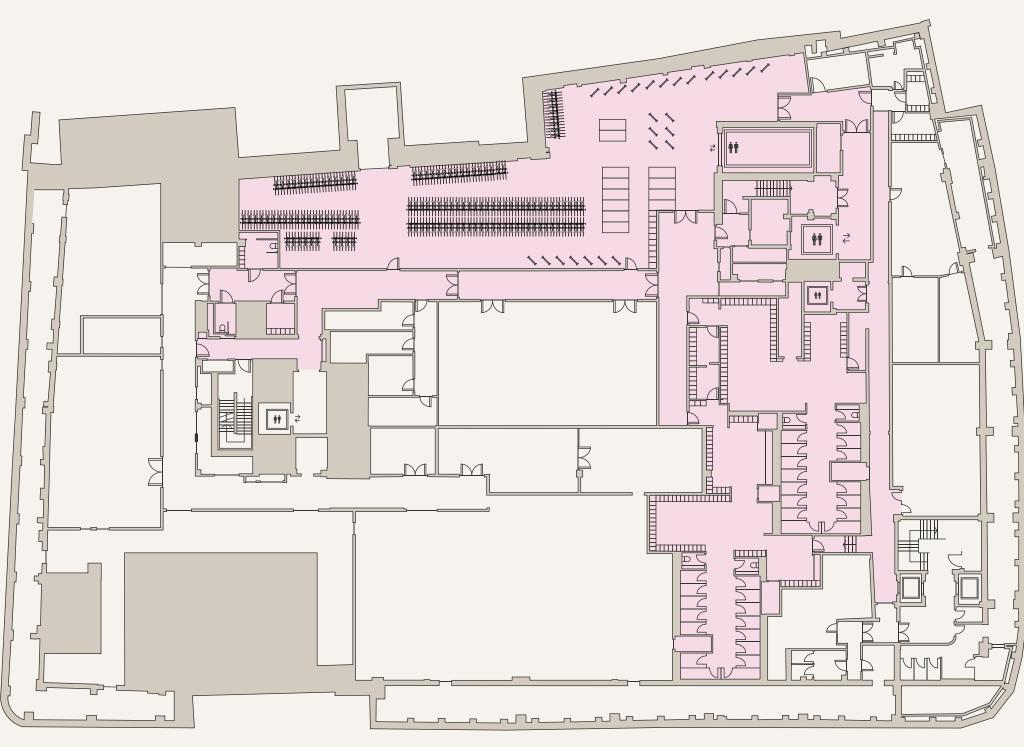


Office Space 21,470 sq ft

Atrium 1,450 sq ft

LOCATION INTRODUCTION BUILDING DETAILS

BASEMENT



End of trip facilities 6,200 sq ft











31 showers



Best-in-class commuter facilities

DETAILS









INTRODUCTION

BUILDING

DETAILS

LOCATION

SUSTAINABLE ACHEVENENTS

kgCO2/m2 RIBA target

kgCO2/m2 The Northcliffe 6 WHOLE LIFE-**CYCLE CARBON**

ASSESSMENT



EPC B







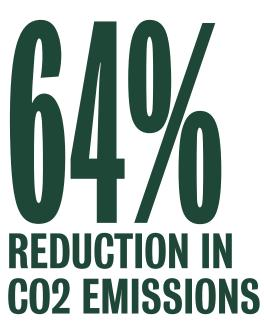


RENEWFD Н DUCED KE

The Northcliffe is a pioneering sustainable building; renewing a rich building heritage, recycling waste and reducing its carbon footprint.

OF SOLAR PANELS INSTALLED OUALITY MONITORING IN REAL TIME

And provision within the BMS for CO₂ sensors on all office floors.



From carbon in operation, compared to Part L baseline scheme.

INTRODUCTION

THE BUILDING

THE LOCATION

SUSTAINABILITY

DETAILS

POWERED FROM RENEWABLE **SOURCES**

Including PV panels and air source heat pumps.

BUILDING WATER CONSUMPTION

Over BRE baseline building water consumption.

SAVING IN GLOBAL WARMING POTENTIAL

Over the building's whole life, by retaining the existing frame, foundations and facade.

ENERGY MONITORING **SOFTWARE TO OPTIMISE EFFICIENCY**

OF OPERATIONAL BUILDING WASTE DIVERTED FROM LANDFILL

All non-hazardous waste has been recycled with zero to landfill.



In addition, timber is FSC Certified and the project was registered under the Considerate Constructor's Scheme.

THE NORTHCLIFFE 28







OB IDGATION










WHERE TAKES YOU

The Northcliffe is positioned in an area rich in culture and amenities. And it's all within a ten-minute walk. Surrounded by a plethora of iconic artisan coffee shops, and the scenic spots of Temple Gardens and the riverbank, this central location provides a haven for enjoying the finest culinary experiences, open spaces cultural fixes.





INTRODUCTION

BUILDING

DETAILS





LOCAL AMENITIES

WELLNESS

01	Temple Garden	$03\mathrm{mins}$
02	Victoria Embankment	$02\mathrm{mins}$
03	1 Rebel	08 mins
04	Surge gym	$03\mathrm{mins}$
05	Anytime Fitness	$05\mathrm{mins}$
06	Lincoln's Inn Fields	$10 \mathrm{mins}$

DINING

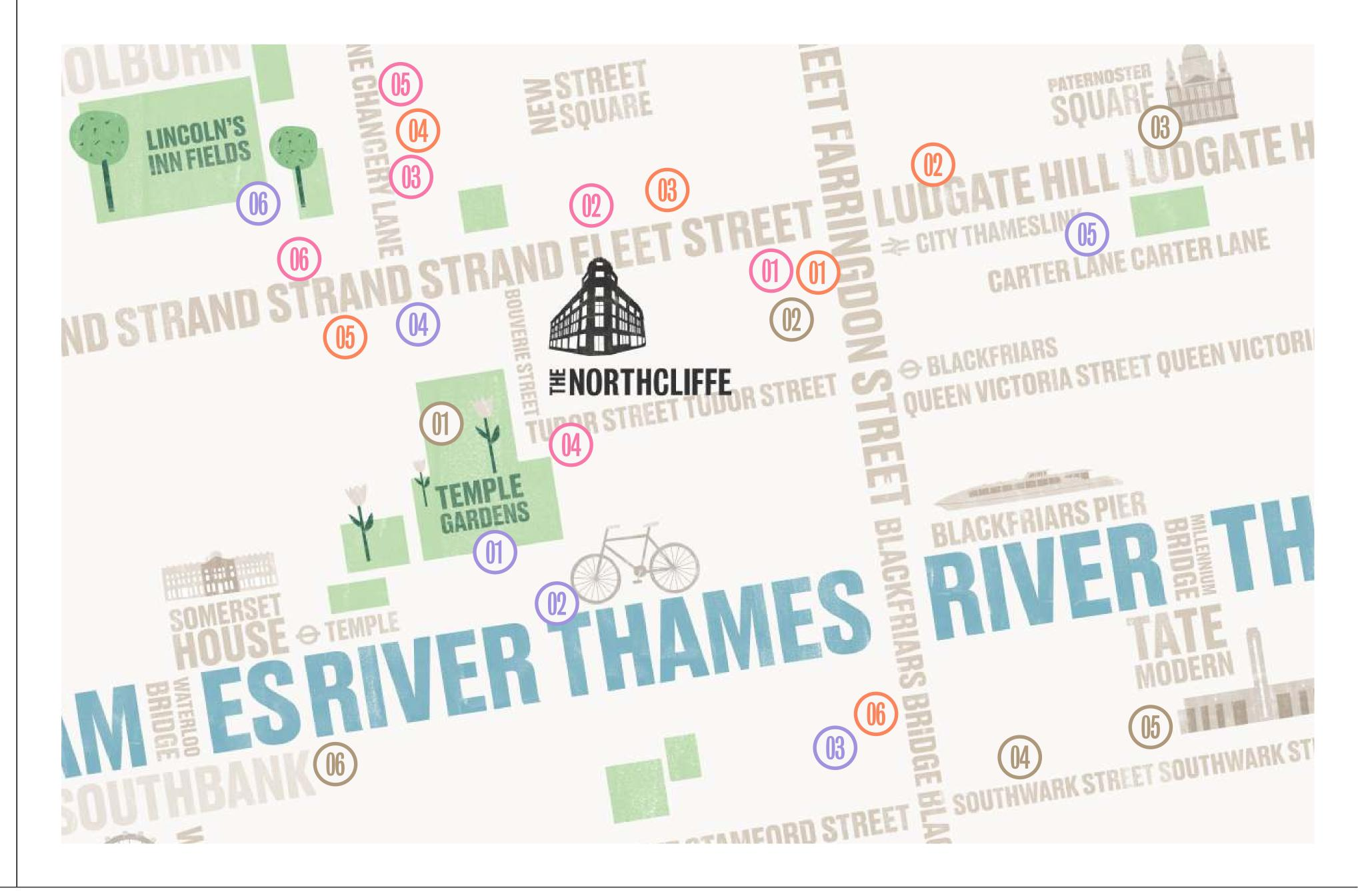
01	CORD by Le Cordon Bleu	02 mins
02	El Vino	$03\mathrm{mins}$
03	Cigalon	$05\mathrm{mins}$
04	Jamies Tudor Street	$01\mathrm{mins}$
05	Gaucho	$05\mathrm{mins}$
06	Brasserie Blanc	$05\mathrm{mins}$

COFFEE

01	Blank Street Coffee	$03\mathrm{mins}$
02	Association Coffee	$05\mathrm{mins}$
03	Pickwick Coffee Club	$03\mathrm{mins}$
04	Black Sheep Coffee	$08\mathrm{mins}$
05	Press Coffee & Co	$05\mathrm{mins}$
06	Gails	$08\mathrm{mins}$

CULTURE

01	Inner Temple	$02\mathrm{mins}$
02	St Bride Foundation	$03\mathrm{mins}$
03	St Paul's Cathedral	$08\mathrm{mins}$
04	Bankside Gallery	$09\mathrm{mins}$
05	Tate Modern	$10\mathrm{mins}$
06	Southbank Centre	$10\mathrm{mins}$



INTRODUCTION

BUILDING


DETAILS













INTRODUCTION

BUILDING

DETAILS

LOCATION





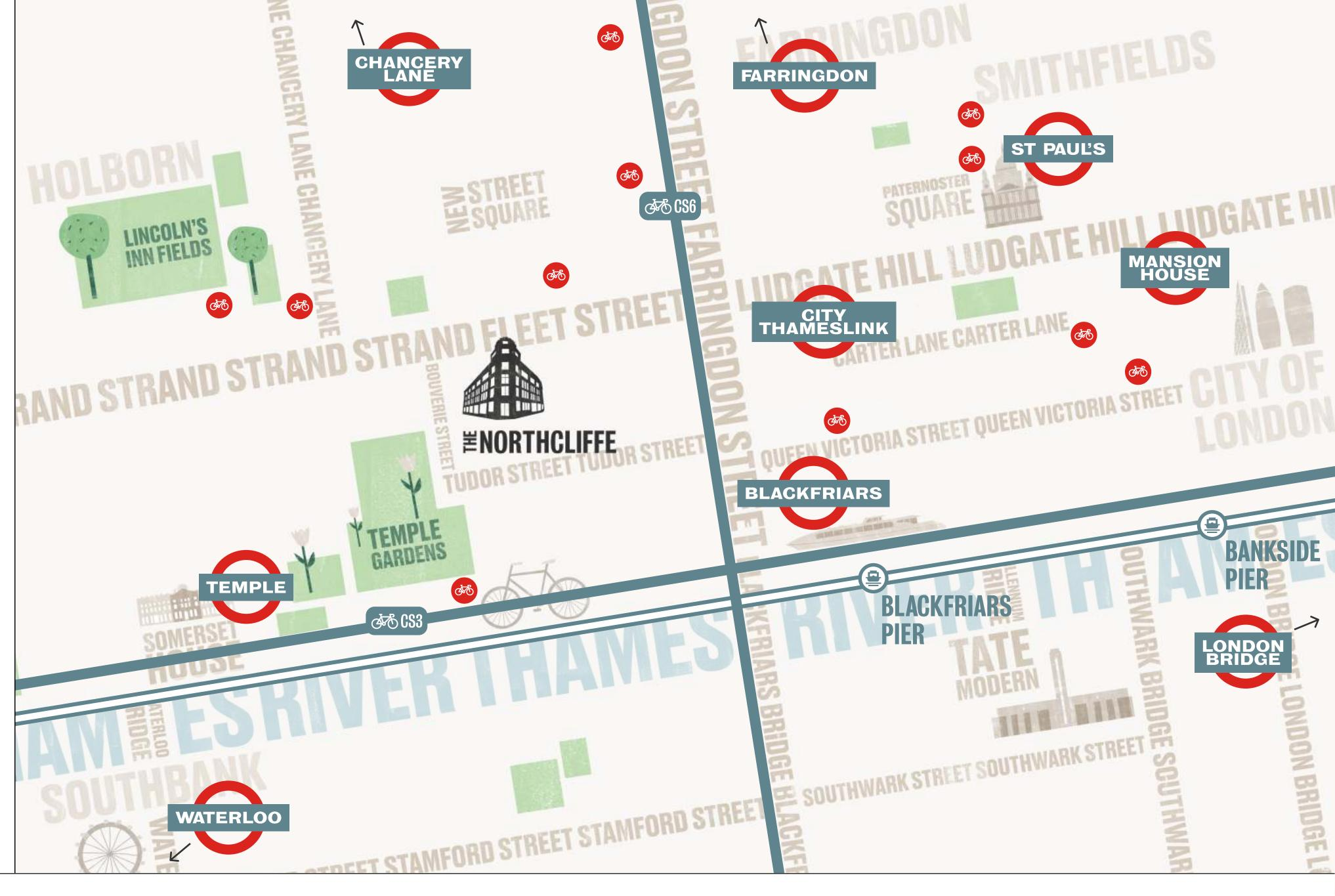
Start the day off with an artisan coffee, hit the gym at lunch, and indulge in French cuisine at Cigalon for dinner. Head home happy.







CONNECTING TO NDON IS AN **EASY RIDE**



WALKING TIMES

Blackfriars \ominus 긎 苯	4 mins
City Thameslink 嵀	$5\mathrm{mins}$
St Paul's 😝	8 mins
Chancery Lane 😝	8 mins
Farringdon ⊖ 🖯 涬 📧	10 mins
Santander docking station 🍻	
Cycle highways 🚯 😘	
Uber Boat 😑	$5\mathrm{mins}$

INTRODUCTION

BUILDING

DETAILS

LOCATION

THE NORTHCLIFFE 33







CONTACT

For more information



Freddie MacGregor +44 (0) 7872 107 539 Freddie.MacGregor@jll.com

Simon Crotty +44 (0) 7826 947 267 Simon.Crotty@jll.com

Toby Hall +44 (0) 7513 713 828 Toby.Hall@jll.com

Nick Going +44 (0) 7756 500 466 Nick.Going@jll.com

INTRODUCTION

BUILDING

DETAILS

LOCATION

THENORTHCLIFFE.COM



Dan Burn +44 (0) 7515 607 011 Dan.Burn@rx.london

Helena Pryce +44 (0) 7720 070 438 Helena.Pryce@rx.london

Jordan Adair +44 (0) 7880 552 710 Jordan.Adair@rx.london

Catherine Lloyd +44 (0) 7795 445 833 Catherine.Lloyd@rx.london

Development by:



With thanks to:







