

Ready for

occupation

IMPERIAL47 | IMPERIAL76 | IMPERIAL165

TO LET 3 NEW BUILD HIGH BAY INDUSTRIAL / DISTRIBUTION UNITS
47,358 SQ FT TO 165,696 SQ FT





READY FOR OCCUPATION

DESCRIPTION

IMPERIAL comprises 3 new build high-bay warehouse / industrial units measuring 47,358 sq ft, 76,418 sq ft and 165,696 sq ft. The scheme is located on Kingsway Business Park, an established premier industrial park in the North West of England, home to over 16 national and international businesses.

The units have been designed to a high specification (Grade A) and are ready for immediate occupation.

RINGSWAY BHEINESS BOX











TRADE

MOULDINGS



e.on nobilia





KINGSWAY OCCUPIERS

Kingsway Business Park is occupied by a diverse range of national and international companies including: manufacturing, distribution, energy and bioscience.



1akeuchii

THALES





KINGSWAY BUSINESS PARK, JOHN MILNE AVENUE, ROCHDALE OL 16 4NZ





ACCOMMODATION IMPERIAL165

	sq ft	sq m
WAREHOUSE	151,175	14,044
1ST FLOOR OFFICES	7,261	675
2ND FLOOR OFFICES	7,260	675
TOTAL FLOOR AREA	165,696	15,393

IMPERIAL76

	sq ft	sq m
WAREHOUSE	69,721	6,477
1ST FLOOR OFFICES	6,697	622
TOTAL FLOOR AREA	76,418	7,099

IMPERIAL47

	sq ft	sq m
WAREHOUSE	42,931	3,938
1ST FLOOR OFFICES	4,427	411
TOTAL FLOOR AREA	47.358	4.396

SPECIFICATION



EAVES HEIGHT



KN/M² FLOOR Loading





DOCK LOADING DOORS



LEVEL ACCESS LOADING DOORS



3-PHASE POWER SUPPLY









DEDICATED CAR PARKING







CYCLE SPACES





IMPERIAL







DRIVE TIMES

MANCHESTER	22 MILES	30 MINS
LEEDS	32 MILES	39 MINS
HULL	87 MILES	97 MINS
LIVERPOOL	45 MILES	60 MINS

BIRMINGHAM	104 MILES	144 MINS
LONDON	226 MILES	240 MINS
SOUTHAMPTON	243 MILES	240 MINS
FELIXSTOWE	243 MILES	243 MINS

LOCATION

Strategically placed between Manchester and Leeds, at Junction 21 M62, Kingsway Business Park is perfectly placed for manufacturing, logistics, and other commercial operations.

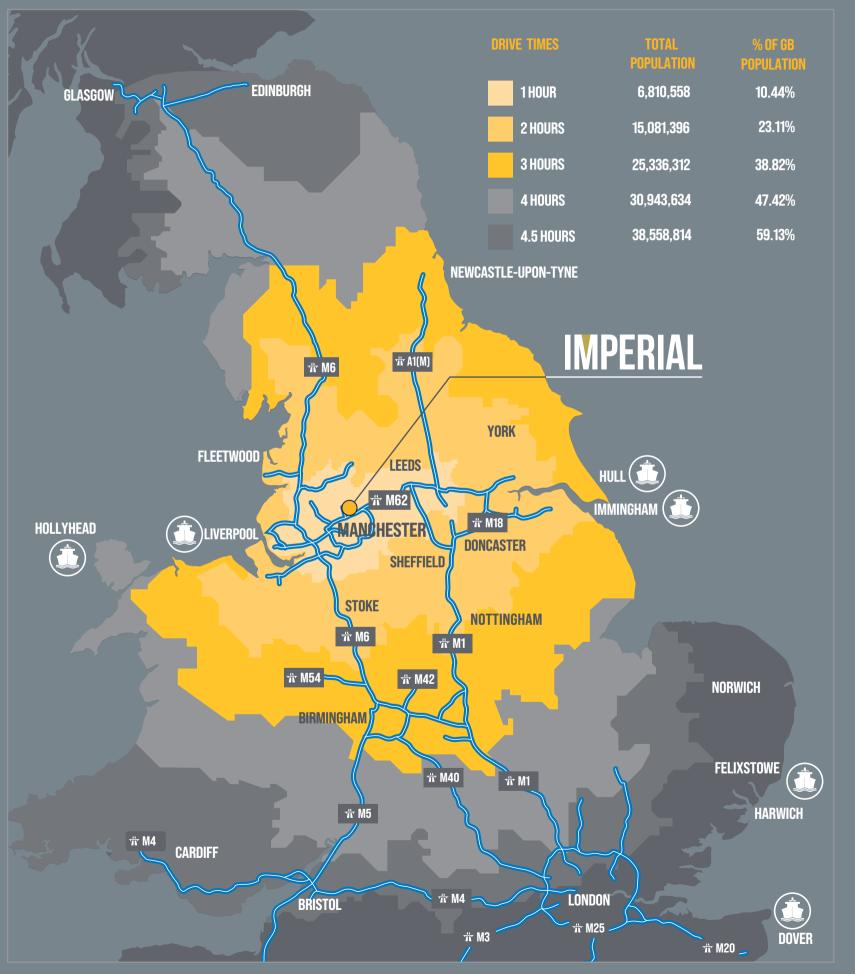
With direct access to the M62 and the M60, M6, M61 M56 and M1 motorways all are within easy reach, Kingsway provides unrivalled access to the rest of the UK.

Manchester city centre is just over half an hour's drive away. Leeds can be reached in less than 40 minutes and journeys to Liverpool typically take approximately one hour.

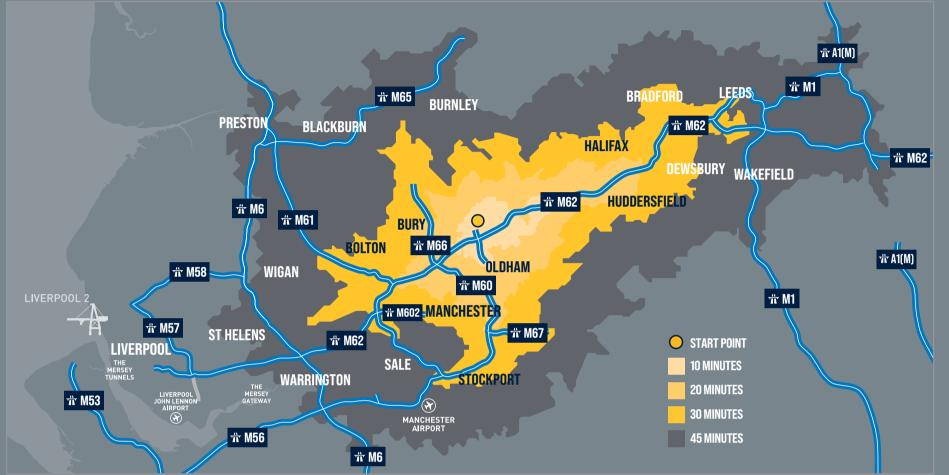
Regular Metrolink tram services to Rochdale, Manchester and further afield run from Kingsway's dedicated Metrolink stop.

DEMOGRAPHICS

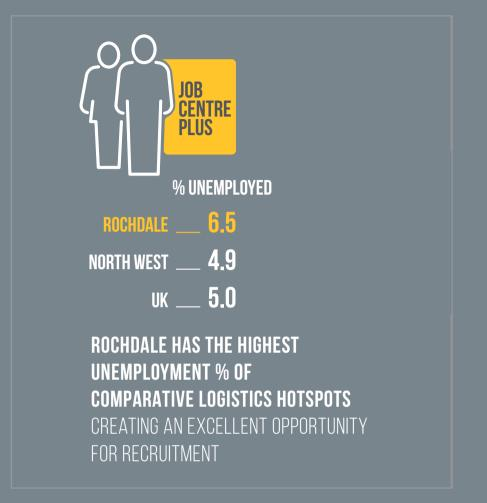
HGV DRIVE TIMES



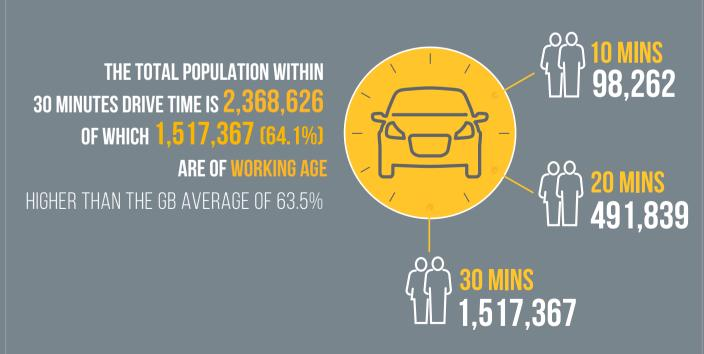
DRIVE TIMES BY CAR



UNEMPLOYMENT % (NOMIS)



TOTAL POPULATION WITHIN 30 MINUTES



AVERAGE SALARIES FOR WAREHOUSE RELATED ROLES





IMPERIAL47 IMPERIAL76 IMPERIAL165

TERMS

The units are available on new full repairing and insuring leases. Quoting rents on application with the agents.

FOR FURTHER INFORMATION

Please contact the joint agents



james.goode@avisonyoung.com m 07891 810 260



Richard.Johnson@jll.com m 07980 837 328



Misrepresentation Act 1967. Unfair Contract Terms Act 1977 The Property Misdescriptions Act 1991. These particulars are issued without any responsibility on the part of the agent and are not to be construed as containing any representation or fact upon which any person is entitled to rely. Neither the agents nor any person in their employ has any authority to make or give any representation or warranty whatsoever in relation to the property. September 2023