Wavendon View

Wavendon Milton Keynes

A collection of 2, 3 and 4 bedroom houses





A reputation built on solid foundations

Bellway has been building exceptional quality new homes throughout the UK for over 70 years, creating outstanding properties in desirable locations.

During this time, Bellway has earned a strong reputation for high standards of design, build quality and customer service. From the location of the site, to the design of the home, to the materials selected, we ensure that our impeccable attention to detail is at the forefront of our build process.

We create developments which foster strong communities and integrate seamlessly with the local area. Each year, Bellway commits to supporting education initiatives, providing transport and highways improvements, healthcare facilities and preserving - as well as creating - open spaces for everyone to enjoy.

Our high standards are reflected in our dedication to customer service and we believe that the process of buying and owning a Bellway home is a pleasurable and straightforward one. Having the knowledge, support and advice from a committed Bellway team member will ensure your home-buying experience is seamless and rewarding, at every step of the way.



Bellway abides by The Consumer Code, which is an independent industry code developed to make the home buying process

fairer and more transparent for purchasers.











Almost 75 years of housebuilding expertise and innovation distilled into our flagship range of new homes.

Artisan traditions sit at the heart of Bellway, who for more than 70 years have been constructing homes and building communities. This proud history provides us with a solid foundation from which to develop and grow; culminating in the launch of our Artisan Collection.

Timeless qualities, such as craftsmanship, attention to detail and excellence, are combined with contemporary construction techniques to create a new generation of properties suited to today's homebuyer. External design features reflect the local environments in which we build and a refreshed and improved internal

specification carefully marries design with practicality, meeting the aspirations of our valued customers and creating homes people want to live in.

The feedback from our customers across Great Britain has helped to develop the house styles within this new range, which embody our high standards of quality and sustainability, together with an unwavering belief in workmanship. Today's lifestyles demand exceptional new homes. The Artisan Collection delivers that and more, to become our hallmark of excellence and legacy for tomorrow.

Inspired by you. Crafted by Bellway.



Carefully crafted homes, ideally located

Wavendon View is a new development of 2, 3 and 4 bedroom homes nestled between scenic parks and local attractions. Just a 10 minute drive from Milton Keynes, this attractive development offers excellent transport connections and an abundance of shopping, dining and entertainment options.

Designed in a mix of styles to suit all lifestyles, all homes are built to a high level of specification which includes modern fitted kitchens, open plan living areas and contemporary bathrooms. In addition, each home benefits from either garages or allocated parking.





Choose a fine quality of life in Wavendon View

Commuters at Wavendon View are well catered for by both road and rail. The nearby A421 provides a direct link to junction 13 of the M1, which can be reached in under 10 minutes by car. Travelling eastwards, the A421 provides a route into Milton Keynes, located less than 5 miles from Wavendon View. Milton Keynes Central station is just over five miles from the development with regular services to major destinations such as Edinburgh, London Euston, Crewe, Birmingham New Street and Chester. International travel is provided by Luton Airport, around 30 minutes away by car.



Locally, the development offers a range of amenities close by. The Kingston Centre retail park offers a range of high street fashion stores, food outlets and a major supermarket superstore in addition to free parking, located a short 5 minute drive from Wavendon View.

Milton Keynes, a 10 minute journey from the development, offers a range of excellent local attractions to suit visitors of any age. The town itself is a shoppers' paradise, boasting over 200 shops featuring everything from high-end boutiques to high street staples. Intu Milton Keynes is an impressive shopping centre offering a wide variety of choice across both shops and eateries. The state-of-the-art Xscape centre presents a wide variety of activities to entertain the whole family. Boasting an indoor snowdome, trampoline park, bowling and a multiplex cinema, this fantastic activity packed venue is less than 10 minutes by car from the development.

Outdoor leisure pursuits are well-catered for in the area. The picturesque Ouzel Valley Park is the perfect place to enjoy a spot of cycling or walking. Dotted with the remains of medieval villages, a community orchard as well as a mix of ancient trees, hedgerows and meadows that provide fantastic habitats for local wildlife, this park is the perfect place to enjoy the great outdoors.


Alternatively, Willen Lake, less than 3 miles from Wavendon View is ideal for those wanting outdoor adventure. Activities on offer include Treetop Extreme, an outdoor splash park and watersports such as wakeboarding, canoeing and stand up paddleboarding. A 3500m² play area is the perfect place to visit for those with young families, whilst the 5km circular route around both lakes is ideal for enjoying a picturesque run or walk.


Families are well catered for at Wavendon View.

A number of well-regarded schools can be found nearby which cater for children from pre-school to those wanting to access higher education. Many schools in the area have achieved a high Ofsted rating.






















Make your new home as individual as you are

Additions

Every Bellway home comes with high quality fittings as standard, but to add that personal touch you can also choose to upgrade from our range of options, subject to build stage, to make sure your new home feels distinctly different.

Most important of all, because we recognise that you want your new home to reflect your personal taste from day one, we will make sure that all your Additions choices are expertly fitted and finished by the time you move in.





Making your move easier



Help to Buy is backed by the Government and aimed at helping you purchase your first home.

The scheme is open to first time buyers and there are regional price caps on the value of the property you are able to purchase with Help to Buy, please talk to one of our Sales Advisors for the regional details in your area.

at least a 5% deposit. You may then be eligible to receive an interest free equity loan from the Government of 20% of the value 75% mortgage.





Express Mover is a great solution if you've found an ideal Bellway home but have not yet sold your

Our Intermediate Management Agent will work with a local estate agent to market your home at an agreed price, and we will pay the estate agent fees for you.

You could soon be moving into journey with us today.

EXPRESS MOVER

Customer Care



From the first day you visit one of our sales centres to the day you move in, we aim to provide a level of service and after-sales care that is second to none.

Each home is quality checked by our site managers and sales advisors, after which we invite our customers to a pre-occupation visit. These personalised visits provide a valuable opportunity for homeowners to understand the various running aspects of their new home. On the move-in day our site and sales personnel will be there to ensure that the move-in is achieved as smoothly as possible.

Providing high levels of customer care and building quality homes is our main priority. However, we are aware that errors do sometimes occur and where this happens

it has always been our intention to minimise inconvenience and resolve any outstanding issues at the earliest opportunity.

In managing this process we have after sales support that is specifically tasked to respond to all customer enquiries.

We have a 24 hour emergency helpline and provide a comprehensive information pack that details the working aspects of a new home. A 10 year NHBC warranty provides further peace of mind.

We are confident that our approach to building and selling new homes coupled with our Customer Care programme will provide you with many years of enjoyment in your new home.



Please note that while every effort has been taken to ensure the accuracy of the information provided within this brochure, particulars regarding local amenities and their proximity should be considered as general guidance only. Computer generated images are shown for illustrative purposes only. The identification of schools and other educational establishments is intended to demonstrate the relationship to the development only and does not represent a guarantee of eligibility or admission. Journey times are representative of journeys made by car unless stated otherwise and may vary according to travel conditions and time of day. Sources: Google, The AA, National Rail and, where relevant, Transport for London.

The particulars in this brochure are for illustration only. We operate a policy of continuous improvement and individual features such as kitchen and bathroom layouts, doors, windows, garages and elevational treatments may vary from time to time. Consequently these particulars should be treated as general guidance only and do not constitute a contract, part of a contract or a warranty.

How to find us



Bellway Homes Limited (Northern Home Counties) Building 5 Caldecotte Lake Drive Caldecotte Milton Keynes Buckinghamshire MK7 8LE

Telephone: 01908 364 200 www.bellway.co.uk

