



* £375.000 - £400.000 * REAR EXTENSION * WALK TO BOTH WESTCLIFF AND PRITTLEWELL TRAIN STATIONS * DOWNSTAIRS W/C * NEARBY GRAMMAR SCHOOLS AND THE HOSPITAL * LOW-MAINTENANCE GARDEN * This deceptively spacious three-bedroom house offers a rear extension and a great location for commuters. The accommodation is comprised of; a landscaped front garden with front porch, an entrance hall with plenty of storage cupboards, a bay fronted lounge, a dining room with a rear extension, a fitted kitchen with rear lobby and a downstairs WC, three great-sized bedrooms upstairs with a threepiece family bathroom and a low-maintenance rear garden. The location offers a walk to both train lines servicing London, with Westcliff and Prittlewell stations being an option, and there are amenities and bus links nearby. The grammar schools are a walk away and so is Southend University Hospital. The property would make a great home or investment and is available to view now!

Glenwood Avenue Westcliff-On-Sea **£375,000** Price Guide

- Rear extension
- Downstairs W/C
- Bay-fronted character
- Nearby Southend University Hospital
- Amenities and bus links around the corner

- Walk to Westcliff and Prittlewell Station for London commuters
- Double glazing throughout
- Low-maintenance garden
- Close proximity to grammar schools
- Deceptively spacious floorplan



Glenwood Avenue



Frontage

Garden wall with a hardstanding front garden, shingle border and a UPVC double glazed obscured set of French doors leading to:

Front Porch

Coat hanging area, wall tiling, wood effect flooring and a glazed door with sidelight leading to:

Entrance Hallway

Carpeted staircase rising to first floor landing with three storage cupboards underneath, radiator, original cornice and ceiling rose, skirting and wood effect laminate flooring.

Front Lounge

$15'2''\times12'5''$

UPVC double glazed bay fronted window, original cornice and ceiling rose, radiator, skirting and wood effect laminate flooring.

Dining Room with Extension

21'6" × 10'0"

Extended room with UPVC double glazed rear window overlooking the garden, two radiators, bespoke alcove storage cupboards, space for utilities, door through to rear lobby, coving, skirting and wood effect laminate flooring.

Kitchen and Rear Lobby

$14'3''\times7'6''$

UPVC double glazed rear door through to garden, access to downstairs WC, kitchen units both wallmounted and base level comprising; stainless steel sink with drainer and chrome mixer tap, four ring burner gas hob with extractor over, integrated oven, wood effect laminate worktops with tiled splashbacks, radiator, wood effect lino flooring

Downstairs W/C

Obscured UPVC double glazed rear window, wallmounted boiler, WC, wash basin with chrome taps, radiator, partial wall tiling and tile effect lino flooring.

First Floor Landing

Loft access, coving, skirting and carpet.

Bedroom One

12'10" × 11'6"

Two UPVC double glazed windows to front aspect, feature fireplace, large run of fitted wardrobes, radiator, original cornice, skirting and wood effect laminate flooring.

Bedroom Two

 $12'10''\times10'10''$

UPVC double glazed rear window, two fitted wardrobes, feature fireplace, coving, skirting and wood effect laminate flooring.

Bedroom Three

8'0" × 5'11"

UPVC double glazed window to front aspect, highlevel fitted storage cupboards, radiator, coving, skirting and wood effect laminate flooring.


Three-Piece Family Bathroom


9'1" × 6'3"

Obscured UPVC double glazed rear window, builtin storage cupboard, bath with shower attachment, pedestal wash basin with chrome mixer tap, WC, chrome towel radiator, spotlighting, coving, partial wall tiling and tile effect lino flooring.

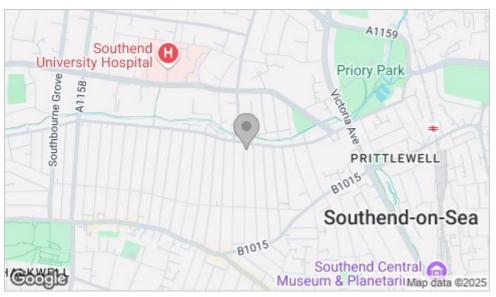
Rear Garden

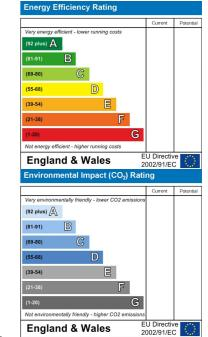
Commences with a decked seating area with the remainder mostly laid to artificial lawn, fencing.





Area Map





Energy Efficiency Graph

Viewing

Please contact our Leigh-on-Sea Office on 01702 887 496 if you wish to arrange a viewing appointment for this property or require further information.

These particulars, whilst believed to be accurate are set out as a general outline only for guidance and do not constitute any part of an offer or contract. Intending purchasers should not rely on them as statements of representation of fact, but must satisfy themselves by inspection or otherwise as to their accuracy. No person in this firms employment has the authority to make or give any representation or warranty in respect of the property.