Basingstoke







Basingstoke

Development plan

bovishomes.co.uk



Basingstoke







The Ebony





The Hawthorn II



The Hawthorn II

2 bedroom home

Ground floor	metres	feet / inches
Kitchen	3.14 x 3.12	10' 4" x 10' 3"
Sitting / dining area	5.21 x 4.28	17' 1" x 14' 1"

First floor

Bedroom 1	4.28 x 3.24	14' 1" x 10' 8"
Bedroom 2	4.28 x 2.81	14' 1" x 9' 3"

The Hawthorn | X203 01 SJ9152 |

This floorplan has been produced for illustrative purposes only. Room sizes shown are between arrow points as indicated on plan. The dimensions have tolerances of + or -50mm and should not be used other than for general guidance. If specific dimensions are required, enquiries should be made to the sales consultant.

* Windows apply to selected plots only. Please see sales consultant for further details.

ovn	oven	ffzs	fridge freezer space
h	hob	cup'd	cupboard
ds	dishwasher space	< ≻	measuring points
WS	washing machine space		

Please refer to the sales consultant for specific plot details as the illustrations shown are computer generated impressions of how the property may look so are indicative only. External details or finishes may vary on individual plots and homes may be built in either detached or attached styles depending on the development layout. Exact specifications, window styles and whether a property is left or right handed may differ from plot to plot.

The floorplans shown are not to scale. Measurements are based on the original drawings. Slight variations may occur during construction.

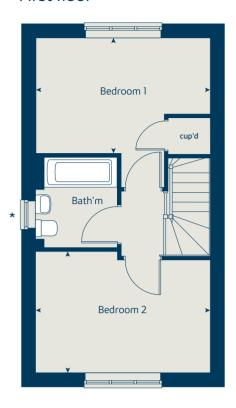
Produced by the Vistry Group Design Studio.

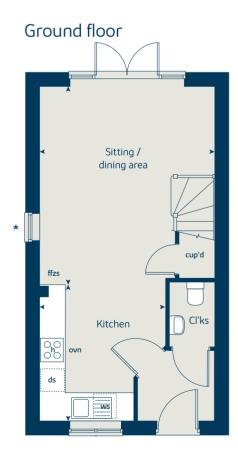
When you have finished with this leaflet please recycle it.

SJ9152 DS01511 / 03.22



First floor















The Poplar



The Poplar 3 bedroom home

Ground floor	metres	feet / inches
Kitchen / dining area	4.74 x 4.38	15' 6" x 14' 5"
Study	2.57 x 2.32	8' 5" x 7' 8"
First floor		
Sitting room	4.74 x 3.46	15' 6" x 11' 5"
Bedroom 3	4.74 x 2.57	15' 6" x 8' 5"
Second floor		
Bedroom 1	4.74 x 3.46	15' 6" x 11' 4"
Bedroom 2	4.74 x 2.57	15' 6" x 8' 6"

The Poplar | X310 SJ9152 |

This floorplan has been produced for illustrative purposes only. Room sizes shown are between arrow points as indicated on plan. The dimensions have tolerances of + or -50mm and should not be used other than for general guidance. If specific dimensions are required, enquiries should be made to the sales consultant.

Alternative kitchen layout applies to selected plots only. Please see sales consultant for further details.

* Windows apply to selected plots only. Please see sales consultant for further details.

fridge freezer space	ffzs	oven	ovn
cupboard	cup'd	hob	h
measuring points	< ≻	dishwasher space	ds
		washing machine space	ws

Please refer to the sales consultant for specific plot details as the illustrations shown are computer generated impressions of how the property may look so are indicative only. External details or finishes may vary on individual plots and homes may be built in either detached or attached styles depending on the development layout. Exact specifications, window styles and whether a property is left or right handed may differ from plot to plot.

The floorplans shown are not to scale. Measurements are based on the original drawings. Slight variations may occur during construction.

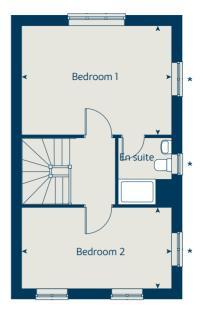
Produced by the Vistry Group Design Studio.

When you have finished with this leaflet please recycle it.

SJ9152 DS01511 / 03.22



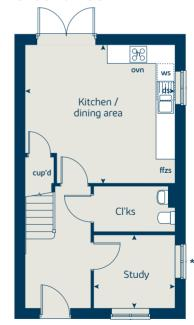
Second floor

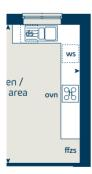


First floor



Ground floor













The Cypress



The Cypress

3 bedroom home

Ground floor	metres	feet / inches
Kitchen / dining area	5.52 x 3.12	18' 1" x 10' 2"
Sitting room	4.40 x 3.40	14' 6" x 11' 1"

First floor

Bedroom 1	4.09 x 3.28	13' 5" x 10' 9"
Bedroom 2	3.28 x 2.77	10' 9" x 9' 1"
Bedroom 3	3.54 x 2.16	11' 7" × 7' 1"

The Cypress | X308 (IF) 01 SJ9152 |

This floorplan has been produced for illustrative purposes only. Room sizes shown are between arrow points as indicated on plan. The dimensions have tolerances of + or -50mm and should not be used other than for general guidance. If specific dimensions are required, enquiries should be made to the sales consultant.

fridge freezer space	ffzs	oven	ovn
cupboard	cup'd	hob	h
measuring points	< ≻	dishwasher space	ds
		washing machine space	ws

Please refer to the sales consultant for specific plot details as the illustrations shown are computer generated impressions of how the property may look so are indicative only. External details or finishes may vary on individual plots and homes may be built in either detached or attached styles depending on the development layout. Exact specifications, window styles and whether a property is left or right handed may differ from plot to plot.

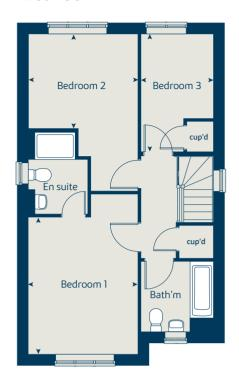
The floorplans shown are not to scale. Measurements are based on the original drawings. Slight variations may occur during construction.

Produced by the Vistry Group Design Studio.

When you have finished with this leaflet please recycle it.

SJ9152 DS01511 / 03.22

First floor















The Hazel



The Hazel 3 bedroom home

Ground floor	metres	feet / inches
Kitchen / dining room	5.19 x 2.99	17' 0" x 9' 9"
Sitting room	4.17 x 3.66	13' 8" x 12' 0"

First floor

Bedroom 1	3.54 x 3.28	11' 7" x 10' 9"
Bedroom 2	2.95 x 2.72	9' 8" x 8' 11"
Bedroom 3	3.48 x 2.44	11' 5" x 8' 0"

The Hazel | X305 01 SJ9152 |

This floorplan has been produced for illustrative purposes only. Room sizes shown are between arrow points as indicated on plan. The dimensions have tolerances of + or -50mm and should not be used other than for general guidance. If specific dimensions are required, enquiries should be made to the sales consultant.

ovn	oven	ffzs	fridge freezer space
h	hob	cup'd	cupboard
ds	dishwasher space	< ≻	measuring points
WS	washing machine space		

Please refer to the sales consultant for specific plot details as the illustrations shown are computer generated impressions of how the property may look so are indicative only. External details or finishes may vary on individual plots and homes may be built in either detached or attached styles depending on the development layout. Exact specifications, window styles and whether a property is left or right handed may differ from plot to plot.

The floorplans shown are not to scale. Measurements are based on the original drawings. Slight variations may occur during construction.

Produced by the Vistry Group Design Studio.

When you have finished with this leaflet please recycle it.

SJ9152 DS01511 / 03.22

First floor















The Beech



The Beech

3 bedroom home

Ground floor	metres	feet / inches
Kitchen / dining room	4.74 x 2.93	15' 6" x 9' 7"
Sitting room	4.00 x 3.72	13' 1" x 12' 2"

First floor

Bedroom 2	4.74 x 2.62	15' 6" x 8' 7"
Bedroom 3	3.39 x 2.49	11' 1" x 8' 2"

Second floor

Bedroom 1	3.62 x 3.44	11' 11" × 11' 4"
Deditooniii	J.02 A J.44	11 11 7 11 4

The Beech | X309 01 SJ9152 |

This floorplan has been produced for illustrative purposes only. Room sizes shown are between arrow points as indicated on plan. The dimensions have tolerances of + or -50mm and should not be used other than for general guidance. If specific dimensions are required, enquiries should be made to the sales consultant.

ovn	oven	ffzs	fridge freezer space
h	hob	cup'd	cupboard
ds	dishwasher space	< ≻	measuring points
WS	washing machine space		

Please refer to the sales consultant for specific plot details as the illustrations shown are computer generated impressions of how the property may look so are indicative only. External details or finishes may vary on individual plots and homes may be built in either detached or attached styles depending on the development layout. Exact specifications, window styles and whether a property is left or right handed may differ from plot to plot.

The floorplans shown are not to scale. Measurements are based on the original drawings. Slight variations may occur during construction.

Produced by the Vistry Group Design Studio.

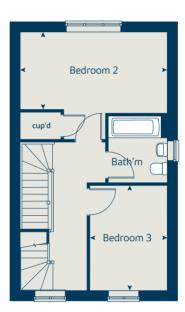
When you have finished with this leaflet please recycle it.

SJ9152 DS07542 / 09.23

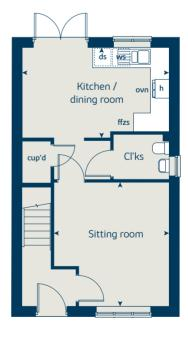
Second floor



First floor



Ground floor









The Spruce



The Spruce

3 bedroom home

Ground floor	metres	feet / inches
Kitchen	3.23 x 2.69	10' 7" x 8' 9"
Dining area	3.14 x 2.30	10' 3" x 7' 6"
Sitting room	5.53 x 3.32	18' 1" x 10' 10"

First floor

Bedroom 1	3.33 x 2.94	10' 11" x 9' 8"
Bedroom 2	3.61 x 3.26	11' 10" x 10' 9"
Bedroom 3	3.61 x 2.17	11' 10" x 7' 2"

The Spruce | X307 (IF) 01 SJ9152 |

This floorplan has been produced for illustrative purposes only. Room sizes shown are between arrow points as indicated on plan. The dimensions have tolerances of + or -50mm and should not be used other than for general guidance. If specific dimensions are required, enquiries should be made to the sales consultant.

- En suite window and utility door applies to selected plots only.
 Please see sales consultant for further details.
- ① Alternative window layout applies to selected plots only. Please see sales consultant for further details.

ovn	oven	ffzs	fridge freezer space
h	hob	cup'd	cupboard
ds	dishwasher space	< ≻	measuring points
ws	washing machine space		

Please refer to the sales consultant for specific plot details as the illustrations shown are computer generated impressions of how the property may look so are indicative only. External details or finishes may vary on individual plots and homes may be built in either detached or attached styles depending on the development layout. Exact specifications, window styles and whether a property is left or right handed may differ from plot to plot.

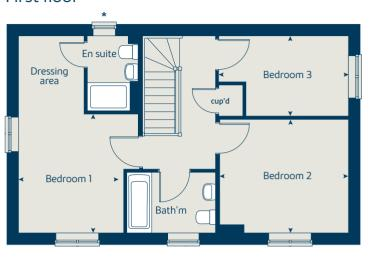
The floorplans shown are not to scale. Measurements are based on the original drawings. Slight variations may occur during construction.

Produced by the Vistry Group Design Studio.

When you have finished with this leaflet please recycle it.

SJ9152 DS05291 / 03.23

First floor



Ground floor













The Juniper



The Juniper

4 bedroom home

Ground floor	metres	feet / inches
Kitchen / dining / family area	7.21 x 3.51	23' 7" x 11' 6"
Sitting room	4.55 x 3.04	14' 7" x 10' 0"
Study	2.34 x 1.85	7' 8" x 6' 0"

First floor

Bedroom 1	3.54 x 3.47	11' 7" x 11' 5"
Bedroom 2	2.97 x 2.84	9' 8" x 9' 3"
Bedroom 3	3.52 x 2.38	11' 5" x 7' 9"
Bedroom 4	3.60 x 2.38	11' 8" x 7' 9"

The Juniper | X412 01 vt SJ9152 |

This floorplan has been produced for illustrative purposes only. Room sizes shown are between arrow points as indicated on plan. The dimensions have tolerances of + or -50mm and should not be used other than for general guidance. If specific dimensions are required, enquiries should be made to the sales consultant.

* Window applies to selected plots only. Please see sales consultant for further details.

ovn	oven	ldr	larder
h	hob	ffzr	fridge freezer
ds	dishwasher space	cup'd	cupboard
ws	washing machine space	< ≻	measuring points

Please refer to the sales consultant for specific plot details as the illustrations shown are computer generated impressions of how the property may look so are indicative only. External details or finishes may vary on individual plots and homes may be built in either detached or attached styles depending on the development layout. Exact specifications, window styles and whether a property is left or right handed may differ from plot to plot.

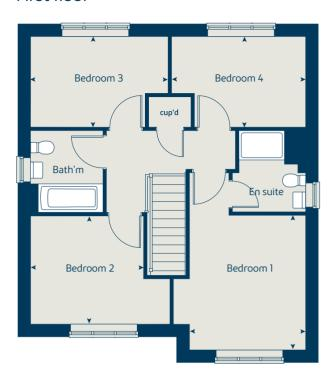
The floorplans shown are not to scale. Measurements are based on the original drawings. Slight variations may occur during construction.

Produced by the Vistry Group Design Studio.

When you have finished with this leaflet please recycle it.

SJ9152 DS05291 / 03.23

First floor



Ground floor













The Aspen



The Aspen

4 bedroom home

Ground floor	metres feet / inche	
Kitchen / dining area	7.77 x 3.37	25' 6" x 11' 0"
Sitting room	5.04 x 3.39	16' 6" x 11' 1"
Study	2.01 x 2.01	6' 7" x 6' 7"

First floor

Bedroom 1	4.52 x 3.42	14' 4" x 11' 4"
Bedroom 2	3.11 x 3.01	10' 3" x 9' 11"
Bedroom 3	4.07 x 2.45	13' 4" x 8' 0"
Bedroom 4	3.61 x 2.45	11' 10" x 8' 0"

The Aspen | X414 (IF) 01 vt SJ9152 |

This floorplan has been produced for illustrative purposes only. Room sizes shown are between arrow points as indicated on plan. The dimensions have tolerances of + or -50mm and should not be used other than for general guidance. If specific dimensions are required, enquiries should be made to the sales consultant.

* Windows apply to selected plots only. Please see sales consultant for further details.

fridge freezer	ffzr	oven	ovn
larder	ldr	hob	h
cupboard	cup'd	dishwasher space	ds
measuring points	∢ ≻	washing machine space	WS

Please refer to the sales consultant for specific plot details as the illustrations shown are computer generated impressions of how the property may look so are indicative only. External details or finishes may vary on individual plots and homes may be built in either detached or attached styles depending on the development layout. Exact specifications, window styles and whether a property is left or right handed may differ from plot to plot.

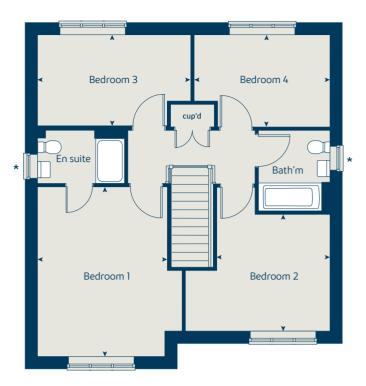
The floorplans shown are not to scale. Measurements are based on the original drawings. Slight variations may occur during construction.

Produced by the Vistry Group Design Studio.

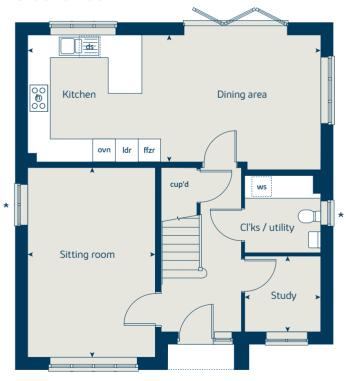
When you have finished with this leaflet please recycle it.

SJ9152 DS06571 / 06.23

First floor



Ground floor









The Willow



The Willow

4 bedroom home

Ground floor	metres	feet / inches
Kitchen / dining room	5.97 x 3.77	19' 7" x 12' 5"
Sitting room	5.10 x 3.22	16' 9" x 10' 7"

First floor

Bedroom 2	4.89 x 3.32	16' 0" x 10' 11"
Bedroom 3	4.04 x 3.32	13' 3" x 10' 11"
Bedroom 4	2.92 x 2.56	9' 7" x 8' 4"

Second floor

Bedroom 1	5.79 x 4.34	19' 0" x 14' 2"
Deditooniii	J.13 A 4.34	13 0 X 14 Z

The Willow | X411 01 vt SJ9152 |

This floorplan has been produced for illustrative purposes only. Room sizes shown are between arrow points as indicated on plan. The dimensions have tolerances of + or -50mm and should not be used other than for general guidance. If specific dimensions are required, enquiries should be made to the sales consultant.

* Windows apply to selected plots only. Please see sales consultant for further details.

ovn	oven	ffzr	fridge freezer
h	hob	cup'd	cupboard
ds	dishwasher space	< ≻	measuring points
WS	washing machine space		

Please refer to the sales consultant for specific plot details as the illustrations shown are computer generated impressions of how the property may look so are indicative only. External details or finishes may vary on individual plots and homes may be built in either detached or attached styles depending on the development layout. Exact specifications, window styles and whether a property is left or right handed may differ from plot to plot.

The floorplans shown are not to scale. Measurements are based on the original drawings. Slight variations may occur during construction.

Produced by the Vistry Group Design Studio.

When you have finished with this leaflet please recycle it.

SJ9152 DS05291 / 03.23



Second floor



First floor



Ground floor











The Chestnut



The Chestnut

4 bedroom home

Ground floor	metres	feet / inches
Kitchen	4.03 x 3.04	13' 2" x 9' 11"
Dining / family area	4.59 x 2.85	15' 0" x 9' 4"
Sitting room	4.98 x 3.40	16' 4" x 11' 1"
Study	3.40 x 1.81	11' 1" x 5' 11"

First floor

Bedroom 1	4.47 x 3.24	14' 6" x 10' 7"
Bedroom 2	3.48 x 3.36	11′ 5″ x 11′ 0″
Bedroom 3	3.42 x 2.31	11' 3" x 7' 7"
Bedroom 4	3.20 x 2.35	10' 6" x 7' 9"

The Chestnut | X413 01 vt SJ9152 |

This floorplan has been produced for illustrative purposes only. Room sizes shown are between arrow points as indicated on plan. The dimensions have tolerances of + or -50mm and should not be used other than for general guidance. If specific dimensions are required, enquiries should be made to the sales consultant.

ovn	oven	ldr	larder
h	hob	ffzr	fridge freezer
ds	dishwasher space	cup'd	cupboard
WS	washing machine space	< ≻	measuring points

Please refer to the sales consultant for specific plot details as the illustrations shown are computer generated impressions of how the property may look so are indicative only. External details or finishes may vary on individual plots and homes may be built in either detached or attached styles depending on the development layout. Exact specifications, window styles and whether a property is left or right handed may differ from plot to plot.

The floorplans shown are not to scale. Measurements are based on the original drawings. Slight variations may occur during construction.

Produced by the Vistry Group Design Studio.

When you have finished with this leaflet please recycle it.

SJ9152 DS07225 / 08.23

First floor



Ground floor









The Birch



The Birch

5 bedroom home

Ground floor	metres	feet / inches
Kitchen	4.54 x 3.04	14' 11" x 10' 0"
Family / dining area	6.08 x 3.52	20' 0" x 11' 7"
Sitting room	4.30 x 3.61	12' 2" x 11' 10"
Study / dining room	3.41 x 3.00	11' 2" x 9' 10"

First floor

Bedroom 1	4.55 x 3.62	14' 11" x 11' 10"
Bedroom 2	3.83 x 2.90	12' 7" x 9' 6"
Bedroom 3	3.06 x 2.75	10' 0" x 9' 0"
Bedroom 4	3.31 x 2.83	10' 10" x 9' 3"
Bedroom 5	2.83 x 2.67	9' 3" x 8' 9"

The Birch | X518 (IF) 01 vt SJ9152 |

This floorplan has been produced for illustrative purposes only. Room sizes shown are between arrow points as indicated on plan. The dimensions have tolerances of + or -50mm and should not be used other than for general guidance. If specific dimensions are required, enquiries should be made to the sales consultant.

ovn	oven	ldr	larder
h	hob	cyl	hot water cylinder
dw	dishwasher	cup'd	cupboard
WS	washing machine space	< ≻	measuring points
ffzr	fridge freezer		

Please refer to the sales consultant for specific plot details as the illustrations shown are computer generated impressions of how the property may look so are indicative only. External details or finishes may vary on individual plots and homes may be built in either detached or attached styles depending on the development layout. Exact specifications, window styles and whether a property is left or right handed may differ from plot to plot.

The floorplans shown are not to scale. Measurements are based on the original drawings. Slight variations may occur during construction.

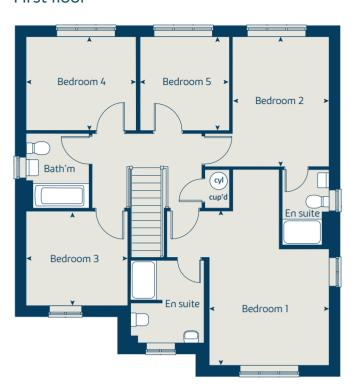
Produced by the Vistry Group Design Studio.

When you have finished with this leaflet please recycle it.

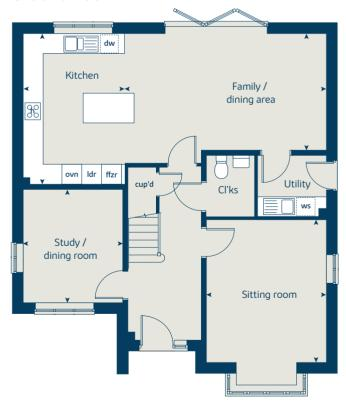
SJ9152 DS05291 / 03.23



First floor



Ground floor











The Lime



The Lime

5 bedroom home

Ground floor	metres	feet / inches
Kitchen	4.24 x 3.93	13' 10" x 12' 10"
Family / dining area	3.77 x 3.58	12' 4" x 11' 8"
Sitting room	5.39 x 3.86	17' 8" x 12' 7"
Dining room	3.86 x 2.78	12' 7" × 9' 1"
Study	3.58 x 2.55	11' 8" x 8' 4"

First floor

Bedroom 1	4.05 x 3.76	13' 3" x 12' 3"
Bedroom 2	4.05 x 3.52	13' 3" x 11' 6"
Bedroom 3	3.26 x 3.24	10' 7" x 10' 6"
Bedroom 4	3.55 x 2.26	11' 7" x 7' 4"
Bedroom 5	2.83 x 2.64	9' 3" x 8' 7"

The Lime | X520 (IF) 01 vt SJ9152 |

This floorplan has been produced for illustrative purposes only. Room sizes shown are between arrow points as indicated on plan. The dimensions have tolerances of + or -50mm and should not be used other than for general guidance. If specific dimensions are required, enquiries should be made to the sales consultant.

larder	ldr	oven	ovn
hot water cylinder	cyl	hob	h
cupboard	cup'd	dishwasher	dw
measuring points	< ≻	washing machine space	WS
		fridge freezer	ffzr

Please refer to the sales consultant for specific plot details as the illustrations shown are computer generated impressions of how the property may look so are indicative only. External details or finishes may vary on individual plots and homes may be built in either detached or attached styles depending on the development layout. Exact specifications, window styles and whether a property is left or right handed may differ from plot to plot.

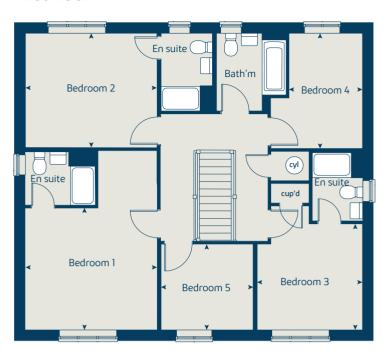
The floorplans shown are not to scale. Measurements are based on the original drawings. Slight variations may occur during construction.

Produced by the Vistry Group Design Studio.

When you have finished with this leaflet please recycle it.

SJ9152 DS05291 / 03.23

First floor



Ground floor











So much choice...

Part of the excitement of buying a new home is the thrill of being the first person to live in the property and having a brand new contemporary kitchen and modern bathroom. Our premium brand partners ensure that all of our fixtures and fittings comply with the latest Government building regulations and only branded appliances are installed in your new home.

Once you know what specification comes included, you'll have a choice from our specially selected tiles for your kitchen and bathrooms, as well as kitchen worktops and cupboard doors. You can then use the Bovis Homes Select brochure to add the finishing touches to your home to make it extra special for you!

From personalising your bathrooms with stunning ceramics, or adding smooth sliding wardrobes to your master bedroom, there are a wide range of additional options and upgrades available.

The availability of items is subject to the stage of build, and can vary by development and house type. Our sales consultants will be happy to provide guidance.











When you have finished with this leaflet please recycle it.

The specification shown in this leaflet is correct at the time of going to press. Bovis Homes is continually reviewing and updating the specification on all housetypes and therefore reserves the right to change specification details. Photographs depict a typical Bovis Homes interior and may include optional upgrades. External details, finishes and electrical layouts may vary on individual plots. The illustrations are computer generated impressions of how the property may look so are indicative only. For full details regarding current specification and finishes, for the plots you are interested in, please refer to our sales consultant.

Produced by the Vistry Group Design Studio.

150-J9152 DS05086 / 02.23

Customer use only	
Signed	Date

Hounsome Fields

Basingstoke



Specification

bovishomes.co.uk




Basingstoke



Use this guide to see what features are included in your new home. Your sales consultant will be happy to discuss the

Select range of extras available.	2 bedroom	The Ebony	The Hawthorn II	3 bedroom	The Hazel	The Spruce	The Beech	The Poplar	The Cypress	4 bedroom	The Juniper	The Chestnut	The Aspen	The Willow	5 bedroom	The Birch	The Lime
Kitchen																	
Choice of Standard fitted kitchen (doors and worktops)*		-	•		•	-	•	•	•		•	•	•	•			
Choice of Premium fitted kitchen (doors and worktops)*																•	•
Stainless steel sink and drainer (single bowl) with chrome mixer tap		-	•														
Stainless steel sink and drainer (single and a half bowl) with chrome mixer tap					•	•	•	•	•		•	•	•	•		•	•
Stainless steel sink and drainer (single bowl) with chrome mixer tap in utility						•			•							•	•
Indesit hob (60cm) with built-in single oven (high level or under) with stainless steel splashback and curved glass chimney hood		•	•		•	•	•	•	•								
Hotpoint hob (75cm) with built-in double oven (high level or under), with glass splashback and curved glass chimney hood											•	•	•	•			
Bosch (75cm) hob with built-in double oven at high level, with glass splashback and stainless steel pyramid chimney hood																•	•
White pendant lamp		•	•		•	•	•	•	•		•	•	•	•		•	•
LED under unit flexible strip lighting																•	•
Fridge / freezer space		•	•		•		•	•	•								
Integrated (Indesit) 50 / 50 fridge freezer											•	•	•	•		•	
Space for dishwasher with plumbing and electrics		•	•		•	•	•	•	•		•	•	•	•			
Integrated (Indesit) dishwasher																•	•
Space for washing machine with plumbing and electrics in utility						•			•				•			•	
Space for washing machine with plumbing and electrics in kitchen			•		•		•	•			•	•		•			
Bathrooms and en suite(s)								,									
ldeal Standard contemporary white sanitary ware suite (pedestal sink and floor standing toilet)		•	•		•	•	•	•	•		•	•	•	•		•	•
Ideal Standard close coupled WC to cloakroom							•	•	•		•			•		•	-
ldeal Standard low profile shower tray with glass enclosure					•		•	•	•		•	•	•	•		•	•
Handheld hair wash attachment							•				•			•		•	
Thermostatic shower and screen over bath (with standard full height tiling around bath)			•														
En suite to bedroom 1					•		•	•	•		•		•	•		•	
Choice of Standard Porcelanosa wall tiling (splashback, half-height over bath, and full-height to shower cubicle)*^		•	•		•	•	•	•	•		•	•	•	•			
Choice of standard Porcelanosa wall tiling (half-height to walls with fitted sanitary ware, half-height over bath, and full-height to shower cubicle)*																•	•
Chrome bezel LED bulkhead in bathroom / en suite / cloakroom (where applicable)		-	•		•	-	•	•	•		-	•	•	•		•	•
Radiator in bathroom / en suite (where applicable)		•	•		•	•	•	•	•								
Chrome towel warmer in bathroom and en suite(s)											•	•	•	•		•	•
		_	_												- 1		_







Doors and Windows

					1					1
•	•	•	•	•		•	•	•	•	
•	•	•	•	•		•	•	•	•	
•	•		•	•			•			
							•	•		
•										
•	•	•	•	•		•	•	•	•	

	General
	White painted walls and smooth white ceilings
	Combined usb / double sockets in kitchen and bedroom 1
	Multi-media point in sitting room
	TV point to family room (where applicable)
	Master telephone socket (plus to study where shown)
	Gas central heating with wall mounted combi-boiler, programme selector and room thermostat(s)
	Gas central heating with wall mounted boiler and separate hot water cylinder, programme selector and room thermostat(s)
	Thermostatic valves to all radiators (with the exception of rooms with separate thermostat control)
	Light to front porch and wiring to the rear of house (where applicable)
	Mains wired smoke detectors with battery back-up
	Power and lighting to garage (where applicable and when in curtilage with house)
	Enclosed fenced rear garden, and garden gate (where applicable)
•	Landscaped front gardens
	NHBC Buildmark cover
	First two years' customer service support from Bovis Homes

Front door with multi-point security locking system and security chain

White painted four-panel internal doors with chrome lever handles Paving outside French / bi-fold door and path to garage personnel door

Powder coated aluminium double glazed bi-fold doors

PVCu double glazing to windows Double glazed PVCu French doors

(where applicable)

•	•	•	•	•		•	•	•	•
					l				
•	•	•	•	•		•	•	•	•
•	•	•	•	•		•	•	•	•
•	•	•	•	•		•	•	•	•
•	•	•	•	•		•	•	•	•
•	•	•	•	•		•	•	•	•
•	•	•	•	•		•	•	•	•
•	•	•	•	•		•	•	•	•
•	•	•	-	-		-	-	•	-
•	•	•	•	•		•	•	•	•
•	•	•	•	•		-	•	•	-
•	•	•	•	•		•	•	•	•
•	•	•	-	-		-	-	•	-
•	•	•	•	•		•	•	•	

[■] Fitted as standard - included in the property

^{*} Subject to stage of construction